MINUTES LINCOLN-LANCASTER COUNTY CONSOLIDATION TASK FORCE COUNTY-CITY BUILDING 555 SOUTH 10TH STREET, ROOM 303 FRIDAY, JUNE 14, 2013 8:30 A.M.

Committee Members Present: Ann Post, Chair; Russ Bayer; Mike DeKalb; Dale Gruntorad; James Jeffers; Larry Lewis; Jean Lovell; Larry Melichar; Darl Naumann; W. Don Nelson; Kerry Eagan (Ex-Officio); and Trish Owen (Ex-Officio)

Committee Members Absent: Dick Campbell; Jan Gauger; and Amanda McGill

Others Present: Laurie Holman, Legal Counsel for the Legislature's Urban Affairs Committee; Tom Casady, City Public Safety Director; Jim Peschong, Chief of Police, Lincoln Police Department (LPD); John Huff, Fire Chief, Lincoln Fire & Rescue (LFR); Terry Wagner, Lancaster County Sheriff; Jeff Bliemeister, Chief Deputy Sheriff; Doug Ahlberg, Emergency Management Director; Karen Amen, Facilitator; and Ann Taylor, Lancaster County Clerk's Office

The Chair called the meeting to order at 8:34 a.m.

NOTE: The following documents were sent to the Task Force members prior to the meeting (Exhibits A-C): 1) Lincoln/Lancaster County Consolidation Task Force, Key Outcomes from May 24, 2013 Meeting; 2) Lancaster County Sheriff, Actual Expenditures (5 Year Comparison) and Sheriff's Office Personnel Summary Form, Fiscal Year (FY) 2013-14 Budget; 3) Reports Related to Public Safety Revenues and Expenditures.

PREVIEW OF AGENDA AND PROCESS FOR THIS MEETING

Karen Amen, Facilitator, said Task Force members went through an activity at the last meeting to test a process for developing recommendations. She said the intent had been to start with Public Works and Utilities and the County Engineer but the Task Force decided to begin analysis of the public safety agencies instead. Amen said the Task Force identified the issues that were relevant to the public safety agencies, then brainstormed to come up with potential recommendations. She said she believes the Task Force is ready to start thinking about outcomes and would like to test the level of support for potential recommendations.

Nelson proposed that representatives of the two governments give "elevator speeches" on the pros and cons of consolidation.

DeKalb noted the group hasn't decided on a measurement to use when making decisions, i.e., politics, perception, cost savings or improved operations. Amen agreed that a measurement will need to be applied to criteria before formalizing recommendations.

1 APPROVAL OF MINUTES OF MAY 24, 2013 MEETING

MOTION: Nelson moved and Lewis seconded approval of the minutes. Bayer, DeKalb, Gruntorad, Jeffers, Lewis, Lovell, Melichar, Naumann, Nelson and Post voted aye. Campbell, Gauger and McGill were absent from voting. Motion carried 10-0.

2 REVIEW OF KEY OUTCOMES FROM MEETING OF MAY 24, 2013

See Exhibit A.

3 PREVIEW OF AGENDA AND PROCESS FOR THIS MEETING

Item was moved forward on the agenda.

4 INFORMATION GATHERING ON LINCOLN POLICE DEPARTMENT (LPD), LINCOLN FIRE DEPARTMENT (LFR) AND LANCASTER COUNTY SHERIFF'S OFFICE: A) FINANCIAL AND DASHBOARD INDICATORS B) CO-LOCATION AND FACILITY PLANS C) EXISTING INTERLOCAL AGREEMENTS

Copies of interlocal agreements relating directly to public safety were disseminated (Exhibit D): 1) Civil Defense Agency; 2) 911 Communications Center; and 3) Correctional Facilities. Gruntorad said he would also like to see the interlocal agreements for the Purchasing Department; Records; and Information Services (IS).

Doug Ahlberg, Emergency Management Director, noted there is also a mutual aid agreement between the Lincoln Fire & Rescue (LFR) and the rural fire districts within Lancaster County and the abutting counties. John Huff, Fire Chief, LFR, said 23 agencies participate in the mutual aid agreement, although it is not legally binding, and 18 rural fire districts contract with LFR for ambulance service.

Tom Casady, City Public Safety Director, said the Lincoln Police Department (LPD) and Lancaster County Sheriff also have a mutual aid jurisdiction agreement. Terry Wagner, Lancaster County Sheriff, and Jim Peschong, Chief of Police, LPD, said there are also agreements between the two agencies for facilities, property and the Drug and Fugitive Task Forces.

Amen said those agreements could also be made available to the Task Force.

Nelson asked the public safety representatives what they see as the driving forces for consolidation as it applies to public safety.

Casady said it is all politics. He said organizational arrangements follow the political trends of the time. Casady said there is a steady trend for county-wide consolidation of law enforcement in large metro areas, citing Clark County, Nevada; Marion County, Indiana; Dade County, Florida; and Multnomah County, Oregon. He said he believes consolidation of the rural fire districts makes more sense.

Nelson asked whether any of the jurisdictions that consolidated have saved money or delivered services more efficiently. Casady said Riley County, Kansas, which merged three municipal police departments and the County Sheriff's patrol operation in 1971, is probably closest to our situation but has been in place for so long that it is difficult to make a before and after comparison. He felt there could be a little further consolidation of law enforcement in Lancaster County. Casady said there would be some savings by eliminating a few management level employees but operational efficiencies are unlikely. He said the trade-off is the loss of local control and the risk of losing accountability. Wagner added any savings could be offset by pension plan costs. **NOTE:** LPD has a defined benefit retirement plan and LSO has a defined contribution retirement plan.

Casady said he would be concerned that services delivered to rural residents, villages and unincorporated areas would decline if the departments were consolidated because resources would be focused on the area of greatest need. He said efficiencies are already in place, noting the two departments are linked in terms of location, records, property and evidence, radio system and technology.

Lovell asked how the University of Nebraska-Lincoln (UNL) Police Department fits with the two departments. Casady said they share the radio system.

Gruntorad inquired about training. Wagner said the departments have the same State mandated training requirements but LPD and the Sheriff's Office have different academies. He said they also have joint training in many areas.

In response to a question from Bayer, Casady said the quality of the employees who serve on the UNL Police Force is basically the same and said the difference, if any, is the frequency in which they perform certain functions. He said the departments all recruit from the same pool of candidates and there is a lot of movement back and forth between the departments. Wagner added the standards and pay scales are basically the same.

Melichar asked if they have periodic discussions where they look at ways to run their departments more efficiently. Casady said LPD and LFR do just that. He said they establish goals and objectives, in collaboration with the Mayor and the public, and measure their progress. They also publish performance indicators. Casady noted LPD has eliminated a number of services over the past 20 years, such as investigating traffic accidents, funeral escorts, responding to keys locked in vehicles and barking dogs, foot

patrol, Drug-Abuse-Resistance-Education (DARE) Program, elementary school resource officers, and a number of crime prevention services. He added that LPD is currently at 1.22 police officers per thousand compared to 1.39 in 1999.

In response to a question from DeKalb, Wagner said his office must fulfill statutory requirements. He cited civil process as an example of where they have tried to make service delivery more efficient through technology. Wagner added that the fees they collect do not cover their costs.

DeKalb asked Wagner if his department also has the flexibility to reallocate resources and cut back on services that aren't statutorily required. Wagner said they basically perform statutory functions.

Gruntorad inquired about the Sheriff's contractual relationships with the rural communities and schools. Wagner said Lancaster County is unique in that only one city has its own police department. He said the City of Waverly has contracted with the Sheriff's Office since 1973 for dedicated law enforcement service. The Sheriff's Office currently has three deputies on contract to Waverly. The City of Hickman has contracted for one deputy. Some of the smaller villages have contracted for additional dedicated coverage during certain periods. Wagner said they also have deputies assigned to several schools in the County.

DeKalb noted the Task Force had discussed establishing an "umbrella" public safety organization at the last meeting and asked Ahlberg how the rural fire districts could be brought in. Ahlberg said the rural communities have different defined needs than the City of Lincoln and there is a perception out there that anybody from Lincoln is going to try to run the County like the City of Lincoln is run. He said, in his opinion, there is no better form of cooperation, networking and social application that what these agencies are doing right now, adding the frequency in which LPD, LFR and the County Sheriff look at better ways to perform functions does not occur anywhere else in Nebraska. Ahlberg asked whether it is felt there is something broken that needs fixed, and if not, he suggested to leave it alone.

Eagan asked Ahlberg to comment on the rural volunteer fire department system. Ahlberg said recruitment of volunteers has become extremely difficult and said there has been a concerted effort on the part of certain individuals within the mutual aid association to consolidate the rural fire departments and incorporate them into four volunteer fire departments. He noted the rural fire districts could only be changed by consensus of residents that live within that district.

Huff said the service delivery model that is used within the City is different than that used within the County and is driven by what customers are willing to pay for. He said it probably makes sense to consolidate but getting it done will be a challenge. Huff noted LFR has extended offers to the rural fire departments for them to attend LFR's training, but they never do.

Huff questioned whether the rural residents are really complaining about service and whether there are really any dollars to be saved.

DeKalb noted a couple of the rural fire districts located within Lincoln's city limits and asked why they can't be mutually housed with LFR. Huff said he talked to the Southeast Rural Fire District about co-locating because one of their stations is in an area where LFR would like to be but they were not interested.

Huff said he isn't sure a consolidated City/County fire department model is the answer but said there are things that could be merged such as training and procurement.

Ahlberg noted only two rural fire districts have Advanced Life Support (ALS) response, Southeast and Southwest, and said the only reason they do is that their membership is comprised of paramedics that work full-time for LFR.

Casady said he agrees with Huff that consolidation of fire and rescue services countywide, including the City of Lincoln, isn't the solution but believes the number of rural fire districts could be reduced.

5 GROUP DISCUSSION AND PRELIMINARY CONSIDERATION OF POTENTIAL RECOMMENDATIONS

The group discussed potential recommendations (see Exhibit E) and indicated their level of support at this time for developing recommendations for the following:

- Merge/Consolidate Only Lincoln Police Department (LPD) and County Sheriff
- Merge/Consolidate Only the City and Rural Fire and Emergency Medical Services (EMS) Systems
- Merge/Consolidate all Rural and County Public Safety Organizations, Especially Sheriff and Fire
- Establish a Lincoln/Lancaster County Public Safety Organization
- Formalize the Agreements/Make Them More Permanent
- Leave Status Quo and Do Nothing

NOTE: Task Force members indicated their level of support with red stickers and public officials in attendance indicated their level of support with green stickers.

Amen thanked the participants for candidly indicating their levels of support at this point in time and emphasized that this is not a vote for any particular action. Instead, it is a very early step in the group decision-making process. The wide array of opinions is not at all unusual for a group as they begin to deal with complex topics. The results of today's exercise will be an important springboard for further discussions that will lead to the formal recommendations.

Bayer exited the meeting at 10:26 a.m.

6 AGENDA FOR MEETING OF JUNE 28, 2013

There was consensus to continue discussion of potential recommendations for the Lincoln Police Department (LPD) and Lancaster County Sheriff's Office at the next meeting.

Gruntorad and Naumann exited the meeting at 10:30 a.m.

7 ADJOURNMENT

There being no further business, the meeting was adjourned at 10:36 a.m.

Submitted by Ann Taylor, Lancaster County Clerk's Office.

| | EXHIBIT | |
|----------|---------|--|
| tabbies" | A | |
| | | |

Lincoln/Lancaster County Consolidation Task Force Key Outcomes from May 24, 2013 Meeting

- Deciding Upon and Testing the Proposed Process:
 - <u>The process steps for each grouping:</u> Issues, Information, Generate options; Apply Criteria; Reality check; Decide on recommendations
 - <u>Agreed:</u> Go through each "grouping" of departments one at a time to completion of recommendation process.
 - To evaluate proposed process, begin with examining LPD & County Sheriff grouping

Issues Identification: What are the most important items for us to address related to potential consolidation of Lincoln Police Department and Lancaster County Sheriff?

- **Operational 15 items:** Operational efficiencies; FTE's compared to increase or decrease in crime rate; How has technology impacted FTE's for LPD and sSheriff.?; Technology coordination; How top-heavy are we at the head administrative level?; Maintain public safety and speed of service time; Coverage; Safety first; Different philosophies within existing departments; Clerical; Staffing; Service; Better services; Service and safety; Dashboard indicators; Cooperation with villages and county.
- Legal 7 items: Statutory structure unions, statutes, feasibility, FTE, etc; What state law requires for consolidation allowance; Political statutes (limited); Statutory authority; Interlocal agreements; Legally do-able; Legal constraints (elected and appointed officials);
- Financial 6 items: Revenue sources for LPD/sheriff 51% of ppty tax?; Cost; Financials (5 years); Compensation (retirement); Cost savings?; Cost & FTE history/trends.
- **Political 4 items:** Political will; Constituent acceptance of change; Four new fire stations combining police and fire in the county; Still meet needs of constituents.
- Accountability & Accessibility (to Officials and Services) 3 items: Accountability; Accessibility; Dashboard indicators.
- Champions (Public, Political & Private) 3 items: Burnout, succession planning & career advancement; Champion for Public Safety; Caveat the anti-champion.

▶ Further Information Needed:

- 1. For reality check, ask staff: What's working well? What would you do differently? What are the issues we need to pay attention to? What concerns do you have?
- 2. Find out more about plans for shared facilities
- 3. If shared mutual response system, what about pay structures and pensions?

Addressing the Issues: Brainstorming Organizational Structure:

- 1. Establish a City/County Public Safety organization?:
 - Begin with LPD, Sheriff, 911, Fire
 - Start with sharing facilities and technology: cost sharing!
 - Later, add HazMat? Pollution control? Animal control? UNL & airport police?
 - Promote cross training; Share staff, both volunteer and professional
 - Rewrite laws, as needed, and administrative structure (1 person heads all?)
- 2. Other structures to consider (as short term steps?)
 - Evaluate rural fire system; combine it with EMS system?
 - Combine just LPD and Sheriff?
 - Combine just LPD and 911?

EXHIBIT B tabbies'

LANCASTER COUNTY SHERIFF ACTUAL EXPENDITURES (5 YEAR COMPARISON)

| JEARCH | | ACTUAL | ACTUAL | ACTUAL | ACTUAL | ACTUAL |
|-------------------|--------------------------------|---------------------------|---------------------------|---------------------------|---------------------------|------------------------|
| OBJECT ACCOUNT | DESCRIPTION | EXPENDITURES 6/30/2008 | EXPENDITURES 6/30/2009 | EXPENDITURES 6/30/2010 | EXPENDITURES 6/30/2011 | EXPENDITURES |
| | Official's Salary | \$100,587 | \$103,808 | \$106,413 | \$107,630 | 6/30/2012 |
| | Deputy's Salary | \$95,558 | \$98,617 | \$101,093 | \$102,249 | \$108,800 |
| | Regular Salary | \$4,829,756 | \$5,070,949 | \$5,356,298 | \$5,506,585 | \$90,144 |
| | Overtime | \$176,139 | \$191,080 | \$220,480 | \$186,702 | \$5,520,578 |
| | FICA Contributions | \$385,277 | \$404,215 | \$427,161 | \$434,779 | \$160,770 \$431,495 |
| | Retirement Contributions | \$393,628 | \$408,480 | \$447,125 | \$447,302 | \$454,773 |
| 61530 | Group Health Insurance | \$828,699 | \$868,523 | \$957,866 | \$1,021,579 | \$1,085,449 |
| | Group Dental Insurance | \$45,689 | \$48,623 | \$53,186 | \$55,737 | \$57,187 |
| 61650 | Long-Term Disability | \$18,640 | \$19,019 | \$20,849 | \$21,207 | |
| 61660 | Post-Employment Health Program | \$60,426 | \$169,952 | \$64,684 | \$85,598 | \$21,452 |
| | Other Employee Benefits | \$23 | \$0 | \$0 | \$00,580 | \$61,358 \$68 |
| 61750 | Workers' Comp Insurance | \$89,000 | \$104,640 | \$109,475 | \$95,548 | \$11,400 |
| | Office Supplies | \$7,152 | \$7,617 | \$9,077 | \$7,018 | \$6,382 |
| | Duplicating Supplies | \$256 | \$7 | \$304 | \$588 | \$580 |
| | DP Supplies | \$3,988 | \$4,812 | \$4,136 | \$2,252 | \$1,567 |
| 63210 | Ammunition & Target Range | \$10,098 | \$35,209 | \$15,822 | \$14,397 | \$18,768 |
| 63215 | Education & Training Materials | \$1,929 | \$2,468 | \$2,439 | \$1,454 | \$870 |
| | Uniforms | \$22,358 | \$26,638 | \$23,727 | \$23,186 | \$21,516 |
| | Janitorial Supplies | \$811 | \$1,073 | \$810 | \$663 | \$714 |
| 63345 | Other Operating Supplies | \$25,886 | \$26,266 | \$26,154 | \$22,737 | \$20,764 |
| | Medical Supplies | \$1,013 | \$1,856 | \$1,089 | \$935 | \$993 |
| | Motor Fuels | \$197,934 | \$171,886 | \$172,230 | \$196,655 | |
| | Comput Softwr Maint/License | \$3,016 | \$898 | \$956 | \$1,090 | \$222,619 |
| 64220 | Laundry & Dry Cleaning | \$8,255 | \$7,967 | \$7,826 | \$6,969 | \$1,145 |
| | nformation Services | \$95,262 | \$85,645 | \$102,052 | \$114,813 | \$8,348 |
| | Other Misc Contracted Svs | \$151,623 | \$163,750 | \$155,621 | \$163,297 | \$140,721 |
| 64710 M | | \$6,671 | \$7,412 | \$3,440 | \$7,219 | \$182,367 |
| 64715 L | _odging | \$8,853 | \$10,241 | \$7,507 | \$6,419 | \$6,577 |
| 64720 F | | \$16,637 | \$15,813 | \$13,470 | \$17,549 | \$6,719 |
| 64730 F | Parking & Tolls | \$367 | \$437 | \$289 | \$296 | \$17,054 |
| | /ehicle Rental | \$966 | \$1,664 | \$1,278 | \$1,501 | \$501 |
| 64745 | Other Transport/Travel | \$324 | \$47 | \$1,274 | \$939 | \$1,235 |
| 64810 T | elephone - Local | \$32,531 | \$43,598 | \$28,398 | \$939 | \$321 |
| 64815 T | elephone - Long Distance | \$1,517 | \$1,437 | \$1,298 | | \$38,120 |
| 64825 C | Cellular Phone Service | \$3,549 | \$3,614 | \$13,751 | \$1,377 | \$978 |
| 64855 P | Postage | \$5,500 | \$6,090 | \$6,682 | \$8,723 \$5,882 | \$10,444 \$6,174 |

LANCASTER COUNTY SHERIFF ACTUAL EXPENDITURES (5 YEAR COMPARISON)

| | DESCRIPTION | ACTUAL EXPENDITURES 6/30/2008 | ACTUAL EXPENDITURES 6/30/2009 | ACTUAL EXPENDITURES 6/30/2010 | ACTUAL EXPENDITURES 6/30/2011 | ACTUAL EXPENDITURES 6/30/2012 |
|--|----------------------------|-------------------------------------|-------------------------------------|-------------------------------------|-------------------------------------|--|
| | Freight & Express Charges | \$433 | \$725 | \$233 | \$682 | \$268 |
| | Printing | \$7,934 | \$9,516 | \$8,925 | \$9,892 | \$5,698 |
| 64915 | Photocopying | \$1,701 | \$1,801 | \$1,566 | \$1,639 | \$1,053 |
| | Advertising | \$4,192 | \$2,454 | \$3,431 | \$3,098 | \$3,000 |
| | Film Processing | \$10 | \$0 | \$11 | \$0 | \$7 |
| And the Real Property lies a | Medical Services | \$5,334 | \$4,669 | \$4,541 | \$6,952 | \$4,48 |
| | Court Costs | \$15,810 | \$15,893 | \$16,570 | \$16,197 | \$16,110 |
| | Memberships & Dues | \$1,755 | \$1,265 | \$1,260 | \$1,362 | \$1,370 |
| | Books & Subscriptions | \$2,050 | \$2,321 | \$2,953 | \$2,132 | \$1,760 |
| | Enrollment Fees & Tuition | \$7,030 | \$11,865 | \$6,382 | \$6,061 | \$5,340 |
| | Anticipated Grants | \$0 | \$0 | \$14,135 | \$6,130 | \$9,989 |
| | Other Misc Fees & Services | \$12,523 | \$10,577 | \$12,277 | \$6,439 | \$7,52 |
| | Property Insurance | \$675 | \$0 | \$0 | \$0 | \$(|
| 65915 | Liability Insurance | \$11,000 | \$12,029 | \$11,112 | \$11,324 | \$95,550 |
| 65920 | Vehicle Insurance | \$24,801 | \$22,762 | \$23,209 | \$23,770 | \$24,337 |
| | Other Insurance | \$112 | \$778 | \$778 | \$828 | \$778 |
| 65955 | Employees' Bonds | \$0 | \$0 | \$0 | \$0 | \$28 |
| 66110 | Electricity | \$1,945 | \$2,613 | \$2,799 | \$3,017 | \$2,559 |
| | Natural Gas | \$1,884 | \$1,519 | \$1,911 | \$1,605 | \$1,142 |
| 66210 | Motor Vehicle R&M | \$97,260 | \$108,015 | \$102,261 | \$106,117 | \$89,437 |
| | Office Equipment R&M | \$320 | \$0 | \$138 | \$169 | \$423 |
| 66265 | Communication Equip R&M | \$64,167 | \$63,269 | \$49,570 | \$51,820 | \$52,385 |
| 66410 | Other Equipment R&M | \$390 | \$1,494 | \$2,066 | \$363 | and the second |
| 66520 | Building Rent | \$259,311 | \$264,121 | \$270,179 | \$265,903 | \$389 |
| 66545 | Other Rentals | \$650 | \$0 | \$0 | \$0 | \$269,466 |
| 67410 | Vehicles | \$263,467 | \$204,680 | \$231,666 | \$242,487 | \$0 |
| | Office Equipment | \$1,394 | \$2,551 | \$2,086 | \$1,208 | \$193,555 |
| 67445 | Communication Equipment | \$727 | \$2,459 | \$2,432 | | \$1,662 |
| | Other Misc Equipment | \$22,039 | \$23,423 | \$24,090 | \$700 \$38,861 | \$1,315 |
| | | - | | ψ= 1,000 | 400,001 | \$22,903 |
| The second se | TOTAL EXPENSES | \$8,438,834 | \$8,885,149 | \$9,260,840 | \$9,523,490 | \$9,531,560 |
| F | Percentage Increase | | 5.29% | 4.23% | 2.84% | 0.08% |

Note: R&M accounts are for repairs and maintenance and 67000 accounts are for new purchases of capital outlay.

LANCASTER COUNTY SHERIFF ACTUAL REVENUES (5 YEAR COMPARISON)

| | | ACTUAL | ACTUAL | ACTUAL | ACTUAL | ACTUAL |
|--------------|--------------------------------|-------------|-------------|-------------|-------------|-------------------------|
| OBJECT | | REVENUES | REVENUES | REVENUES | REVENUES | REVENUES |
| ACCOUNT | DESCRIPTION | 6/30/2008 | 6/30/2009 | 6/30/2010 | 6/30/2011 | 6/30/2012 |
| 54120 | Highway Streets | \$10,643 | \$9,267 | \$9,582 | \$8,464 | \$15,220 |
| 54165 | Justice Assistance | \$62,408 | \$35,093 | \$18,132 | \$81,358 | \$49,359 |
| 54220 | Domestic Violence Assistance | \$31,283 | \$30,331 | \$30,331 | \$23,431 | \$0 |
| 54399 | Miscellaneous Federal Receipts | \$214 | \$4,769 | \$4,977 | \$25,972 | \$5,688 |
| | Miscellaneous State Receipts | \$2,399 | \$23,657 | \$24,313 | \$6,993 | \$0 |
| 55235 | Distress Warrant Mileage | \$193 | \$465 | \$249 | \$266 | \$361 |
| | Sheriff's Fees | \$388,580 | \$402,105 | \$464,014 | \$437,090 | \$344,592 |
| 55321 | Sheriff's Inspection Fees | \$129,490 | \$137,730 | \$138,460 | \$136,845 | \$139,630 |
| | Contract Revenue/Reimbursemen | \$258,767 | \$301,919 | \$389,608 | \$407,282 | \$442,402 |
| 55860 | Security Services | \$417,336 | \$374,308 | \$457,128 | \$403,834 | \$426,789 |
| | Other Reimb & Refunds | \$11,574 | \$17,834 | \$5,619 | \$17,662 | \$2,926 |
| | Other Interest Income | \$272 | \$144 | \$95 | \$94 | \$8 |
| | Surplus Sales | \$8,617 | \$10,080 | \$5,999 | \$4,393 | \$6,356 |
| 58530 | Scrap Sales | \$182 | \$0 | \$0 | \$0 | \$0 |
| 58595 | Other Miscellaneous Revenues | \$116 | \$0 | \$0 | \$0 | \$0 |
| 58568 | Non-Governmental Grant | \$0 | \$0 | \$9,239 | \$6,130 | \$9,889 |
| 59310 | Federal Grant Transfers | \$0 | \$0 | \$1,295 | \$0 | \$32,803 |
| | TOTAL REVENUES | \$1,322,073 | \$1,347,700 | \$1,559,041 | \$1,559,813 | \$1,476,100 |
| Variance bet | Veen Revenues and | \$1,322,073 | \$1,347,700 | | \$1,559,041 | \$1,559,041 \$1,559,813 |
| Expenditure | S | \$7,116,760 | \$7,537,449 | \$7,701,799 | \$7,963,676 | \$8,055,46 |

Note: Variance is paid with property tax, motor vehicle tax, inheritance tax, etc.

-

| | LANCAST PERSONNEL 2013-14 | BU | SINESS UNIT #: | 6510 | | | | | |
|------------------------------------|---------------------------------|---------------------|----------------------|---------------|-------------------|--------------------|--|--|--|
| BUSINESS UNIT NAME Sheriffs Office | | | | | | | | | |
| | | | POSITIONS | - | SALARY A | | | | |
| CLASS | CLASS TITLE | FY12-13 BUDGETED | FY13-14 REQUESTED | PAY RANGE | FY12-13 BUDGET | FY13-14 REQUEST | | | |
| | County Sheriff | 1 | 1 | 111978 | 109361 | 111798 | | | |
| | Chief Deputy Sheriff | 1 | 1 | 102393 | 102,877 | 102,393 | | | |
| 5341 | Deputy Sheriff - Captain | 5 | 5 | 83500 - 96000 | 449,000 | 461,273 | | | |
| 5321 | Deputy Sheriff - Sergeant | 11 | 12 | 54693 - 74900 | 815,840 | 884,601 | | | |
| 5312 | Deptuty Sheriff | 58 | 57 | 43650 - 61815 | 3,393,581 | 3,403,185 | | | |
| 5361 | System Programmer | 1 | 1 | 58414 - 74823 | 70,063 | 74,325 | | | |
| 2331 | Administraive Aide I | 1 | 1 | 38210 - 48949 | 48,446 | 48,949 | | | |
| 2840 | Accounting Specialist | 2 | 2 | 34366 - 44017 | 87,223 | 89,284 | | | |
| 5701 | Court Officer | 3 | 3 | 33446 - 42837 | 126,496 | 128,511 | | | |
| 2713 | Clerk Typist III | 3 | 3 | 33446 - 42837 | 123,240 | 128,511 | | | |
| 5360 | Records System Specialist | 6 | 7 | 33446 - 42837 | 241,143 | 287,216 | | | |
| 5359 | RSS Supervisor | 1 | 1 | 39589 - 50707 | 43,704 | 44,266 | | | |
| 5300 | Security Guards | 17 | 5 7 | 34366 - 44017 | 241,143 | 251,552 | | | |

| BA1 | TOTALS | 30 | 101 | 101 | 102 | | 5,906,622 | 6,087,502 |
|------|------------------------------------|-----|-----|-----|-----|----------------|-----------|-----------|
| | TOTALO | 6.5 | | | | | | |
| 5312 | Vacation Payout Retirements (2) | | 0 | | | | 0 | 14,550 |
| 5312 | Contracted Uniform Allowance | | | | | \$67 Per Month | 6,633 | 6,633 |
| | Field Training Officer Pay (6 FTO) | | | | | \$900 Annually | 5,400 | 5,400 |
| E 1 | Security Guard - Supervisor | | 1 | | 1 | 38210 - 48948 | 42,472 | ,055 |

....

| | EXHIBIT | |
|----------|---------|--|
| tabbies* | A | |
| 12 _ | | |

INTER-DEPARTMENT COMMUNICATION

| TO: | Trish Owen | DATE: | June 7, 2013 |
|-------------|-------------------|-------------|--------------------------------------|
| DEPARTMENT: | Mayor's Office | FROM: | Steve Hubka |
| ATTENTION: | | DEPARTMENT: | Finance |
| COPIES TO: | Sherry Wolf Drbal | SUBJECT: | Public Safety Revenues & Expenses |

Per your request reports are attached showing the year-to-date actuals and 5 years of revenue and expenditures history for Police Department, Fire Department and the Fire Prevention Bureau in Building and Safety Department. A separate report is included for each fund utilized by these departments.

It's important to note General Fund expenditures for Police and Fire Department do not include fringe benefit costs which are accounted for in General Expense. We often estimate fringe benefit costs at 30% of salary cost. Using this assumption the additional cost for Police over the 5 year period ranges from \$6,703,590 in 2007-08 to \$7,453,270 in 2011-12. Fire fringe benefit estimates would range from \$4,981,292 in 2007-08 to \$5,845,248 in 2011-12.

JUN 1 0 2013

33410 BUDOFF

ALL39EXP

City of Lincoln, NE City of Lincoln Statement of Actual Expenditures By Fund & Organization As of June 30, 2013

| | AS UL | Julie 30, 2013 | | | | |
|---|------------|----------------|------------|------------|------------|------------|
| | 2012-13 | 2011-12 | 2010-11 | 2009-10 | 2008-09 | 2007-08 |
| | Y-T-D | Actual | Actual | Actual | Actual | Actual |
| 00010 General | | | | | | |
| 04 Police | | | | | | |
| 10 Personal Services | | | | | | |
| 5021 Regular Salaries | 15,262,109 | 19,329,421 | 19,090,756 | 18,553,197 | 18,007,727 | 17,201,573 |
| 5022 Unclassified Salaries | 213,910 | 81,715 | 68,374 | 59,786 | 50,232 | 5,255 |
| 5023 Overtime Pay @ 1.5 | 366,645 | 487,305 | 584,798 | 674,333 | 714,913 | 680,716 |
| 5024 Overtime Pay @ 1.0 | 9,328 | 1,400 | 1,384 | 2,175 | 1,917 | 1,410 |
| 5025 Holiday Worked @ 1.5 & 2.0 | 138,695 | 165,785 | 176,323 | 176,323 | 173,795 | 149,265 |
| 5026 Holiday Worked @ 1.0 | | , | 270,525 | 110,525 | 4,061 | 7,078 |
| 5027 Holiday Wrked Reg Day Off | 94,077 | 129,290 | 102,941 | 100,221 | 102,667 | 102,485 |
| 5028 Other Pay | 471,127 | 545,410 | 534,810 | 502,182 | 512,204 | |
| 5031 Vacation Pay | 1,178,346 | 1,567,727 | 1,522,490 | 1,438,869 | 891,304 | 506,097 |
| 5032 Vacation Bank Pay | 33,380 | 10,843 | 14,964 | | | 265,710 |
| 5033 Sick Leave Pay | 339,728 | 466,274 | 459,509 | 13,168 | 528,092 | 1,147,672 |
| 5034 Family Sick Leave Pay | 92,237 | 129,442 | | 432,291 | 419,393 | 410,085 |
| 5035 Holiday Pay | 571,950 | 695,500 | 119,417 | 134,593 | 100,921 | 102,124 |
| 5036 Personal Conv Holiday | 303,357 | 384,398 | 695,001 | 528,459 | 443,745 | 423,903 |
| 5037 Funeral Leave | 39,832 | 40,406 | 387,298 | 369,109 | 354,910 | 340,988 |
| 5038 Jury Duty Leave | 55,052 | | 39,627 | 34,323 | 37,878 | 40,589 |
| 5039 Injury Leave | 68 943 | 344 | 105 005 | 97 | | 83 |
| 5040 Military Leave | 69,942 | 44,251 | 105,897 | 46,929 | 74,513 | 142,451 |
| 5041 Longevity Pay | 19,667 | 28,644 | 25,479 | 25,966 | 25,276 | 19,858 |
| 5042 Sick Leave Payout | 301,104 | 333,354 | 311,067 | 303,447 | 309,746 | 314,391 |
| 5043 Police Retro Pay | 3,011 | 1,927 | 379 | 2,259 | | |
| 5090 Worker's Compensation | 42,583 | 48,508 | | 41,819 | | |
| 5091 PEHP | 741,222 | 868,779 | 728,284 | 671,120 | 638,417 | 581,219 |
| JUJI PERF | 524,229 | 352,288 | 175,475 | 302,672 | 296,014 | 483,567 |
| 10 Personal Services | 20,816,479 | 25,713,011 | 25,144,273 | 24,413,338 | 23,687,725 | 22,926,519 |
| 11 Materials & Supplies | | | | | | |
| 5221 Office Supplies | 47,260 | 58,419 | 62,220 | 74,537 | 75 765 | 66.744 |
| 5223 Audio Visual Supplies | 14,518 | 18,954 | 27,230 | | 75,765 | 66,344 |
| 5224 Badges & Tags | 6,708 | 3,253 | 5,955 | 13,930 | 17,376 | 19,310 |
| 5250 Educ & Training Mat'l | 4,148 | 1,625 | 2 C | 1,552 | 1,918 | 767 |
| 5251 Fuel & Oil | 1,110 | 1,025 | 4,551 | 3,964 | 5,726 | 487 |
| 5255 Groceries & Meats | 140 | 10 | 39 | 13 | 105 | |
| 5256 Lab & Clinic Supplies | 17,937 | 17 530 | 42 | | 125 | 114 |
| 5258 Media/Publications | 5,848 | 17,522 | 15,984 | 24,394 | 18,999 | 19,881 |
| 5259 Other Oper Supplies | • | 7,302 | 5,965 | 11,651 | 11,118 | 4,025 |
| 5260 Photo Supplies | 11,218 | 14,299 | 27,604 | 11,691 | 7,228 | 22,289 |
| 5261 Postage | 9,970 | 1,439 | 1,014 | 3,393 | 17,019 | 26,228 |
| 5262 Photocopy Supplies | 10,918 | 17,173 | 18,598 | 24,077 | 25,994 | 29,587 |
| 5263 Wearing Apparel | | | 257 | | | |
| 5264 Computer/Word Proc Suppl | 96,993 | 180,781 | 228,690 | 96,343 | 145,002 | 100,231 |
| 5264 Computer/Word Proc Suppi 5265 Mat'l & Supp - Bldg & Grnds | 10,803 | 16,577 | 6,178 | | | |
| | | | 3 | | | |
| 5323 Bldg Maint Supplies 5324 Custodial Supplies | 363 | 1,190 | 1,208 | 1,343 | 2,097 | 1,531 |
| JJ21 CUSCOULAL SUDDILES | 4,027 | 5,612 | 4,434 | 3,778 | 3,182 | 4,777 |

| 83410 BUDOFF ALL39EXP | City Statement of By Fund | f Lincoln, NE of Lincoln Actual Expendit & Organization June 30, 2013 | ures | | | 2 06/06/13 11:08:07 |
|---|---------------------------------|---|-------------------|-------------------|-------------------|---------------------------|
| | 2012-13 Y-T-D | 2011-12 Actual | 2010-11 Actual | 2009-10 Actual | 2008-09 Actual | 2007-08 Actual |
| 00010 General | | | | | | |
| 04 Police | | | | | | |
| 11 Materials & Supplies | | | | | | |
| 5328 Misc Small Hardware | 447 | 70 | 239 | 1,627 | 1,784 | 2,110 |
| 5330 Other Equip Repair Supplies | 3,367 | 3,822 | 5,899 | 3,364 | 6,220 | 3,812 |
| 5420 Minor Equipment | 18,748 | 19,207 | 24,495 | 60,003 | 42,835 | 20,347 |
| 5421 Safety Equipment | 6,081 | 14,579 | 19,565 | 5,554 | 4,371 | 6,731 |
| 5422 Small Tools | | | 171 | 537 | 84 | 855 |
| 11 Materials & Supplies | 269,494 | 381,834 | 460,341 | 341,751 | 386,843 | 329,426 |
| 12 Other Consists to Change | | | | genter transfer | | |
| 12 Other Services & Charges 5621 Misc Contractual Services | | | | | | |
| 5624 Auditing Service | 51,254 | 46,408 | 56,421 | 63,137 | 70,514 | 78,228 |
| 5628 Consultant Services | F 000 | | 6,100 | 5,950 | 5,650 | 5,350 |
| 5630 Custodial Services | 5,090 | 4,850 | 6,226 | 5,298 | 6,695 | 3,842 |
| 5631 Data Processing Service | 38,561 14,147 | 47,205 | 43,118 | 38,777 | 38,246 | 5,163 |
| 5633 Software | 359 | 17,693 | 22,201 | 20,020 | 18,648 | 15,996 |
| 5634 CJIS - I.S. | 218,300 | 333,980 | 276 760 | 240 800 | | |
| 5644 Medical Services | 56,001 | 52,798 | 276,760 | 342,783 | 283,155 | 276,965 |
| 5653 Temporary Help Services | 58,001 | 52, 198 | 52,955 | 118,647 | 89,278 | 83,909 |
| 5660 Interpreters | 3,115 | 4,323 | 5,400 | 390 2,960 | 11,821 | 10,989 |
| 5675 Storage Charges | 41,981 | 55,943 | 55,973 | 52,234 | 2,121 | 950 |
| 5723 Meals & Parking | 34 | 95 | 143 | 12 | 52,232 47 | 52,232 |
| 5724 Mileage - City Vehicles | 2,009,530 | 2,591,342 | 2,488,962 | 2,028,454 | 2,125,254 | 12 1,964,097 |
| 5725 Mileage - Personal Vehicles | | 2/052/010 | 191 | 2,020,434 | 2,125,254 | 1,964,097 |
| 5727 Other Travel | | | 191 | 570 | 10 | 20 |
| 5728.01 Registration | 5,019 | 23,451 | 18,385 | 13,476 | 14,307 | 6,690 |
| 5728.02 Airfare | 427 | 2,681 | 2,838 | 1,963 | 3,218 | 1,289 |
| 5728.03 Hotel | 6,008 | 6,624 | 4,639 | 5,549 | 6,382 | 4,324 |
| 5728.04 Meals | 3,502 | 2,742 | 5,164 | 2,978 | 3,257 | 2,854 |
| 5728.05 Car Rental | | 273 | 45 | 552 | | |
| 5728.06 Other Transportation | 693 | 943 | 2,986 | 980 | 1,326 | 438 |
| 5728.07 Misc Travel Costs | 57- | 20 | | 12 | | |
| 5761 Microfilming 5762 Photocopying | 2,489 | 3,888 | 7,723 | 3,109 | 2,124 | 2,375 |
| 5763 Printing | 6,433 | 10,852 | 13,674 | 16,314 | 20,797 | 19,644 |
| 5765 Graphics/Design | 18,747 | 44,358 | 47,030 | 62,986 | 60,235 | 65,816 |
| 5781 Auto/Transit Phy Damage | 2,060 | 1,930 | 800 | 1,800 | | |
| 5783 General Liability | 1,470 | 2,153 | 1,513 | 2,261 | 2,410 | 5,475 |
| 5784 Misc Insurance | 54,827 | 43,532 | 46,848 | 46,561 | 42,989 | 30,213 |
| 5785 Auto/Transit Liability | 1,624 | 2 0.07 | 80 | | | |
| 5786 Property | 1,039 | 2,067 1,195 | 1,756 | 2,396 | 2,747 | 3,011 |
| 5787 Worker's Comp Excess Cov | 40,825 | 43,125 | 10 000 | 1,301 | 1,261 | 709 |
| 5794 Public Officials | 2,145 | 43,125 | 40,809 | 40,957 | 37,615 | 49,083 |
| 5795 Misc Insurance Floater | 47 | 2,082 | 2,603 | 2,603 | 3,254 | 3,222 |
| 5796 Police Liability | 287,525 | 278,978 | 279,819 | 281,819 | 66 356,775 | 66 358,757 |

33410

City of Lincoln, NE City of Lincoln Statement of Actual Expenditures By Fund & Organization As of June 30, 2013

| | 2012-13 Y-T-D | 2011-12 Actual | 2010-11 Actual | 2009-10 Actual | 2008-09 Actual | 2007-08 Actual |
|----------------------------------|------------------|-------------------|-------------------|-------------------|-------------------|-------------------|
| 00010 General | | | | | | |
| 04 Police | | | | | | |
| 12 Other Services & Charges | | | | | | |
| 5799 Long Term Disability | 3,969 | 1,135 | 3,393 | 3,393 | 3,393 | 2,263 |
| 5821 Electricity - Bldg & Grnds | 7,755 | 12,519 | 11,548 | 11,638 | 10,051 | 9,212 |
| 5824 Garbage Service | 875 | 1,215 | 2,702 | 1,560 | 1,480 | 1,120 |
| 5825 Natural Gas | 3,603 | 5,198 | 5,542 | 6,092 | 8,132 | 6,889 |
| 5829 Telephone | 136,323 | 155,113 | 138,029 | 130,184 | 126,325 | 119,221 |
| 5830 Water | 1,504 | 1,984 | 2,520 | 1,719 | 2,249. | 2,663 |
| 5833 Cable/Internet Service | 3,099 | 3,606 | 1,645 | 992 | 836 | 2,883 |
| 5852 Audio Visual Equip Maint | -, | 426 | 2,544 | 1,124 | 1,362 | |
| 5853 Car & Truck Repairs | | 200 | 2,544 | 1,124 | 312 | 1,337 |
| 5858 Elec System Repair & Maint | | 160 | | 60 | 312 | |
| 5859 Equip Maintenance Contracts | 78,815 | 81,659 | 80,218 | | 72 702 | 100.004 |
| 5861 Furniture & Fixture Repairs | 4,701 | 4,055 | | 77,119 | 72,782 | 199,084 |
| 5865 Minor Bldg & Grnds Impr | 1,984 | | 7,589 | 7,579 | 7,545 | 2,489 |
| 5866 Minor Equip Repairs | | 5,812 | 2,814 | 12,236 | 17,108 | 3,304 |
| 5867 Office Equip Repairs | 3,733 | 6,666 | 8,044 | 5,282 | 7,007 | 8,661 |
| 5869 Other Equip Maint & Repair | 2,731 | 3,373 | 2,795 | 3,636 | 2,324 | 2,601 |
| 5871 Plumbing Repairs | 1,153 | 1,457 | 1,397 | 1,132 | 845 | 232 |
| 5873 Radio Maint & Repair | 205 053 | 103 | | | | |
| 5874 Software Maintenance | 305,863 | 293,119 | 314,327 | 269,187 | 316,034 | 156,995 |
| 5922 Rent of Bldgs & Lots | 25,309 | | | 89 | | |
| 5924 Rent of Machinery & Equip | 156,668 | 199,854 | 196,513 | 196,495 | 185,280 | 705 |
| 5925 Rent of Office Equip | 1,563 | 558 | 4,622 | 4,133 | 4,930 | 4,009 360 |
| 5928 Rent of Co/City Bldg Space | 448,899 | 598,532 | 598,532 | 584,281 | 584,281 | 584,281 |
| 5929 Rent of Sfty Deposit Box | 200 | 150 | 150 | 150 | 150 | |
| 5930 Facilities Rental | 66,230 | 78,486 | 68,252 | 66,272 | | 150 |
| 5931 Parking Rent Bldg Comm | 68,290 | 91,054 | 91,054 | 91,054 | 66,272 | 330,074 |
| 5952 Advertising/Media Serv | 3,286 | 5,057 | 13,705 | | 91,054 | 91,054 |
| 5954 Care of Police Dogs | 8,319 | 11,419 | | 7,656 | 13,803 | 5,408 |
| 5960 Damage to Property | 4,473 | 2,655 | 12,321 | 11,809 | 7,611 | 8,914 |
| 5961 Education & Training | 33,113 | | 3,416 | 50 | 590 | 449 |
| 5963 Evidence | | 85,269 | 68,156 | 17,223 | 104,100 | 32,821 |
| 5964 Mtgs/Ceremony/Entertain Exp | 23,577 324 | 29,629 | 22,567 | 20,295 | 17,272 | 46,595 |
| 5965 Film Developing | | 718 | 127 | 680 | 1,361 | 2,371 |
| 5968 Laundry & Dry Cleaning | 33 | 138 | 175 | 1,102 | 3,779 | 5,274 |
| 5973 Memberships & Subscriptions | 4 054 | | | 57 | 71 | 204 |
| 5974 Police Summer Camp | 4,051 | 5,451 | 6,763 | 6,132 | 6,414 | 10,568 |
| 5977 Fees/Licenses/Titles | | | | | | 1,000 |
| 5984 Personnel Testing | 2,445 | 1,635 | 3,422 | 1,994 | 3,111 | 2,057 |
| 5987 Tuition Reimbursement | 9,958 | 15,150 | 20,413 | 19,560 | 15,453 | 29,923 |
| 5996 Credit Card/Bank Fees | 4,250 | 4,195 | 4,439 | 5,442 | 7,178 | 6,351 |
| | 4,111 | | | | | |
| 5999 Plaques/Awards/Empl Recog | 4,017 | 5,358 | 6,430 | 7,619 | 5,249 | 4,585 |
| 6003 Freight & Cartage | 19 | 148 | | 421 | 29 | 0.000 • 0.750 TO |
| 6021 Hall of Justice Security | 126,974 | 157,898 | 171,579 | 166,449 | 151,058 | 139,657 |
| 12 Other Services & Charges | 4,425,412 | 5,496,740 | 5,368,905 | 4,908,811 | 5,109,491 | 4,875,409 |

| 83410 BUDOFF ALL39EXP | City c City Statement of By Fund As of | 4 06/06/13 11:08:07 | | | | |
|--|--|---------------------------|-----------------------------------|-------------------|---------------------------------|---------------------------|
| | 2012-13 ¥-T-D | 2011-12 Actual | 2010-11 Actual | 2009-10 Actual | 2008-09 Actual | 2007-08 Actual |
| 13 Capital Outlay - Equipment 6062 Audio-Visual Equipment 6069 Data Processing Equipment | 12,850 | 80,874 | 95,259 39,609 | 17,514 17,842 | 15,420 | 12,468 16,399 |
| 6072 Furniture & Fixtures 6076 Miscellaneous Equipment 6078 Office Equipment 6085 Radio Equipment | 1,018 100,344 19,609 | 39,325 | 9,243 15,858 709 165,660 | 2,256 82,083 | 984 5,947 1,278 15,264 | 17,783 75,979 9,330 |
| 13 Capital Outlay - Equipment | 133,821 | 120,199 | 326,338 | 119,695 | 38,893 | 131,959 |
| 16 Transfer Out 9220 Cash Transfers Out | | 150,000 | 152,996 | 125,000 | 95,193 | 206,727 |
| 16 Transfer Out | | 150,000 | 152,996 | 125,000 | 95,193 | 206,727 |
| 04 Police | 25,645,206 | 31,861,784 | 31,452,853 | 29,908,595 | 29,318,145 | 28,470,040 |
| 00010 General | 25,645,206 | 31,861,784 | 31,452,853 | 29,908,595 | 29,318,145 | 28,470,040 |

| | By Fund | of Lincoln Actual Expendit & Organization June 30, 2013 | ures | | | 06/06/13 11:08:07 |
|--|------------------|--|-------------------|-------------------|-------------------|----------------------|
| | 2012-13 Y-T-D | 2011-12 Actual | 2010-11 Actual | 2009-10 Actual | 2008-09 Actual | 2007-08 Actual |
| 0030 Donations | | | | | | |
| 04 Police | | | | | | |
| 10 Personal Services | | | | | | |
| 5022 Unclassified Salaries | | 12,200 | | | | |
| 5086 FICA | | 818 | | | | |
| 5087 Medicare Tax | | 191 | | | | |
| 10 Personal Services | | 13,209 | | | | |
| ll Materials & Supplies | | | | | | |
| 5221 Office Supplies | | | | | | |
| 5223 Audio Visual Supplies | 1,843 | 41 | 29 | | | |
| 5224 Badges & Tags | 1,043 | | 1,021 | | 403 | 210 |
| 5250 Educ & Training Mat'l | | | 130 | | | |
| 5255 Groceries & Meats | | 150 | | | | 420 |
| 5259 Other Oper Supplies | | 212 | | 100 | 260 | |
| 5260 Photo Supplies | | 212 | | 183 | | |
| 5263 Wearing Apparel | | | | 1,344 75 | 650 | |
| 5264 Computer/Word Proc Suppl | 678 | 422 | | 15 | 658 | |
| 5420 Minor Equipment | 1,300 | 254 | 470 | 5,948 | 31,311 | 2 450 |
| 5421 Safety Equipment | 2,000 | 1,683 | 470 | 5,548 | 6,885 | 2,459 |
| 11 Materials & Supplies | 3,821 | 2,762 | 1,650 | 7,550 | 39,517 | 3,089 |
| 12 Other Services & Charges | | | | | | |
| 5621 Misc Contractual Services | 200 | 1,726 | | | | 1.000 |
| 5634 CJIS - I.S. | 200 | 1,720 | | 4,409 | | 1,200 |
| 5649 Shared Serv - Human Serv Adm | 4,100 | 7,700 | 6,500 | 3,500 | | |
| 5727 Other Travel | 1,200 | ,,,,,,,,,,,,,,,,,,,,,,,,,,,,,,,,,,,,,,, | 0,500 | 3,300 | | 816 |
| 5728.01 Registration | 275 | 350 | 180 | 75 | 49 | 010 |
| 5728.02 Airfare | 1,010 | | 100 | 15 | 230 | 645 |
| 5728.03 Hotel | 1,877 | 1,074 | 912 | 1,121 | 742 | 1,219 |
| 5728.04 Meals | 3,000 | 615 | 1,096 | 1,299 | 222 | 1,305 |
| 5728.05 Car Rental | 149 | | | -/ | | 350 |
| 5728.06 Other Transportation | 133 | 219 | 539 | 802 | 68 | 96 |
| 5728.07 Misc Travel Costs | | | | 102 | | |
| 5762 Photocopying | 709 | 926 | 435 | | | |
| 5763 Printing | 284 | 48 | 342 | 917 | | |
| 5853 Car & Truck Repairs 5859 Equip Maintenance Contracts | | 952 | 259 | | | 1,083 |
| 5855 Equip Maintenance Contracts 5861 Furniture & Fixture Repairs | | | 8,750 | | | |
| 5865 Minor Bldg & Grnds Impr | | 643 | | | | |
| 5866 Minor Equip Repairs | 980 | | | 100 | | |
| 5869 Other Equip Maint & Repair | | | | | | 738 |
| 5874 Software Maintenance | | | | | | 88 |
| 5922 Rent of Bldgs & Lots | | 1,999 | | 822.0 | | |
| 5924 Rent of Machinery & Equip | | 617 | 398 | 59 | | |

83410 BUDOFF ALL39EXP

City of Lincoln, NE City of Lincoln Statement of Actual Expenditures By Fund & Organization As of June 30, 2013

6 06/06/13 11:08:07

| | 2012-13 Y-T-D | 2011-12 Actual | 2010-11 Actual | 2009-10 Actual | 2008-09 Actual | 2007-08 Actual |
|---|------------------|-------------------|-------------------|-------------------|-------------------|-------------------|
| 00030 Donations | | | | | | |
| 04 Police | | | | | | |
| 12 Other Services & Charges 5952 Advertising/Media Serv | | | | | | |
| 5954 Care of Police Dogs | | | 110 | 98 | | |
| 5963 Evidence | | 3,315 | | | 840 175 | 2,070 |
| 5964 Mtgs/Ceremony/Entertain Exp | | | | | 1/2 | 100 |
| 5965 Film Developing 5973 Memberships & Subscriptions 5974 Police Summer Camp 5976 Program Incentives 5990 Misc Victim Expenses | | | | | | 247 |
| | | 160 | 100 | 170 | 218 | |
| | 400 | | 500 | | 2,931 300 | |
| | 69 | 273 | 358 | 37 | 316 | 64 |
| 12 Other Services & Charges | 13,186 | 20,617 | 20,479 | 12,689 | 6,091 | 10,021 |
| 13 Capital Outlay - Equipment | | | | | | |
| 6062 Audio-Visual Equipment | 4,585 | 1,528 | | 740 | | |
| 6064 Cars & Trucks | | 2,217 | | ,10 | 2,120 | 892 |
| 6069 Data Processing Equipment 6072 Furniture & Fixtures | | 7,167 | 8,848 | 4,609 | 5,199 | 10,334 |
| 6076 Miscellaneous Equipment | | | | F 400 | 8,745 | |
| 6089 Signals & Signs | | | 1,276 | 5,400 | 2,500 | |
| 6090 Animals | 8,500 | | 8,500 | 8,250 | 2,500 | 14,000 |
| 13 Capital Outlay - Equipment | 13,085 | 10,912 | 18,624 | 18,999 | 18,564 | 25,226 |
| | | | | | | |
| 04 Police | 30,092 | 47,500 | 40,753 | 39,238 | 64,172 | 38,336 |
| 00030 Donations | | | | | | |
| 00050 Donacions | 30,092 | 47,500 | 40,753 | 39,238 | 64,172 | 38,336 |
| | | | | | | |

.

| 83410 City of Lincoln, NE BUDOFF City of Lincoln ALL39EXP Statement of Actual Expenditures By Fund & Organization As of June 30, 2013 | | | | | | |
|---|------------------|-------------------|---|-------------------|----------------------|-------------------|
| | 2012-13 Y-T-D | 2011-12 Actual | 2010-11 Actual | 2009-10 Actual | 2008-09 Actual | 2007-08 Actual |
| 00155 911 Communication | | | | | | |
| 04 Police | | | | | | |
| 10 Personal Services | | | | | | |
| 5021 Regular Salaries | 1,340,875 | 1,633,363 | 1,574,260 | 1,510,261 | 1 770 750 | 1 360 500 |
| 5023 Overtime Pay @ 1.5 | 178,146 | 181,465 | 158,085 | 159,835 | 1,379,759 170,182 | 1,360,708 |
| 5024 Overtime Pay @ 1.0 | 15,202 | 13,433 | 15,245 | 16,650 | 15,539 | 167,246 17,118 |
| 5025 Holiday Worked @ 1.5 & 2.0 | 68,391 | 80,118 | 79,364 | 71,913 | 37,414 | 17,118 |
| 5026 Holiday Worked @ 1.0 | • | | ,,,,,,,,,,,,,,,,,,,,,,,,,,,,,,,,,,,,,,, | 12,525 | 33,287 | 68,884 |
| 5027 Holiday Wrked Reg Day Off | 3,496 | | | | 557267 | 00,084 |
| 5028 Other Pay | 32,170 | 43,403 | 41,848 | 37,371 | 36,346 | 36,464 |
| 5031 Vacation Pay | 81,857 | 122,247 | 122,226 | 114,182 | 97,702 | 111,606 |
| 5032 Vacation Bank Pay | | | 766 | | 373 | 111,000 |
| 5033 Sick Leave Pay | 67,371 | 67,532 | 63,637 | 71,666 | 77,398 | 64.389 |
| 5034 Family Sick Leave Pay | 16,734 | 12,717 | 15,585 | 11,743 | 9,865 | 12,007 |
| 5035 Holiday Pay | 59,199 | 72,845 | 71,926 | 68,467 | 63,395 | 62,937 |
| 5036 Personal Conv Holiday | 8,836 | 14,868 | 14,770 | 13,620 | 12,083 | 11,996 |
| 5037 Funeral Leave | 5,032 | 5,712 | 1,248 | 3,715 | 6,327 | 3,683 |
| 5039 Injury Leave | | | | 365 | 674 | |
| 5041 Longevity Pay | 26,290 | 16,132 | 15,649 | 14,559 | 13,269 | 13,924 |
| 5042 Sick Leave Payout | 181 | | 2 | | 1,690 | |
| 5081 Health Insurance 5082 Dental Insurance | 344,550 | 319,061 | 308,716 | 329,264 | 322,541 | 317,902 |
| 5083 Life Insurance | 18,611 | 19,235 | 18,004 | 17,252 | 15,070 | 15,717 |
| 5085 Pension | 4,068 | 4,974 | 3,696 | 3,532 | 3,413 | 3,655 |
| 5086 FICA | 178,568 | 230,645 | 223,248 | 194,367 | 171,774 | 168,084 |
| 5087 Medicare Tax | 123,298 | 134,938 | 128,794 | 123,679 | 120,910 | 115,543 |
| 5088 Unemployment Compensation | 28,836 | 31,558 | 30,121 | 28,925 | 28,277 | 27,022 |
| 5089 Employee Assistance Program | 855 | 7,632 | 1,121 | 6,127 | 5,644 | 2,592 |
| 5090 Worker's Compensation | 1,648 32,607 | 1,554 | 1,573 | 1,546 | 1,390 | 1,368 |
| 5091 PEHP | 21,850 | 22 074 | 21,080 | 17,521 | 16,242 | 14,624 |
| 5094 New Pension Plan | 21,850 | 23,074 1,911 | 2,772 | 24,072 | 56,920 | 24,815 |
| | 27,755 | 1,711 | | | | |
| 10 Personal Services | 2,686,424 | 3,038,417 | 2,913,736 | 2,840,632 | 2,697,484 | 2,622,284 |
| 11 Materials & Supplies | | | | | | |
| 5221 Office Supplies | 18,406 | 11,519 | 10 747 | 11 555 | | |
| 5250 Educ & Training Mat'l | 10,400 | 1,097 | 10,347 412 | 11,557 2,451 | 7,812 | 6,311 |
| 5258 Media/Publications | 840 | 1,007 | 412 | 2,451 | 186 148 | 816 |
| 5259 Other Oper Supplies | 1,441 | 1,638 | 3,057 | 75 | 2,547 | 2 (52 |
| 5261 Postage | 161 | 452 | 401 | 520 | 2,547 | 3,651 326 |
| 5263 Wearing Apparel | | 54 | 55 | 930 | 78 | 346 |
| 5267 Mat'l & Supp - Oper | 48 | 2. | | 230 | 78 | |
| 5323 Bldg Maint Supplies | | | | 899 | | |
| 5328 Misc Small Hardware | 3,919 | 3,441 | 390 | 1,094 | 846 | |
| 5330 Other Equip Repair Supplies | | 5,988 | 756 | 7,641 | 2,652 | |
| 5420 Minor Equipment | 329 | 1,993 | 2,312 | 1,849 | 543 | |
| and the descent of the second second | | | | | | ***** |
| ll Materials & Supplies | 25,144 | 26,182 | 17,743 | 27,403 | 15,501 | 11,104 |

| | 2012-13 Y-T-D | 2011-12 Actual | 2010-11 Actual | 2009-10 Actual | 2008-09 Actual | 2007-08 Actual |
|----------------------------------|------------------|-------------------|---------------------------------------|-------------------|-------------------|-------------------|
| | | | | | | |
| 2 Other Services & Charges | | | | | | |
| 5621 Misc Contractual Services | 9,240 | 6,584 | 5,338 | 2,065 | 3,793 | 6,2 |
| 5630 Custodial Services | 928 | 3,413 | 1,176 | 2,462 | | |
| 5631 Data Processing Service | 16,995 | 13,749 | 7,868 | 12,362 | 33,286 | 12,1 |
| 5633 Software | 13,038 | 5,641 | 218 | 5,064 | 2,290 | 1,9 |
| 5644 Medical Services | 4,795 | 1,735 | 4,240 | 1,558 | | 0.405040 |
| 5723 Meals & Parking | | 13 | 18 | | 816 | |
| 5724 Mileage - City Vehicles | 105 | 271 | 747 | 1,541 | 1,357 | 1.7 |
| 5725 Mileage - Personal Vehicles | 1,953 | 1,866 | 1,033 | 762 | 763 | 1,0 |
| 5727 Other Travel | | | 158 | 3,080 | 394 | -,- |
| 5728.01. Registration | 2,501 | 4,941 | 328 | 4,413 | 200 | |
| 5728.02 Airfare | 1,745 | 5,127 | 6,407 | 2,884 | 592 | 3 |
| 5728.03 Hotel | 1,835 | 9,140 | 9,595 | 8,546 | 3,849 | 1, |
| 728.04 Meals | 424 | 1,987 | 1,621 | 2,436 | 1,194 | -7 |
| 728.05 Car Rental | 245 | 438 | 698 | 500 | | |
| 728.06 Other Transportation | 163 | 574 | 896 | 180 | 397 | |
| 728.07 Misc Travel Costs | | 402 | 0,00 | 79 | 100 | |
| 762 Photocopying | 497 | 748 | 689 | 1,216 | 841 | |
| 763 Printing | 907 | 467 | 957 | 87 | | 1, |
| 765 Graphics/Design | 501 | 149 | 337 | 67 | 1,306 | |
| 781 Auto/Transit Phy Damage | 147 | 149 | | | | |
| 783 General Liability | 10,475 | 7 007 | 7 004 | | | - |
| 785 Auto/Transit Liability | 10,475 | 7,297 | 7,804 | 8,598 | 7,630 | 6, |
| 786 Property | | | | 100 B | | |
| 787 Worker's Comp Excess Cov | 285 | 351 | 380 | 414 | 431 | |
| 799 Long Term Disability | 1,796 | 29,601 | 1,184 | 1,069 | 957 | 1, |
| 829 Telephone | 2,599 | 742 | 2,222 | 2,222 | 2,222 | 1, |
| 833 Cable/Internet Service | 32,795 | 242,522 | 235,770 | 252,619 | 229,533 | 236, |
| 853 Car & Truck Repairs | 943 | | | | | |
| 859 Equip Maintenance Contracts | | 12 | | 843 | | |
| 862 Grounds Maintenance | 18,454 | 4,884 | 14,469 | 60,222 | 18,395 | 62, |
| 869 Other Equip Maint & Repair | 10,159 | | | | | |
| 874 Software Maintenance | 1,772 | 2,488 | 2,272 | 199 | 7,642 | 1, |
| 922 Rent of Bldgs & Lots | 134,473 | 112,188 | 85,984 | 92,085 | 91,034 | 79, |
| 928 Rent of Co/City Bldg Space | | 442 | 25 | | | |
| | 32,284 | 77,785 | 64,253 | 62,598 | 61,425 | 61, |
| 931 Parking Rent Bldg Comm | 996 | 2,130 | 1,980 | 2,160 | 2,160 | 2, |
| 952 Advertising/Media Serv | 1,278 | 913 | 1,134 | 909 | 2,877 | |
| 961 Education & Training | 24,274 | 14,112 | 13,886 | 9,057 | 4,545 | 6, |
| 964 Mtgs/Ceremony/Entertain Exp | | 1,148 | | 35 | | |
| 973 Memberships & Subscriptions | 1,789 | 2,421 | 4,946 | 4,440 | 4,739 | 1, |
| 977 Fees/Licenses/Titles/Permits | 1,055 | 2,089 | 1,424 | 320 | 540 | 1, |
| 984 Personnel Testing | 1,588 | 8,936 | 3,774 | 8,708 | 5,344 | 5, |
| 987 Tuition Reimbursement | 143 | | | 923 | 350 | 2, |
| 999 Plaques/Awards/Empl Recog | 1,488 | 1,325 | 3,462 | 2,094 | 1,193 | 1, |
| 003 Freight & Cartage | | | • • • • • • • • • • • • • • • • • • • | -, | -1-20 | ÷,' |
| 2 Other Services & Charges | 334,300 | 568,631 | 486,956 | 558,750 | 492,095 | 497, |

| 83410 BUDOFF ALL39EXP | City o City Statement of By Fund As of | 9 06/06/13 11:08:07 | | | | |
|--|--|-----------------------------|-------------------|-------------------|-------------------|--------------------|
| | 2012-13 Y-T-D | | 2010-11 Actual | 2009-10 Actual | 2008-09 Actual | 2007-08 Actual |
| 13 Capital Outlay - Equipment 6062 Audio-Visual Equipment 6064 Cars & Trucks | 29,828 | 14,211 | | 2,135 | | 404 |
| 6069 Data Processing Equipment 6072 Furniture & Fixtures 6076 Miscellaneous Equipment 6078 Office Equipment 6085 Radio Equipment | 451,066 15,375 230 7,748 | 33,754 8,402 947 | 7,655 2,973 | 14,100 | 5,086 5,043 | 3,028 804 24 |
| 13 Capital Outlay - Equipment | 504,247 | 57,314 | 10,628 | 16,235 | 10,129 | 4,260 |
| 15 Debt Service 6238 Lease Principal 6239 Lease Interest | | | | 70,000 1,995 | 70,000 3,680 | 65,000 5,033 |
| 15 Debt Service | | | | 71,995 | 73,680 | 70,033 |
| <pre>16 Transfer Out 9220 Cash Transfers Out 9250 Intrafund Transfers Out 16 Transfer Out</pre> | | 2,478 195,851 198,329 | | | | |
| 04 Police | 3,550,115 | 3,888,873 | 3,429,063 | 3,515,015 | 3,288,889 | 3,205,075 |
| 00155 911 Communication | 3,550,115 | 3,888,873 | 3,429,063 | 3,515,015 | 3,288,889 | 3,205,075 |

BUDOFF

ALL39EXP

City of Lincoln, NE City of Lincoln Statement of Actual Expenditures By Fund & Organization As of June 30, 2013

| | 2012-13 Y-T-D | 2011-12 Actual | 2010-11 Actual | 2009-10 Actual | 2008-09 Actual | 2007-08 Actual |
|----------------------------------|------------------|-------------------|-------------------|-------------------|-------------------|-------------------|
| 00185 Grants In Aid | | | | | | |
| 04 Police | | | | | | |
| 10 Personal Services | | | | | | |
| 5021 Regular Salaries | 213,842 | 321,162 | 171,140 | 123,212 | 241,717 | 100 040 |
| 5022 Unclassified Salaries | 11,457 | 604 | 8,397 | 11,658 | 9,472 | 196,848 12,425 |
| 5023 Overtime Pay @ 1.5 | 69,504 | 175,821 | 208,686 | 160,299 | 152,099 | 57,543 |
| 5024 Overtime Pay @ 1.0 | 79 | | | 2007233 | 132,000 | 37,543 |
| 5025 Holiday Worked @ 1.5 & 2.0 | 874 | 1,539 | | 523 | | 45 |
| 5027 Holiday Wrked Reg Day Off | 387 | 532 | 172 | 208 | 216 | 445 |
| 5028 Other Pay | 4,810 | 5,083 | 2,610 | 2,190 | 7,031 | |
| 5031 Vacation Pay | 22,359 | 16,401 | 15,010 | 11,369 | 20,103 | 6,978 13,297 |
| 5032 Vacation Bank Pay | | | ===,020 | 11,505 | 1,166 | 8,667 |
| 5033 Sick Leave Pay | 14,392 | 6,747 | 5,609 | 5,445 | 10,395 | 38,648 |
| 5034 Family Sick Leave Pay | 556 | 880 | 5,005 | 419 | 1,491 | |
| 5035 Holiday Pay | 12,254 | 13,322 | 6,720 | 4,923 | 10,835 | 3,366 12,342 |
| 5036 Personal Conv Holiday | 4,790 | 4,622 | 2,340 | 2,460 | 3,539 | 4,412 |
| 5037 Funeral Leave | 449 | | 344 | 651 | 807 | 4,412 |
| 5039 Injury Leave | | | | 0.01 | 2,534 | 407 |
| 5040 Military Leave | | 1,681 | | | 2,004 | |
| 5041 Longevity Pay | 6,516 | 3,913 | 3,490 | 2,664 | 6 101 | E CAD |
| 5043 Police Retro Pay | 457 | 708 | 5,450 | 104 | 6,101 | 5,649 |
| 5081 Health Insurance | 52,544 | 71,769 | 50,226 | | 70 001 | |
| 5082 Dental Insurance | 3,372 | 4,697 | 3,255 | 48,218 2,741 | 79,221 | 70,782 |
| 5083 Life Insurance | 711 | 760 | 507 | 475 | 3,939 | 3,708 |
| 5085 Pension | 14,233 | 15,419 | 13,169 | 475 | 734 | 698 |
| 5086 FICA | 8,360 | 8,604 | 7,669 | | 23,060 | 23,179 |
| 5087 Medicare Tax | 5,231 | 7,164 | 5,528 | 6,879 | 12,448 | 12,545 |
| 5091 PEHP | 1,650 | 1,800 | 100 | 4,390 1,880 | 7,443 3,533 | 5,648 3,782 |
| 10 Personal Services | 448,827 | 663,228 | 504,972 | 402,725 | 597,884 | 481,474 |
| 11 Materials & Supplies | | | | | | |
| 5223 Audio Visual Supplies | | | | | | |
| 5251 Fuel & Oil | 10,171 | | | | | |
| 5255 Groceries & Meats | | | 6,000 | | | |
| 5259 Other Oper Supplies | | 295 | | 16 | 112 | |
| 5263 Wearing Apparel | | 161 | 1,720 | 471 | 472 | 269 |
| 5264 Computer/Word Proc Suppl | 52,097 | 29,506 | 600 | 690 | 2,280 | 349 |
| 5330 Other Equip Repair Supplies | 925 | 3,609 | | | | |
| 5420 Minor Equipment | | | 3,519 | | | |
| 5421 Safety Equipment | 88,365 | 10,208 | 107,779 | 20,085 | 26,794 | 70,193 |
| Sarety Equipment | | 2,030 | 450 | | | 1,380 |
| 11 Materials & Supplies | 151,558 | 45,809 | 120,068 | 21,262 | 29,658 | 72,191 |
| 12 Other Services & Charges | | | | | | |
| 5621 Misc Contractual Services | 45,072 | 15 000 | | and course | | |
| 5628 Consultant Services | 45,072 | 45,086 4,200 | 44,152 | 61,861 | 48,830 | 38,775 |

83410 BUDOFF ALL39EXP

City of Lincoln, NE City of Lincoln Statement of Actual Expenditures By Fund & Organization As of June 30, 2013

| | 2012-13 Y-T-D | 2011-12 Actual | 2010-11 Actual | 2009-10 Actual | 2008-09 Actual | 2007-08 Actual |
|-----------------------------------|------------------|-------------------|-------------------|-------------------|---|---|
| 00185 Grants In Aid | | | | | | |
| 04 Police | | | | | | |
| 12 Other Services & Charges | | | | | | |
| 5634 CJIS - 1.S. | | | | | | |
| 5644 Medical Services | | | | 688 | | |
| 5649 Shared Serv - Human Serv Adm | 330,464 | 400 500 | 6,608 | 6,198 | 6,269 | 4,765 |
| 5722 Lease Car | 14,400 | 499,598 20,800 | 236,293 | 182,398 | 259,541 | 208,390 |
| 5725 Mileage - Personal Vehicles | 14,400 | 20,800 | 17,600 | 19,200 | 19,200 | 27,600 |
| 5727 Other Travel | 57 | | | | | |
| 5728.01 Registration | 4,935 | 2 020 | 15 500 | 110 | | |
| 5728.02 Airfare | 1,315 | 2,920 | 15,500 | 12,410 | 11,630 | 1,990 |
| 5728.03 Hotel | 2,371 | 4,273 | 7,457 | 3,653 | 4,001 | 2,438 |
| 5728.04 Meals | 866 | 7,941 | 13,054 | 6,744 | 5,923 | 3,528 |
| 5728.05 Car Rental | 866 | 2,306 | 3,561 | 1,366 | 2,299 | 411 |
| 5728.06 Other Transportation | 430 | 449 | 278 | 885 | 414 | |
| 5728.07 Misc Travel Costs | 430 | 536 | 1,097 | 583 | 947 | 92 |
| 5762 Photocopying | | 100 | | | | |
| 5763 Printing | 606 | 487 | 891 | 1,310 | 2,852 | 2,370 |
| 5821 Electricity - Bldg & Grnds | 2 200 | 134 | | 981 | 2,500 | |
| 5825 Natural Gas | 3,378 | 4,573 | 4,472 | 4,626 | 4,617 | 4,711 |
| 5829 Telephone | 843 | 1,190 | 1,251 | 1,274 | 1,364 | 1,242 |
| 5865 Minor Bldg & Grnds Impr | 53,137 | 96,571 | 22,724 | 1,365 | 807 | |
| 5866 Minor Equip Repairs | | | | 568 | | 1,026 |
| 5873 Radio Maint & Repair | 4,718 | 12 | 83 | 180 | | 739 |
| 5874 Software Maintenance | | 511 | 6,880 | 1,219 | | |
| 5922 Rent of Bldgs & Lots | 14,032 | 9,009 | 899 | 1,680 | | |
| 5952 Advertising/Media Serv | 35,958 | 69,216 | 69,216 | 68,880 | 61,600 | 67,200 |
| 5961 Education & Training | | | | | 330 | |
| 5963 Evidence | 11,069 | | | 6,433 | 16,359 | |
| 5964 Mtgs/Ceremony/Entertain Exp | 29,955 | 46,709 | 49,322 | 37,400 | 27,500 | 17,500 |
| 5965 Film Developing | | 578 | 401 | | | |
| 5973 Memberships & Subscriptions | | | | | 8 | |
| 5977 Fees/Licenses/Titles/Permits | | | 120 | 90 | 60 | 90 |
| 5980 Reimburse Indirect Charges | 450 | | | | | |
| 5990 Misc Victim Expenses | 5,685 | 8,123 | 620 | 31,025 | | |
| 5550 Mise Victim Expenses | | | | | | 546 |
| 12 Other Services & Charges | 559,809 | 825,222 | 502,479 | 453,127 | 477,051 | 383,413 |
| 13 Capital Outlay - Equipment | | | | | The second seco second second sec | (a) and (a) and (a) ■ (a) (a) (a) (a) ² (b) = (b)(a) ² (b)(a) ² (b)(a) ² (b) = (b)(a) ² (b)(a)(b)(|
| 6062 Audio-Visual Equipment | | | | | | |
| 6069 Data Processing Equipment | 467,639 | 80,777 | 19,943 | 13,421 | 8,102 | 407 |
| 6072 Furniture & Fixtures | 71,767 | 284,590 | 303,949 | 93,351 | 8,029 | 136,065 |
| 6076 Miscellaneous Equipment | | | | | | 13,429 |
| 6078 Office Equipment | 42,871 | 1,016 | 185,571 | 13,413 | 28,075 | 16,120 |
| 6085 Radio Equipment | 3,406 | | | | | |
| coos Addro Equipment | 207,489 | 2,341 | 261,804 | 246,581 | 849,826 | 315,447 |
| 13 Capital Outlay - Equipment | 793,172 | 368,724 | 771,267 | 366,766 | 894,032 | 481,468 |

| 83410 BUDOFF ALL39EXP | City o City Statement of By Fund As of | | 12 06/06/13 11:08:07 | | | |
|---|--|-------------------|----------------------------|-------------------|-------------------|-------------------|
| | 2012-13 Y-T-D | 2011-12 Actual | 2010-11 Actual | 2009-10 Actual | 2008-09 Actual | 2007-08 Actual |
| 00185 Grants In Aid 04 Police 13 Capital Outlay - Equipment | | | | | | |
| 04 Police | 1,953,366 | 1,902,983 | 1,898,786 | 1,243,880 | 1,998,625 | 1,418,546 |
| 00185 Grants In Aid | 1,953,366 | 1,902,983 | 1,898,786 | 1,243,880 | 1,998,625 | 1,418,546 |

City of Lincoln, NE City of Lincoln Statement of Actual Expenditures By Fund & Organization As of June 30, 2013

| | 2012-13 Y-T-D | 2011-12 Actual | 2010-11 Actual | 2009-10 Actual | 2008-09 Actual | 2007-08 Actual |
|----------------------------------|------------------|-------------------|-------------------|-------------------|-------------------|-------------------|
| 00655 Radio Maintenance | | | | | | |
| 04 Police | | | | | | |
| 10 Personal Services | | | | | | |
| 5021 Regular Salaries | 209,740 | 275,677 | 272,908 | 262 505 | | |
| 5023 Overtime Pay @ 1.5 | 10,411 | 16,198 | 14,382 | 262,705 | 244,677 | 237,118 |
| 5024 Overtime Pay @ 1.0 | 445 | 348 | 205 | 19,429 | 51,377 | 22,861 |
| 5028 Other Pay | 15,723 | 22,652 | 205 | 1,091 | 2,714 | 793 |
| 5031 Vacation Pay | 18,143 | 30,004 | 22,537 | 21,091 | 18,807 | 18,098 |
| 5033 Sick Leave Pay | 2,059 | 3,074 | 4,285 | 19,002 | 17,426 | 17,918 |
| 5034 Family Sick Leave Pay | 419 | 1,661 | 586 | 3,546 | 4,304 | 4,076 |
| 5035 Holiday Pay | 9,493 | 12,473 | | 1,207 | 2,262 | 1,860 |
| 5036 Personal Conv Holiday | 934 | 2,429 | 11,952 | 11,696 | 10,880 | 10,550 |
| 5037 Funeral Leave | 251 | 366 | 2,412 999 | 2,347 | 2,176 | 2,109 |
| 5039 Injury Leave | | 000 | 333 | 316 | 370 | 807 |
| 5041 Longevity Pay | 5,849 | 4,871 | | 3,833 | 1,079 | |
| 5042 Sick Leave Payout | 3,049 | | 4,469 | 4,296 | 3,851 | 3,592 |
| 5081 Health Insurance | 53,082 | 6,585 | 60 155 | | | |
| 5082 Dental Insurance | 2,924 | 58,128 | 60,155 | 65,968 | 63,494 | 61,604 |
| 5083 Life Insurance | 615 | 3,371 | 3,161 | 2,554 | 2,138 | 2,233 |
| 5085 Pension | 24,431 | 755 | 560 | 384 | 384 | 384 |
| 5086 FICA | | 41,894 | 39,626 | 39,268 | 37,192 | 36,930 |
| 5087 Medicare Tax | 17,606 | 21,575 | 20,760 | 20,448 | 21,631 | 18,669 |
| 5089 Employee Assistance Program | 4,117 | 5,046 | 4,855 | 4,782 | 5,059 | 4,366 |
| 5090 Worker's Compensation | 238 | 225 | 227 | 226 | 217 | 1,793 |
| 5091 PEHP | 4,861 | 4,268 | 2,873 | 2,307 | 1,963 | |
| 5094 New Pension Plan | 3,410 | 3,780 | 1,910 | 4,550 | 4,725 | 4,550 |
| | 3,916 | | | | | |
| 10 Personal Services | 388,416 | 515,380 | 490,386 | 491,046 | 496,726 | 450,311 |
| 11 Materials & Supplies | | | | | | |
| 5221 Office Supplies | 859 | 678 | 551 | 205 | 0.45 | |
| 5250 Educ & Training Mat'l | 000 | 410 | 402 | 705 | 845 | 797 |
| 5258 Media/Publications | 660 | 566 | 529 | 0.52 | | |
| 5259 Other Oper Supplies | 1,144 | 2,563 | | 962 | 469 | 429 |
| 5261 Postage | 28 | 2, 585 | 1,268 | 1,632 | 4,371 | 2,883 |
| 5264 Computer/Word Proc Suppl | 130 | | 44 | 49 | 51 | 50 |
| 5323 Bldg Maint Supplies | 330 | 3,433 | 910 | 605 | 649 | 112 |
| 5328 Misc Small Hardware | 504 | 418 | 205 | 279 | 669 | 903 |
| 5329 Oper Maint Supplies | | 1,635 | 2,304 | 1,828 | 6,556 | 2,263 |
| 5330 Other Equip Repair Supplies | 33,804 | 28,657 | 52,126 | 61,986 | 72,926 | 55,657 |
| 5420 Minor Equipment | 28,255 | 18,312 | 49,699 | 26,718 | 31,536 | 31,851 |
| 5421 Safety Equipment | 3,059 | 4,187 | 2,590 | 1,704 | 14,688 | 7,172 |
| 5422 Small Tools | 35 | 202 | 475 | 295 | 477 | 1,104 |
| 5456 Radio System Supplies | 1,283 | 1,193 | 1,161 | 1,592 | 4,464 | 4,181 |
| | 59,502 | 144,357 | 66,187 | 47,461 | 31,685 | 65,238 |
| 11 Materials & Supplies | 129,593 | 206,674 | 178,451 | 145,816 | 169,386 | 172,640 |

ALL39EXP

City of Lincoln, NE City of Lincoln Statement of Actual Expenditures By Fund & Organization

14 06/06/13 11:08:07

As of June 30, 2013

| | 2012-13 Y-T-D | 2011-12 Actual | 2010-11 Actual | 2009-10 Actual | 2008-09 Actual | 2007-08 Actual |
|----------------------------------|------------------|-------------------|-------------------|-------------------|-------------------|-------------------|
| 00655 Radio Maintenance | | | | | | |
| 04 Police | | | | | | |
| 12 Other Services & Charges | | | | | | |
| 5621 Misc Contractual Services | | | | | | |
| 5630 Custodial Services | | 1,054 | 9 | | | 25 |
| 5631 Data Processing Service | | | | 1,200 | 1,440 | 1,440 |
| 5633 Software | 10,858 | 7,525 | 8,014 | 7,926 | 10,331 | 7,190 |
| 5635 Delivery Service | 1,667 | 359 | 1,658 | 2,473 | 1,792 | 639 |
| 5724 Mileage - City Vehicles | 2,452 | 3,060 | 4,494 | 4,498 | 5,529 | 3,810 |
| | 25,385 | 34,920 | 16,687 | 17,070 | 23,250 | 23,897 |
| | 758 | 1,749 | 7,752 | 1,910 | 3,1.00 | 350 |
| | 447 | 869 | 50 | 1,451 | 1,258 | 783 |
| 5728.03 Hotel | 1,016 | 1,267 | 613 | 2,624 | 2,506 | 1,164 |
| 5728.04 Meals | 71 | 331 | 176 | 886 | 630 | 351 |
| 5728.05 Car Rental | | | | | 266 | |
| 5728.06 Other Transportation | 35 | 43 | | 17 | | |
| 5728.07 Misc Travel Costs | | | | 22 | | 68 |
| 5762 Photocopying | 245 | 327 | 339 | 419 | 380 | 365 |
| 5763 Printing | | 168 | 30 | 30 | 680 | 65 |
| 5783 General Liability | 2,380 | 1,815 | 1,773 | 2,019 | 1,886 | 1,163 |
| 5787 Worker's Comp Excess Cov | 268 | 212 | 161 | 141 | 116 | 134 |
| 5790 Health Medical Claims | 252 | | | | | |
| 5795 Misc Insurance Floater | 9,416 | 7,383 | 6,208 | 6,208 | 6,208 | 4,574 |
| 5799 Long Term Disability | | 72 | 216 | 216 | 216 | 144 |
| 5821 Electricity - Bldg & Grnds | 19,207 | 26,427 | 22,930 | 24,525 | 20,969 | 20,269 |
| 5825 Natural Gas | 545 | 734 | 796 | 810 | 818 | 555 |
| 5826 Propane Gas | | | 8 | 1,344 | 010 | |
| 5829 Telephone | 22,845 | 24,333 | 36,212 | 30,843 | 11,952 | 8,603 |
| 5831 Landfill Waste | | 18 | | | 11/004 | 0,005 |
| 5858 Elec System Repair & Maint | 4,119 | 8,508 | 6.788 | 5,800 | 4,083 | 6,416 |
| 5862 Grounds Maintenance | 1,906 | 2,769 | 4,895 | 2,562 | 2,178 | 3,693 |
| 5863 Heating System Repairs | 610 | 1,426 | 1,056 | 2,854 | 564 | 4,584 |
| 5865 Minor Bldg & Grnds Impr | | | 2/000 | 6,340 | 501 | 562 |
| 5866 Minor Equip Repairs | 400 | | | 0,540 | | 202 |
| 5869 Other Equip Maint & Repair | 2,391 | 6,835 | 6,246 | 5,614 | 9,377 | 2,721 |
| 5873 Radio Maint & Repair | 3,700 | 17,187 | 8,120 | 11,583 | 12,322 | 10,875 |
| 5874 Software Maintenance | 109,669 | 120,000 | 122,091 | 46,544 | 45,000 | 45,000 |
| 5879 Tower Maint & Repair | 8,286 | 12,251 | 14,345 | 16,813 | 3,663 | |
| 5922 Rent of Bldgs & Lots | 18,035 | 11,200 | 11,200 | 10,000 | 10,000 | 15,208 |
| 5952 Advertising/Media Serv | 50 | 1,358 | 32 | 10,000 | 42 | 10,000 |
| 5960 Damage to Property | 50 | 1,550 | 52 | 10 | 42 | 43 |
| 5961 Education & Training | | 1,033 | 576 | | | 835 |
| 5973 Memberships & Subscriptions | 460 | 1,033 | 190 | 105 | | |
| 5977 Fees/Licenses/Titles | 820 | 1,094 | 190 | 127 | 701 | 699 |
| 6003 Freight & Cartage | 2,465 | 5,363 | 7 747 | 1 0 | 260 | 840 |
| 6004 Bad Debt Expense | 2,703 | 2,303 | 3,743 | 4,243 | 4,305 | 2,875 4,113 |
| 12 Other Services & Charges | 250,758 | 301,698 | 287,408 | 219,122 | 185,822 | 184,053 |
| | | | | | 205,022 | 204,000 |

| 83410 BUDOFF ALL39EXP | City o City Statement of By Fund As of | 15 06/06/13 11:08:07 | | | | |
|--|--|----------------------------|-------------------|-------------------|------------------------|--------------------|
| | 2012-13 Y-T-D | 2011-12 Actual | 2010-11 Actual | 2009-10 Actual | 2008-09 Actual | 2007-08 Actual |
| 00655 Radio Maintenance 04 Folice 13 Capital Outlay - Equipment 6064 Cars & Trucks 6069 Data Processing Equipment 6072 Furniture & Fixtures 6076 Miscellaneous Equipment | 29,961 | 1,621 | 2,440 59,886 | 17,000 2,775 | 4,704 340 55,755 | 3,854 6,831 |
| 6085 Radio Equipment 6093 Replacement Equipment | 15,443 | 88,143 | 363,424 | 199,288 | 355,654 | 1,312,294 1,340 |
| 13 Capital Outlay - Equipment | 45,404 | 89,764 | 425,750 | 219,063 | 416,453 | 1,324,319 |
| 04 Police | 814,171 | 1,113,516 | 1,381,995 | 1,075,047 | 1,268,387 | 2,131,323 |
| 00655 Radio Maintenance | 814,171 | 1,113,516 | 1,381,995 | 1,075,047 | 1,268,387 | 2,131,323 |

City of Lincoln, NE City of Lincoln Statement of Actual Expenditures By Fund & Organization As of June 30, 2013

11:08:07

| | 2012-13 Y-T-D | 2011-12 Actual | 2010-11 Actual | 2009-10 Actual | 2008-09 Actual | 2007-08 Actual |
|----------------------------------|------------------|-------------------|-------------------|-------------------|-------------------|-------------------|
| 00660 Police Garage | | | | | | |
| 04 Police | | | | | | |
| 10 Personal Services | | | | | | |
| 5021 Regular Salaries | 478,735 | 606,513 | 531,280 | 526,233 | 402 200 | 155 155 |
| 5022 Unclassified Salaries | | | 001,200 | 17 | 483,398 | 465,465 |
| 5023 Overtime Pay @ 1.5 | 3,122 | 2,209 | 2,928 | 1,010 | 774 | 1 070 |
| 5024 Overtime Pay @ 1.0 | 230 | 71 | 2, 528 | 1,010 | 14 | 1,070 |
| 5025 Holiday Worked @ 1.5 & 2.0 | 10,896 | 12,784 | 12,840 | 11,307 | 14 | |
| 5027 Holiday Wrked Reg Day Off | 6,031 | 6,634 | 7,219 | 6,871 | | 13,101 |
| 5028 Other Pay | 0,001 | 0,034 | 136 | 0,0/1 | 5,902 | 5,117 |
| 5031 Vacation Pay | 31,749 | 39,254 | 41,706 | 70 676 | 24.000 | 20.072 |
| 5033 Sick Leave Pay | 14,213 | 10,726 | 19,043 | 39,676 | 34,965 | 30,269 |
| 5034 Family Sick Leave Pay | 4,330 | 2,514 | | 14,355 | 13,726 | 11,899 |
| 5035 Holiday Pay | 15,321 | 17,323 | 3,532 | 3,294 | 2,127 | 2,609 |
| 5036 Personal Conv Holiday | 2,026 | 4,003 | 16,836 | 16,348 | 14,653 | 14,357 |
| 5037 Funeral Leave | 826 | 1,568 | 4,923 | 4,694 | 4,248 | 4,058 |
| 5039 Injury Leave | 828 | 1,500 | 1,838 | 1,495 | 1,557 | 1,077 |
| 5041 Longevity Pay | 9,705 | 8,200 | 7 700 | 7 | 533 | |
| 5042 Sick Leave Payout | 3,329 | 500 | 7,702 | 7,103 | 5,932 | 5,381 |
| 5081 Health Insurance | 142,682 | | 126 622 | | | |
| 5082 Dental Insurance | 5,067 | 137,288 | 136,623 | 140,254 | 143,673 | 130,719 |
| 5083 Life Insurance | 1,348 | 5,498 | 5,228 | 4,689 | 4,262 | 4,208 |
| 5085 Pension | | 1,369 | 1,390 | 941 | 941 | 931 |
| 5086 FICA | 63,866 | 69,144 | 71,807 | 69,301 | 60,057 | 60,314 |
| 5087 Medicare Tax | 37,317 | 38,277 | 38,538 | 37,036 | 35,288 | 32,604 |
| 5089 Employee Assistance Program | 8,727 | 8,952 | 9,013 | 8,662 | 8,253 | 7,625 |
| 5090 Worker's Compensation | 596 | 562 | 569 | 565 | 542 | 520 |
| 5091 PEHP | 11,049 | 13,600 | 11,877 | 11,563 | 11,540 | 10,797 |
| JUJI IDM | 8,640 | 9,900 | 10,054 | 11,405 | 11,877 | 11,317 |
| 10 Personal Services | 859,805 | 996,889 | 935,167 | 916,819 | 859,557 | 813,438 |
| 11 Materials & Supplies | | | | | | |
| 5221 Office Supplies | 463 | 731 | 888 | 550 | 964 | 0.75 |
| 5226 Bicycle Parts & Supplies | 105 | 703 | 739 | 54 | | 835 |
| 5250 Education & Training Mat'l | 110 | 450 | 360 | 360 | 139 | 803 |
| 5251 Fuel & Oil | 788,706 | 1,140,149 | 891,189 | | 1 000 074 | 201 |
| 5258 Media/Publications | , | 1,110,115 | 091,109 | 829,318 | 1,090,874 | 912,580 |
| 5261 Postage | 159 | 64 | 242 | 205 | | 95 |
| 5263 Wearing Apparel | 1,827 | 781 | 242 | 396 | 246 | 259 |
| 5322 Auto/Truck Repair Supplies | 271,698 | | 1,087 | 174 | 624 | 1,703 |
| 5323 Bldg Maint Supplies | 2/1,898 | 198,324 | 185,921 | 210,581 | 177,654 | 173,092 |
| 5324 Custodial Supplies | 2,392 | 658 | 292 | 1,860 | 893 | 1,215 |
| 5330 Other Equip Repair Supplies | | 1,603 | 1,204 | 603 | 3,910 | 3,432 |
| 5334 Tires | 318 | 28 | 300 | 16 | 147 | 514 |
| 5420 Minor Equipment | 68,349 | 51,705 | 58,175 | 50,024 | 48,540 | 36,559 |
| 5421 Safety Equipment | 672 | 861 | 1,580 | 1,399 | 76 | 882 |
| 5422 Small Tools | 2 (10 | 471 | 355 | 347 | 200 | 291 |
| | 2,610 | 3,105 | 4,616 | 2,211 | 1,567 | 2,824 |

| 33410 BUDOFF ALL39EXP | City of Lincoln, NE City of Lincoln Statement of Actual Expenditures By Fund & Organization As of June 30, 2013 | | | | | | |
|---|---|-------------------|-------------------|-------------------|-------------------|-------------------|--|
| | 2012-13 Y-T-D | 2011-12 Actual | 2010-11 Actual | 2009-10 Actual | 2008-09 Actual | 2007-08 Actual | |
| 00660 Police Garage | | | | | | | |
| 04 Police | | | | | | | |
| 11 Materials & Supplies | | | | | | | |
| 11 Materials & Supplies | 1,137,426 | 1,399,633 | 1,146,948 | 1,097,893 | 1,325,834 | 1,135,285 | |
| 12 Other Services & Charges | | | | | | | |
| 5630 Custodial Services | 2,160 | 2,621 | 2,880 | 5,490 | 6,300 | C 200 | |
| 5631 Data Processing Service | 4,026 | 5,175 | 5,417 | 4,848 | 6,300 4,741 | 6,300 5,105 | |
| 5633 Software | 450 | 2,898 | 897 | 860 | 2,700 | 437 | |
| 5728.01 Registration | 100 | 179 | 112 | 397 | 429 | 753 | |
| 5728.02 Airfare | | 455 | 809/07J | 376 | | , 55 | |
| 5728.03 Hotel | | 382 | | 587 | | 299 | |
| 5728.04 Meals 5728.06 Other Transportation | | 113 | | 120 | | 90 | |
| 5728.06 Other Transportation 5728.07 Misc Travel Costs | | 37 | | 23 | | 110 | |
| 5762 Photocopying | | 16 | | | | | |
| 5763 Printing | 56 | 75 | 78 | 91. | 107 | 109 | |
| 5781 Auto/Transit Phy Damage | 687 141,489 | 482 | 587 | 582 | 111 | 475 | |
| 5783 General Liability | 10,604 | 163,717 7,745 | 149,745 | 149,435 | 154,571 | 266,192 | |
| 5785 Auto/Transit Liability | 134,484 | 143,972 | 9,213 | 8,971 | 8,474 | 5,186 | |
| 5786 Property | 2,030 | 1,259 | 152,434 2,586 | 139,225 | 158,130 | 137,356 | |
| 5787 Worker's Comp Excess Cov | 609 | 675 | 2,500 | 1,368 706 | 1,307 680 | 1,012 | |
| 5795 Misc Insurance Floater | | 075 | 66 | 108 | 680 | 912 | |
| 5799 Long Term Disability | 1,902 | 544 | 1,626 | 1,626 | 1,626 | 1,084 | |
| 5821 Electricity - Bldg & Grnds | 9,679 | 15,474 | 15,368 | 15,042 | 13,741 | 14,405 | |
| 5824 Garbage Service | 767 | 984 | 1,208 | 2,731 | 2,716 | 2,517 | |
| 5825 Natural Gas | 5,527 | 9,485 | 15,536 | 15,563 | 16,512 | 15,564 | |
| 5829 Telephone | 2,066 | 3,075 | 3,188 | 3,139 | 3,154 | 3,222 | |
| 5830 Water 5832 Hazardous Waste Disposal | 423 | 426 | 381 | 346 | 352 | 355 | |
| 5853 Car & Truck Repairs | 1,426 | 4,567 | 4,439 | 2,662 | 2,606 | 5,017 | |
| 5855 Car & filec Repairs 5854 Bicycle Repairs | 41,100 | 23,650 | 33,319 | 42,893 | 29,251 | 42,428 | |
| 5858 Elec System Repair & Maint | | 717 | 37 | 137 | 234 | 586 | |
| 5859 Equip Maintenance Contracts | 170 | | 237 | | | | |
| 5863 Heating System Repairs | 120 | 83 | | 2 214 | 1 064 | c | |
| 5865 Minor Bldg & Grnds Impr | 120 | 60 | 236 | 2,214 | 1,264 | 683 | |
| 5866 Minor Equip Repairs | 2,863 | 4,416 | 5,790 | 5,159 | 3,670 | 3,945 5,067 | |
| 5867 Office Equip Repairs | | | 5,.50 | 20 | 5,010 | 5,007 | |
| 5870 Other Bldg Maintenance | 1,061 | 22,670 | 898 | 678 | 518 | 340 | |
| 5871 Plumbing Repairs | 285 | 683 | 1,918 | 707 | 439 | 1,890 | |
| 5921 Lease of Equipment | 17,622 | 22,841 | 21,181 | 16,254 | 14,612 | 11,561 | |
| 5924 Rent of Machinery & Equip 5952 Advertising/Media Serv | | | | | 337 | 352 | |
| 5952 Advertising/Media Serv 5961 Education & Training | 522 | 67 | 63 | 52 | 37 | 122 | |
| 5973 Memberships & Subscriptions | | 75 | 50 | 595 | | | |
| 5977 Fees/Licenses/Titles | 625 | 2,025 | 2,057 | 2,059 | 2,314 | 2,694 | |
| | 1,251 | 1,660 | 1,530 | 1,410 | 1,390 | 425 | |

| 83410 BUDOFF ALL39EXP | City o City Statement of By Fund As of | 18 06/06/13 11:08:07 | | | | |
|--|--|----------------------------|-------------------|-------------------|-------------------|-------------------|
| | 2012-13 Y-T-D | 2011-12 Actual | 2010-11 Actual | 2009-10 Actual | 2008-09 Actual | 2007-08 Actual |
| 00660 Police Garage 04 Police 12 Other Services & Charges | | | | | ************* | |
| 6015 Reimb for Services | | | 750 | | | |
| 12 Other Services & Charges | 384,104 | 443,243 | 434,494 | 426,366 | 432,323 | 536,593 |
| 13 Capital Outlay - Equipment 6063 Bicycle Equipment | | | | | | |
| 6064 Cars & Trucks 6069 Data Processing Equipment | 713,996 | 1,160,722 485 | 838,323 5,996 | 1,008,649 | 7,750 587,900 | 602,937 5,433 |
| 6072 Furniture & Fixtures 6076 Miscellaneous Equipment 6078 Office Equipment | 130 135,844 379 | 1,089 108,349 | 2,641 58,650 | 145 30,489 | 82,476 | 664 63,210 |
| 6084 Power Tools 6085 Radio Equipment | 9,150 719 | 5,859 141,285 | 100,820 | 152,278 | 4,570 169,386 | 2,599 175,771 |
| 13 Capital Outlay - Equipment | 860,218 | | 1,006,430 | | | |
| 14 Capital Outlay - Improvements 6132 Buildings | | 43,125 | | | | |
| 14 Capital Outlay - Improvements | | 43,125 | | | | |
| 04 Police | 3,241,553 | 4,300,679 | 3,523,039 | 3,632,639 | 3,469,796 | 3,335,930 |
| 00660 Police Garage | 3,241,553 | 4,300,679 | 3,523,039 | 3,632,639 | 3,469,796 | 3,335,930 |

| 83410 BUDOFF ALL39DIV | City of Lincoln, NE City of Lincoln Statement of Actual Expenditures By Fund & Organization As of June 30, 2013 | | | | | | | |
|--|---|-------------------|-------------------|-------------------|-------------------|-------------------|--|--|
| | 2012-13 Y-T-D | 2011-12 Actual | 2010-11 Actual | 2009-10 Actual | 2008-09 Actual | 2007-08 Actual | | |
| 00030 Donations 08 Building & Safety 12 Other Services & Charges 5853 Car & Truck Repairs | 3,162 | | | | | | | |
| 12 Other Services & Charges | 3,162 | | | | | | | |
| 08 Building & Safety | 3,162 | | | | | | | |
| 00030 Donations | 3,162 | | | ************ | | | | |

| 83410 BUDOFF ALL39DIV | Cit Statement o By Fur | of Lincoln, NE ty of Lincoln of Actual Expendi nd & Organization of June 30, 2013 | | 2 05/07/13 12:02:52 | | |
|--|------------------------------|---|-------------------|---------------------------|-------------------|-------------------|
| | 2012-13 Y-T-D | 2011-12 Actual | 2010-11 Actual | 2009-10 Actual | 2008-09 Actual | 2007-08 Actual |
| 00185 Grants In Aid 08 Building & Safety 11 Materials & Supplies | | | | | Actual | |
| 5221 Office Supplies 5258 Media/Publications | | | | 1,869 | 1,080 | |
| 5259 Other Oper Supplies | | | | 5,900 | 18,829 | |
| 5260 Photo Supplies | | | | 3,361 1,110 | 3,545 2,141 | |
| 5420 Minor Equipment | | | 4,450 | 1,110 | 2,141 2,997 | |
| 11 Materials & Supplies | | | 4,450 | 12,240 | 28,592 | |
| 12 Other Services & Charges 5763 Printing | | | | 63 | 2,753 | |
| 12 Other Services & Charges | | | | 63 | 2,753 | |
| 13 Capital Outlay - Equipment 6076 Miscellaneous Equipment | | | | | 699 | |
| 13 Capital Outlay - Equipment | | | | | 699 | |
| 08 Building & Safety | | | 4,450 | 12,303 | 32,044 | |
| 00185 Grants In Aid | | | 4,450 | 12,303 | 32,044 | |

83410 BUDOFF

City of Lincoln, NE City of Lincoln Statement of Actual Expenditures By Fund & Organization As of June 30, 2013

3 06/07/13 12:02:52

| | 2012-13 У-Т-D | 2011-12 Actual | 2010-11 Actual | 2009-10 Actual | 2008-09 Actual | 2007-08 Actual |
|---|------------------|-------------------|-------------------|-------------------|-------------------|-------------------|
| 00220 Building & Safety | | | | | | |
| 08 Building & Safety | | | | | | |
| 10 Personal Services | | | | | | |
| 5021 Regular Salaries | 100-20-0 Automa | | | | | |
| 5023 Overtime Pay @ 1.5 | 431,444 | 502,040 | 489,437 | 513,041 | 488,409 | 449,335 |
| 5028 Other Pay | 23,189 | 31,712 | 24,803 | 27,394 | 28,063 | 27,400 |
| 5031 Vacation Pay | 14,617 | 19,880 | 19,618 | 18,862 | 18,688 | 17,172 |
| 5032 Vacation Bank Pay | 32,038 | 47,106 | 55,403 | 51,750 | 27,203 | 5,545 |
| 5032 Vacation Bank Pay 5033 Sick Leave Pay | | | | | 20,986 | 36,066 |
| | 8,069 | 11,266 | 21,786 | 7,260 | 12,068 | 10,169 |
| 5034 Family Sick Leave Pay | 944 | 705 | 3,217 | 2,006 | 4,401 | 1,324 |
| 5035 Holiday Pay | 19,653 | 23,418 | 23,666 | 23,068 | 22,534 | 20,689 |
| 5036 Personal Conv Holiday | 412 | 995 | 968 | 934 | 905 | 699 |
| 5037 Funeral Leave | | 473 | 826 | 815 | 1,046 | 1,421 |
| 5038 Jury Duty Leave | | | 235 | | 124 | 1,843 |
| 5040 Military Leave | | 4,306 | 4,181 | 4,154 | 6,432 | |
| 5041 Longevity Pay | 25,596 | 21,159 | 11,690 | 10,642 | 9,244 | 8,304 |
| 5043 Fire Retro Pay | | 12,744 | | 11,031 | | 0,001 |
| 5044 Out of Class Pay | 211 | 259 | 526 | 270 | 276 | 310 |
| 5081 Health Insurance | 94,867 | 83,947 | 85,630 | 87,728 | 92,133 | 83,822 |
| 5082 Dental Insurance | 6,056 | 6,292 | 6,460 | 5,725 | 5,510 | 5,435 |
| 5083 Life Insurance | 611 | 731 | 786 | 763 | 511 | 493 |
| 5084 Startran Passports | 011 | ,51 | 700 | 125 | | |
| 5085 Pension | | 2,773 | 2,584 | | 158 | 263 |
| 5086 FICA | 5 | 1,759 | 2,384 | 2,437 | 2,229 | 2,314 |
| 5087 Medicare Tax | 5,265 | 6,312 | | 1,245 | 1,293 | 1,184 |
| 5089 Employee Assistance Program | 318 | 307 | 6,456 | 6,311 | 6,130 | 4,861 |
| 5090 Worker's Compensation | 21,883 | | 331 | 309 | 296 | 284 |
| 5091 PEHP | 8,187 | 21,095 | 16,657 | 14,668 | 4,025 | 3,310 |
| Sold Link | 8,18/ | 9,049 | 9,814 | 9,846 | 10,029 | 25,631 |
| 10 Personal Services | 693,365 | 808,328 | 786,459 | 800,384 | 762,693 | 707,874 |
| 11 Materials & Supplies | | | | | | |
| 5221 Office Supplies | 998 | 1,762 | 1,341 | 1,292 | 1,304 | 1 300 |
| 5223 Audio Visual Supplies | 550 | 1,102 | 1,241 | 40 | 1,304 | 1,398 514 |
| 5224 Badges & Tags | 161 | 346 | | 30 | 140 | 5 L4 |
| 5250 Educ & Training Mat'l | 101 | 240 | | | 140 | |
| 5258 Media/Publications | 2,714 | 662 | 1,977 | 260 | | |
| 5259 Other Oper Supplies | 2,714 | 176 | | 369 | 128 | |
| 5260 Photo Supplies | 870 | | 984 | 1,715 | 760 | 987 |
| 5261 Postage | | 401 | | 450 | 300 | |
| 5263 Wearing Apparel | 1,082 | 1,463 | | 134 | 1,945 | 1,926 |
| 5322 Auto/Truck Repair Supplies | 1,343 | 262 | | 294 | 337 | 406 |
| 5420 Minor Equipment | 335 | 19 | 336 | 46 | 163 | 175 |
| 5421 Safety Equipment | 337 | 400 | 204 | 322 | 973 | 1,180 |
| ever parecy edurpment | | 281 | 279 | 50 | 54 | 97 |
| 11 Materials & Supplies | 7,857 | 5,772 | 5,121 | 4,712 | 6,117 | 6,683 |

83410

City of Lincoln, NE City of Lincoln Statement of Actual Expenditures By Fund & Organization As of June 30, 2013

4 06/07/13 12:02:52

| | 2012-13 Y-T-D | 2011-12 Actual | 2010-11 Actual | 2009-10 Actual | 2008-09 Actual | 2007-08 Actual |
|-----------------------------------|------------------|-------------------|-------------------|-------------------|-------------------|-------------------|
| 00220 Building & Safety | | | | | | |
| 08 Building & Safety | | | | | | |
| 12 Other Services & Charges | | | | | | |
| 5631 Data Processing Service | 13,342 | 10,357 | 8,544 | 4,202 | 3,649 | 8,284 |
| 5637 Engineering Services | | 1,591 | | 1,204 | 5,045 | 0,204 |
| 5644 Medical Services | 654 | 852 | 1,183 | 977 | 1,016 | 870 |
| 5724 Mileage - City Vehicles | 27,347 | 32,760 | 28,661 | 26,010 | 23,819 | 26,352 |
| 5728.01 Registration | 250 | | 1,050 | | 650 | 20,552 |
| 5728.02 Airfare | | 820 | | | 93 | 486 |
| 5728.03 Hotel | 544 | 529 | | 732 | 3,195 | 372 |
| 5728.04 Meals | 1,112 | 1,039 | | 166 | 1,781 | 598 |
| 5728.06 Other Transportation | | 163 | | | 698 | 108 |
| 5728.07 Misc Travel Costs | 200 | 12 | 30 | | 150 | 40 |
| 5762 Photocopying | 56 | 96 | 109 | 160 | 207 | 215 |
| 5763 Printing | 1,055 | 1,325 | 594 | 1,110 | 1,220 | 2,203 |
| 5765 Graphics/Design | 231 | | | | -, | -, |
| 5781 Auto/Transit Phy Damage | | | 399 | 396 | 928 | 790 |
| 5783 General Liability | 2,450 | 1,962 | 2,117 | 2,125 | 1,749 | 1,214 |
| 5785 Auto/Transit Liability | | | | | | 444 |
| 5787 Worker's Comp Excess Cov | 1,205 | 1,047 | 935 | 895 | 236 | 279 |
| 5795 Misc Insurance Floater | | | | | 1,650 | |
| 5799 Long Term Disability | 1,771 | 506 | 1,514 | 1,514 | 418 | 279 |
| 5829 Telephone | 4,276 | 3,900 | 3,955 | 3,657 | 4,886 | 5,025 |
| 5853 Car & Truck Repairs | | 1,904 | 8 | 1,749 | 79 | 690 |
| 5859 Equip Maintenance Contracts | | | | | | 105 |
| 5865 Minor Bldg & Grnds Impr | | | | | 15 | |
| 5869 Other Equip Maint & Repair | 514 | | 182 | 856 | | |
| 5873 Radio Maint & Repair | 2,925 | 2,969 | 2,881 | 2,881 | 2,634 | 3,179 |
| 5874 Software Maintenance | 21,055 | 729 | | 766 | | |
| 5922 Rent of Bldgs & Lots | 19,094 | 7,228 | 9,162 | 6,367 | 7,331 | 6,198 |
| 5928 Rent of Co/City Bldg Space | 11,243 | 14,306 | 16,010 | 13,905 | 13,905 | 13,905 |
| 5931 Parking Rent Bldg Comm | 3,652 | 3,740 | 3,927 | 5,025 | 5,505 | 5,505 |
| 5952 Advertising/Media Serv | | 15 | | | 13 | |
| 5961 Education & Training | 1,874 | | | | | |
| 5965 Film Developing | | | | | 192 | 214 |
| 5973 Memberships & Subscriptions | 1,573 | 1,219 | 1,952 | 1,711 | 1,842 | 1,613 |
| 5977 Fees/Licenses/Titles/Permits | | 110 | | 230 | 110 | 170 |
| 5980 Reimbursements | | | | | 374 | |
| 5987 Tuition Reimbursement | 1,262 | | | | | |
| 6003 Freight & Cartage | | | | | | 77 |
| 12 Other Services & Charges | 117,685 | 89,179 | 83,213 | 75,434 | 78,345 | 79,215 |
| 13 Capital Outlay - Equipment | | | | | | |
| 6064 Cars & Trucks | | | 427 | | | |
| 6069 Data Processing Equipment | 19,233 | 1,803 | 427 | | | |
| 6076 Miscellaneous Equipment | 12,633 | 1,003 | | | 56 | 1,286 |
| | | | | | 9,213 | |

| 83410 BUDOFF ALL39DIV | City c City Statement of By Fund As of | | 5 06/07/13 12:02:52 | | | |
|--|--|-------------------|---------------------------|-------------------|-------------------|-------------------|
| | 2012-13 Y-T-D | 2011-12 Actual | 2010-11 Actual | 2009-10 Actual | 2008-09 Actual | 2007-08 Actual |
| 00220 Building & Safety 08 Building & Safety 13 Capital Outlay - Equipment 6085 Radio Equipment | 317 | | 173 | | | 17 |
| 13 Capital Outlay - Equipment | 19,550 | 1,803 | 600 | | 9,269 | 1,303 |
| 16 Transfer Out 9220 Cash Transfers Out 16 Transfer Out | 11,057 11,057 | | | | | |
| 08 Building & Safety | 849,514 | 905,082 | 875,393 | 880,530 | 856,424 | 795,075 |
| 00220 Building & Safety | 849,514 | 905,082 | 875,393 | 880,530 | 856,424 | 795,075 |

| 83410 BUDOFF ALL39DIVRV | Cit Statement By Fur | of Lincoln, NE y of Lincoln of Actual Revenue d & Organization of June 30, 2013 | es | | | 1 06/07/13 14:48:59 |
|---|----------------------------|---|-------------------|-------------------|-------------------|---------------------------|
| | 2012-13 Y-T-D | 2011-12 Actual | 2010-11 Actual | 2009-10 Actual | 2008-09 Actual | 2007-08 Actual |
| 00030 Donations 08 Building & Safety 39 Interest Income | ~ ~~********** | | | | | |
| 3403 Idle Fund Earned Interest | 46- | 295- | 576- | 940- | 980- | 829- |
| 39 Interest Income | 46- | 295- | 576- | 940- | 980- | 829- |
| 46 Donations 4301 Donations | | | | 281 | | |
| 46 Donations | | | ****** | 281 | | |
| 08 Building & Safety | 46- | 295- | 576- | 659- | 980- | 829- |
| 00030 Donations | 46- | 295- | 576- | 659- | 980- | 829- |

| 83410 BUDOFF ALL39DIVRV | City of Lincoln, NE City of Lincoln Statement of Actual Revenues By Fund & Organization As of June 30, 2013 | | | | | | |
|--|---|-------------------|-------------------|-------------------|-------------------|-------------------|--|
| | 2012-13 Y-T-D | 2011-12 Actual | 2010-11 Actual | 2009-10 Actual | 2008-09 Actual | 2007-08 Actual | |
| 00185 Grants In Aid 08 Building & Safety 38 Intergovernmental Revenue 3304 State/Federal Aid -Operating | | | | 8,930- | 35,417- | | |
| 38 Intergovernmental Revenue | ************** | | | 8,930- | 35,417- | | |
| 08 Building & Safety | | | ************* | 8,930- | 35,417- | | |
| 00185 Grants In Aid | | | | 8,930- | 35,417- | | |

| 83410 BUDOFF ALL39DIVRV | | City Statement By Fund | f Lincoln, NE of Lincoln of Actual Revenue & Organization June 30, 2013 | 25 | | | 3 06/07/13 14:48:59 |
|-------------------------------|------------------------------|------------------------------|---|--------------------|-------------------|-------------------|---------------------------|
| | | 2012-13 Y-T-D | 2011-12 Actual | 2010-11 Actual | 2009-10 Actual | 2008-09 Actual | 2007-08 Actual |
| 00220 Buildir | | • ••••••••••••• | | | | | |
| 08 BL | uilding & Safety | | | | | | |
| 17 Transfe | | | | | | | |
| 9120 Misce | ellaneous Transfers | | 22,903- | | | | |
| 17 Transfe | er In | | 22,903- | | | | |
| 37 Permits | E Face | | | | | | |
| 3105.01 | Places Of Assembly | 10 100 | | | | | |
| 3105.02 | Hazardous Materials | 42,430- | 32,100- | 32,673- | 31,895- | 34,300- | 32,090- |
| 3105.03 | Hotels & Motels | 13,690- | 11,600- | 12,225- | 12,455- | 9,465- | 9,615- |
| 3105.04 | Rooming & Boarding | 7,535- | 5,845- | 5,400- | 5,020- | 5,600- | 5,425- |
| 3105.05 | Spray Operaton | 4,180- | 2,915- | 3,303- | 3,573- | 3,918- | 3,175- |
| 3105.06 | Explosives & Blasting Agents | 8,454- | 7,228- | 7,435- | 7,105- | 6,250- | 5,380- |
| 3105.08 | Fire Alarm Permits | 125- | 225- | 200- | 100- | 50- | 100- |
| 3105.09 | Duplicate Operational/Annual | 14,322- 130 | 25,599- | 22,155- | 23,451- | 27,085- | 22,268- |
| | Sprinkler Chemical | | 780- | 360- | 445 | 625- | |
| 3126 Stora | | 21,333- 2,400- | 29,564- | 29,495- | 30,527- | 43,642- | 47,413- |
| 3128 Tent | | | 30,245- | 1,550- | 19,470- | 10,510- | 10,116- |
| 3148 Firew | vorka | 7,300- 6,975- | 17,050- | 12,250- | 9,417- | 7,975- | 5,450- |
| 3201.08 | Fire Board Of Appeals | 6,975- | 9,825- | 8,400- | 10,683- | 9,325- | 7,950- |
| 3206.03 | Fire Sprinkler/Chem Exam | 110 | | 1 000 | | 50- | |
| 3206.04 | Fire Sprinkler/Chem Reg. | 440- | 480- | 1,000- | 360- | 760- | 1,245- |
| 3211.01 | Health Care Inspections | 4,825- | 7,210- | 5,165- | 5,720- | 5,515- | 6,285- |
| 3211.02 | Liquor Inspections | 14,905- | 13,980- | 13,640- | 13,590- | 12,230- | 12,300- |
| 3211.03 | Child Care Inspections | 4,945- | 3,925- | 4,300- | 4,850- | 4,175- | 4,950- |
| 3211.04 | Hospital Inspections | 9,675- 830- | 8,160- | 8,680- | 7,920- | 10,290- | 11,307- |
| 3211.05 | Fire Plan Reviews | | 900- | 750- | 750- | 800- | 750- |
| 3211.07 | Mobile Home Courts Insp. | 320,453- 2,150- | 290,183- 1,825- | 207,543- 1,800- | 224,753- | 310,837- | 218,174- |
| 3211.08 | After Hours Inspections | 2,130- | 228- | 28 | 1,975- | 2,050- 317- | 1,850- |
| 3211.09 | Salvage Yard Inspections | 780- | 450- | 455- | 500- | 500- | 410- |
| 3211.10 | Certificate of Compliance | 100 | 25- | 435- | 500- | 200- | 410- |
| 3225.01 | Official Determination | | 160- | | | | |
| 37 Permits | & Fees | 487,617- | 500,502- | 378,751- | 413,669- | 506,269- | 406,253- |
| 43 Reimbur | sement For Services | | | | | | |
| |). For Services | 1,364- | 750- | 750- | 800- | 900- | 800- |
| 43 Reimbur | sement For Services | 1,364- | 750- | 750- | 800- | 900- | 800- |
| 47 Miscell | aneous | | | | | | |
| | ids - Prior Year | 379- | 4,750- | | 510- | 538- | 300- |
| 47 Miscell | aneous | 379- | 4,750- | | 510- | 538- | 300- |
| | | | -, | | 210 | 550- | 500- |

48 Sale Of Assets

| 83410 BUDOFF ALL39DIVRV | City of Lincoln, NE City of Lincoln Statement of Actual Revenues By Fund & Organization As of June 30, 2013 | | | | | | | |
|-------------------------------|---|-------------------|-------------------|-------------------|-------------------|-------------------|--|--|
| | 2012-13 Y-T-D | 2011-12 Actual | 2010-11 Actual | 2009-10 Actual | 2008-09 Actual | 2007-08 Actual | | |
| 4202 Sale Of Equipment | | 5,349- | | | | | | |
| 48 Sale Of Assets | | 5,349- | | | | | | |
| 08 Building & Safety | 489,360- | 534,254- | 379,501- | 414,979- | 507,707- | 407,353- | | |
| 00220 Building & Safety | 489,360- | 534,254- | 379,501- | 414,979- | 507,707- | 407,353- | | |

83410 BUDOFF ALL39EXP

As of June 30, 2013

| | | A DESCRIPTION OF A DESC | | | | |
|----------------------------------|------------------|--|------------|------------|------------|----------|
| | 2012-13 Y-T-D | 2011-12 Actual | 2010-11 | 2009-10 | 2008-09 | 2007-08 |
| | | Accuar | Actual | Actual | Actual | Actual |
| 00010 General | | | | | | |
| 05 Fire & Rescue | | | | | | |
| 10 Personal Services | | | | | | |
| 5021 Regular Salaries | 11,327,614 | 13,346,774 | 12,788,805 | 10 310 050 | 11 040 054 | |
| 5022 Unclassified Salaries | 143,235 | 48,166 | 124,481 | 12,317,057 | 11,943,051 | 11,460,6 |
| 5023 Overtime Pay @ 1.5 | 376,740 | 427,530 | 431,928 | 120,599 | 112,059 | 43,0 |
| 5024 Overtime Pay @ 1.0 | 196 | 113 | 202 | 455,460 | 346,263 | 222,5 |
| 5026 Holiday Worked @ 1.0 | 442,006 | 567,987 | | 72 | 26 | |
| 5028 Other Pay | 691,221 | | 545,548 | 518,096 | 505,187 | 500,3 |
| 5031 Vacation Pay | | 945,619 | 938,338 | 836,222 | 801,976 | 825,0 |
| 5032 Vacation Bank Pay | 133,609 | 181,212 | 174,743 | 149,097 | 100,034 | 91,4 |
| 5033 Sick Leave Pay | 771,051 | 1,093,023 | 1,029,739 | 942,851 | 1,028,642 | 1,122,7 |
| 5034 Family Sick Leave Pay | 264,968 | 367,773 | 385,546 | 386,924 | 319,833 | 366,4 |
| 5035 Holiday Pay | 81,078 | 87,353 | 69,750 | 76,655 | 78,402 | 56,0 |
| 5036 Personal Conv Holiday | 58,343 | 616,441 | 594,523 | 570,823 | 553,092 | 535,9 |
| 5037 Funeral Leave | 7,495 | 70,040 | 64,373 | 63,906 | 60,537 | 59,9 |
| 5038 Jury Duty Leave | 33,882 | 22,090 | 15,685 | 15,990 | 17,411 | 17,8 |
| | 443 | 834 | 122 | 1,109 | 2,333 | • |
| 5039 Injury Leave | 59,447 | 77,331 | 83,971 | 138,708 | 126,548 | 185,6 |
| 5040 Military Leave | 33,873 | 30,282 | 23,482 | 22,735 | 18,239 | 24, |
| 5041 Longevity Pay | 485,952 | 512,014 | 261,088 | 253,252 | 257,302 | 259,1 |
| 5042 Sick Leave Payout | | 4,521 | | | | |
| 5043 Fire Retro Pay | | 328,207 | | 410,264 | | |
| 5044 Out of Class Pay | 88,660 | 91,051 | 76,020 | 53,947 | 60,676 | 56,3 |
| 5045 FLSA-Regular @ .5 | 369,963 | 425,263 | 412,568 | 374,761 | 363,125 | 379,3 |
| 5090 Worker's Compensation | 669,984 | 628,326 | 488,321 | 441,031 | 397,381 | 346, |
| 5091 PEHP | 415,456 | 240,535 | 176,593 | 63,788 | 138,076 | 395,9 |
| 10 Personal Services | 16,455,216 | 20,112,485 | 18,685,826 | 18,213,347 | 17,230,193 | 16,951,0 |
| 11 Materials & Supplies | | | | | | |
| 5221 Office Supplies | 15,950 | 18,416 | 34,149 | 16,497 | 21,194 | 10 |
| 5223 Audio Visual Supplies | | 239 | 40 | 10,497 | 21,194 | 18,4 |
| 5224 Badges & Tags | 3,676 | 8,222 | 5,034 | | 6 000 | - |
| 5225 Bedding | 5,219 | 6,447 | 9,517 | 1,971 | 6,990 | 5,4 |
| 5250 Educ & Training Mat'l | 9,755 | 2,943 | | 9,210 | 3,122 | 3,6 |
| 5251 Fuel & Oil | 7,641 | | 2,141 | 12,917 | 4,548 | 4, |
| 5252 Diesel Fuel | 105,540 | 40,598 | 27,543 | 30,896 | 34,780 | 30,0 |
| 5254 Fuel/Oil Serv Vehicles | - | 130,426 | 102,541 | 113,229 | 119,283 | 94,4 |
| 5256 Hazmat Supplies | 1,860 | 7,796 | 5,301 | 1,641 | 8,499 | 5,9 |
| 5257 Medical Supplies | 22,743 | 35,293 | 13,219 | 13,868 | 10,529 | 7,2 |
| 5258 Media/Publications | | 57 | | | | |
| 5259 Other Oper Supplies | 58 | 2,354 | 1,790 | 651 | 508 | 2,5 |
| 5261 Postage | 20,637 | 30,990 | 33,665 | 34,588 | 30,768 | 21,4 |
| 5263 Wearing Apparel | 2,318 | 4,710 | 4,656 | 7,828 | 7,180 | 6,0 |
| 5264 Computer (Nord Dress Gues) | 63,681 | 22,856 | 12,317 | 10,333 | 15,852 | 9,9 |
| 5264 Computer/Word Proc Suppl | 3,416 | 822 | 3,286 | | 1,490 | - , , |
| 5272 Program Supplies | 2,496 | 3,852 | 1,251 | 190 | 690 | 7 |
| 5320 Fleet Maint Repair Supplies | 518 | | | 5, | | |

City of Lincoln, NE City of Lincoln Statement of Actual Expenditures By Fund & Organization As of June 30, 2013

| | 2012-13 Y-T-D | 2011-12 Actual | 2010-11 Actual | 2009-10 Actual | 2008-09 Actual | 2007-08 Actual |
|--|------------------|-------------------|-------------------|-------------------|-------------------|---|
| 00010 General | | | | | | |
| 05 Fire & Rescue | | | | | | |
| 11 Materials & Supplies | | | | | | |
| 5322 Auto/Truck Repair Supplies | 110,375 | 07 501 | | 2 10 101000 | | |
| 5323 Bldg Maint Supplies | 5,082 | 93,521 | 94,122 | 94,295 | 79,480 | 64,088 |
| 5324 Custodial Supplies | | 3,408 | 2,137 | 2,584 | 2,740 | 2,049 |
| 5325 Ground Maint Supplies | 25,662 | 28,662 | 29,544 | 31,093 | 30,273 | 31,518 |
| 5328 Misc Small Hardware | 2,276 | 1,305 | 877 | 513 | 1,072 | 1,471 |
| 5329 Oper Maint Supplies | 345 | 514 | 705 | 727 | 529 | 559 |
| 5330 Other Equip Repair Supplies | 71 | 1,029 | 1,283 | 1,099 | 603 | 719 |
| 5332 Sand, Cement & Brick | 13,151 | 20,082 | 22,515 | 24,001 | 17,205 | 9,262 |
| 5333 Fleet Maint Supplies | | | 14 | | | |
| 5334 Tires | 9,087 | 9,594 | 7,526 | 1,784 | 1,943 | |
| 5420 Minor Equipment | 20,243 | 20,506 | 23,628 | 16,329 | 20,546 | 20,015 |
| 5420 Minor Equipment | 2,431 | 1,509 | 3,734 | 2,969 | 4,516 | 4,592 |
| 5422 Small Tools | 144,146 | 242,476 | 40,096 | 255,625 | 199,684 | 64,060 |
| 5422 Shall 10015 | 3,593 | 4,871 | 2,943 | 4,359 | 2,863 | 5,230 |
| 11 Materials & Supplies | 601,970 | 743,498 | 485,574 | 689,277 | 626,887 | 414,556 |
| 12 Other Services & Charges | | | | | | |
| 5621 Misc Contractual Services | 20,629 | 116,516 | 120,475 | 41,311 | 27,308 | 13,980 |
| 5628 Consultant Services | 2,827 | 10,561 | 10,555 | 4,546 | 27,308 | 183,895 |
| 5630 Custodial Services | 6,225 | 8,127 | 7,762 | 7,967 | 9,600 | 9,300 |
| 5631 Data Processing Service | 130,144 | 155,246 | 217,947 | 210,286 | 209,742 | |
| 5635 Delivery Service | 800 | 1,100 | 1,200 | 1,200 | 209,742 | 140,771 |
| 5644 Medical Services | 73,995 | 71,679 | 76,778 | 71,642 | | C1 075 |
| 5653 Temporary Help Services | | 121015 | 10,110 | 11,042 | 62,973 | 61,975 |
| 5675 Storage Charges | 715 | 1,120 | 1,044 | 998 | 992 | 3,220 |
| 5676 Emer Medical Srvc Coor | .25 | 64,858 | 88,707 | 81,864 | | 896 |
| 5723 Meals & Parking | | 01,050 | 00,107 | 60 | 82,482 | 81,440 |
| 5725 Mileage - Personal Vehicles | | 4,383 | 3,567 | | 4 500 | 4 |
| 5726 Moving Expenses | | 4,505 | 5,567 | 3,174 | 4,528 | 4,901 |
| 5727 Other Travel | 154 | 1,716 | 1 556 | 7 200 | 9,160 | 100 |
| 5728.01 Registration | 6,538 | | 1,556 | 7,296 | | 135 |
| 5728.02 Airfare | 3,367 | 11,341 | 8,206 | 8,400 | 6,093 | 135 |
| 5728.03 Hotel | | 14,260 | 5,041 | 5,815 | 769 | 814 |
| 5728.04 Meals | 6,959 | 12,992 | 7,268 | 8,619 | 3,197 | 1,106 |
| 5728.05 Car Rental | 2,020 | 3,965 | 2,503 | 3,527 | 1,889 | 1,301 |
| 5728.06 Other Transportation | | 563 | 99 | 669 | 245 | |
| 5728.07 Misc Travel Costs | 1,084 | 1,338 | 1,134 | 1,571 | 336 | 335 |
| 5762 Photocopying | | 62 | 10 | 70 | | |
| 5763 Printing | 2,687 | 2,116 | 2,410 | 2,269 | 3,230 | 3,431 |
| 5764 Scanning | 1,754 | 2,515 | 9,669 | 5,404 | 7,087 | 12,380 |
| 5765 Graphics/Design | 1,493 | 2,903 | 3,276 | 3,135 | 2,412 | 1,916 |
| 5765 Graphics/Design 5766 Video Services | | 400 | | | | 100 - 100 - 100 - 100 - 100 - 100 - 100 - 100 - 100 - 100 - 100 - 100 - 100 - 100 - 100 - 100 - 100 - 100 - 100 |
| 5701 Auto /Transit Db. 5 | | 645 | | | | |
| 5781 Auto/Transit Phy Damage 5783 General Liability | 17,951 | 18,234 | 18,789 | 20,046 | 18,465 | 27,192 |
| | 61,944 | 46,410 | 48,814 | | | |

| | 2012-13 Y-T-D | 2011-12 Actual | 2010-11 Actual | 2009-10 Actual | 2008-09 Actual | 2007-08 Actual |
|---|------------------|-------------------|-------------------|-------------------|-------------------|-------------------|
| 00010 General | | | | | | |
| 05 Fire & Rescue | | | | | | |
| 12 Other Services & Charges | | | | | | |
| 5785 Auto/Transit Liability | 8,171 | 10 101 | 10 100 | 2 2 2 2 | | |
| 5786 Property | 9,143 | 10,121 9,450 | 10,179 | 9,451 | 9,714 | 8,805 |
| 5787 Worker's Comp Excess Cov | 36,901 | 31,189 | 10,571 | 10,392 | 9,445 | 8,778 |
| 5793 Professional Liability | 76,055 | 79,288 | 27,416 | 26,916 | 23,413 | 29,280 |
| 5794 Public Officials | 1,579 | 1,533 | 99,110 | 99,110 | 123,887 | 122,662 |
| 5795 Misc Insurance Floater | 466 | 563 | 1,916 | 1,916 | 2,400 | 2,374 |
| 5799 Long Term Disability | 1,251 | 333 | 0.07 | 181 | 140 | 146 |
| 5821 Electricity - Bldg & Grnds | 47,333 | 67,991 | 997 | 1,129 | 925 | 692 |
| 5824 Garbage Service | 5,682 | 8,127 | 66,330 | 65,586 | 64,342 | 62,063 |
| 5825 Natural Gas | 26,065 | | 9,496 | 14,438 | 12,427 | 11,088 |
| 5826 Propane Gas | 20,005 | 43,924 | 56,133 | 57,410 | 63,037 | 62,519 |
| 5827 Sewer Use Fee | 5,389 | 41 | 537 | | 310 | |
| 5829 Telephone | 36,026 | 6,150 | 6,132 | 5,892 | 5,586 | 5,327 |
| 5830 Water | 5,048 | 55,749 | 54,608 | 56,932 | 49,732 | 44,764 |
| 5833 Cable/Internet Service | 5,048 | 5,668 | 5,561 | 5,531 | 5,380 | 5,215 |
| 5834 Data Transmission Services | 20.024 | 62 | | | 1,037 | 929 |
| 5851 Apparatus Repair & Maint | 30,834 | | | | | |
| 5853 Car & Truck Repairs | 108,040 | | | | | |
| 5854 Bicycle Repairs | 40,050 | 56,788 | 84,890 | 71,115 | 65,284 | 48,477 |
| 5858 Elec System Repair & Maint | | | | | 13 | |
| 5859 Equip Maintenance Contracts | 14,309 | 22,090 | 12,610 | 26,213 | 6,247 | 6,008 |
| 5860 Fleet Maintenance Repairs | 21,653 | 21,906 | | | | |
| 5861 Furniture & Fixture Repairs | 11,360 | | | | | |
| 5862 Grounds Maintenance | 6,124 | 4,051 | 4,630 | 3,912 | 3,655 | 3,977 |
| 5863 Heating System Repairs | 24,028 | 23,582 | 19,881 | 34,220 | 17,150 | 21,209 |
| 5866 Minor Equip Repairs | 8,249 | 31,687 | 11,505 | 12,529 | 18,059 | 11,542 |
| 5867 Office Equip Repairs | 3,309 | 2,459 | 2,653 | 2,610 | 4,325 | 3,357 |
| 5869 Other Equip Maint & Repair | | 285 | 681 | | 1,036 | |
| 5870 Other Bldg Maintenance | 4,881 | 8,913 | 20,054 | 10,479 | 11,775 | 1,785 |
| 5871 Plumbing Repairs | 22,852 | 39,042 | 73,941 | 20,719 | 54,509 | 90,682 |
| 5873 Radio Maint & Repair | 3,421 | 9,362 | 28,189 | 11,791 | 9,887 | 14,464 |
| 5874 Software Maintenance | 55,195 | 115,100 | 101,313 | 123,826 | 86,517 | 101,695 |
| 5922 Rent of Bldgs & Lots | 31,742 | 75,591 | 43,665 | 42,866 | 29,699 | 29,382 |
| 5924 Rent of Machinery & Equip | | | 300 | | | |
| 5925 Rent of Office Equip | | 982 | 22 | | 69 | 10 |
| 5952 Advertising/Media Serv | | | 37 | | | |
| 5960 Damage to Property | 2,037 | 512 | 1,043 | 1,130 | 1,345 | 4,365 |
| 5961 Education & Training | | 4,058 | | | | |
| 5964 Mtgs/Ceremony/Entertain Exp | 15,422 | 13,625 | 12,386 | 14,111 | 31,431 | 4,167 |
| 5965 Film Developing | | 3,104 | 2,830 | | 822 | 439 |
| 5968 Laundry & Dry Cleaning | | | | | 340 | 98 |
| 5968 Laundry & Dry Cleaning 5973 Memberships & Subscriptions | 3,886 | 10,170 | 3,565 | 4,986 | 980 | 1,008 |
| 5977 Fees/Licenses/Titles/Permits | 49,794 | 4,703 | 5,625 | 6,852 | 10,355 | 5,176 |
| 5984 Personnel Testing | 190 | 40 | 210 | | 80 | 464 |
| Jost rersonner rescing | | 12,715 | 1.2,443 | 28,054 | 11,720 | 6,875 |

| DOFF L39EXP | City Statement of By Fund | f Lincoln, NE of Lincoln Actual Expendit & Organization June 30, 2013 | ures | | | 4 06/06/13 11:30:09 |
|----------------------------------|---------------------------------|---|---|-------------------|-------------------|---------------------------|
| | 2012-13 Y-T-D | 2011-12 Actual | 2010-11 Actual | 2009-10 Actual | 2008-09 Actual | 2007-08 Actual |
| 010 General | | | | | | |
| 5 Fire & Rescue | | | | | | |
| 12 Other Services & Charges | | | | | | |
| 5987 Tuition Reimbursement | 31,568 | 15,901 | 21,433 | 28,943 | 14,848 | 8,594 |
| 5999 Plaques/Awards/Empl Recog | 244 | 50 | 150 | 50 | 50 | 0,394 |
| 6003 Freight & Cartage | 7,070 | | | | | 129 |
| 12 Other Services & Charges | 1,096,713 | 1,349,955 | 1,449,852 | 1,345,011 | 1,255,427 | 1,314,355 |
| 13 Capital Outlay - Equipment | | | | _, | -1233,741 | 1,914,322 |
| 6062 Audio-Visual Equipment | | | 162 102000-000-00 | | | |
| 6064 Cars & Trucks | 5 000 | - | 1,148 | | | |
| 6069 Data Processing Equipment | 5,000 | 5,000 | 118,009 | | 6,000 | |
| 6071 Fire Equipment | 1,399 | 7,444 | 17,580 | 4,000 | | |
| 6072 Furniture & Fixtures | 25,448 | 91,490 | 25,948 | 14,819 | 81,774 | 2,637 |
| 6076 Miscellaneous Equipment | 9,993 | 23,543 | 9,674 | 26,580 | 8,247 | 14,757 |
| 6078 Office Equipment | 22,658 624 | 9,787 | 79,699 | 47,416 | 38,327 | 16,207 |
| - 9 - 000 country at | 624 | 4,361 | 4,563 | 8,648 | 2,216 | 940 |
| 13 Capital Outlay - Equipment | 65,122 | 141,625 | 256,621 | 101,463 | 136,564 | 34,541 |
| 14 Capital Outlay - Improvements | | | | | | |
| 6132 Buildings | | 58,297 | 59,021 | 220,789 | | |
| | | | 35,021 | 220,789 | 10,000 | |
| 14 Capital Outlay - Improvements | | 58,297 | 59,021 | 220,789 | 10,000 | |
| 15 Debt Service | | | | | | |
| 6233 Bd Trustee Pmt-Serv Chg | 201 | | | | | |
| 6238 Lease Principal | 67,456 | 69,564 | 190,000 | 180,000 | 100 000 | 100 |
| 6239 Lease Interest | 13,748 | 4,027 | 43,145 | 48.093 | 180,000 52,404 | 175,000 56,090 |
| | | | | 40,093 | 52,404 | 56,090 |
| 5 Debt Service | 81,405 | 73,591 | 233,145 | 228,093 | 232,404 | 231,090 |
| 6 Transfer Out | | | | | | |
| 9220 Cash Transfers Out | 4,000 | | 251,813 | | | |
| 9233 Fire CIP Projects | ., | | An all the set of the | | | 59,421 |
| 6 Transfer Out | 4,000 | | | | | |
| | 3,000 | | 251,813 | | | 59,421 |
| Fire & Rescue | 18,304,426 | 22,479,451 | | | | |
| | 10,504,420 | 22,4/3,45I | 21,421,852 | 20,797,980 | 19,491,475 | 19,004,985 |
| 10 General | 18,304,426 | 22,479,451 | 21,421,852 | 20,797,980 | 19,491,475 | |

City of Lincoln, NE City of Lincoln Statement of Actual Expenditures By Fund & Organization

As of June 30, 2013

| billessified Salaries 4,374 billessified Salaries 4,374 billessified Salaries 3,218 billessified Salaries 1,048 billessified Salaries 36 | | 2012-13 Y-T-D | 2011-12 Actual | 2010-11 Actual | 2009-10 Actual | 2008-09 Actual | 2007-08 Actual |
|---|----------------------------------|------------------|-------------------|-------------------|-------------------|-------------------|-------------------|
| 10 Personal services 183 2,4 5021 Registrations 4,374 1,048 1,4 5022 Overtime Pay 0.1.0 36 1,048 1,4 5021 Addition Pay 0.1.0 36 1,048 1,048 1,4 5021 Addition Pay 0.1.0 36 1,048 1,048 1,4 5021 Addition Pay 0.1.0 36 16 1 | 00030 Donations | | ********* | | | | |
| 5021 Regular Salaries 4,374 183 2,4 5022 Unclassified Salaries 4,374 1,048 1,6 5023 Overtime Pay 0.1.5 3,238 1,048 1,6 5031 Detail Insurance 25 16 1 5032 File Taurance 25 16 1 5037 Detail Insurance 25 16 1 5038 Detail Insurance 5 1 1 5038 Pile Insurance 5 1 1 5039 Petail Services 8,771 1,517 5,2 10 Personal Services 8,772 1,517 5,2 523 Petail Services 8,772 1,6 3,222 2,0 524 Output Oper Supplies 274 1,103 2,784 3,0 524 Output Oper Services & Charges 510 52 52 1,850 1,0 524 Nisc Contractual Services 510 1, | 05 Fire & Rescue | | | | | | |
| 5022 Unclassified Salaries 4,374 183 2,4 5023 Overtime Pay 0 1.0 96 1,048 1,4 5024 Overtime Pay 0 1.0 96 226 4 5024 Overtime Pay 0 1.0 96 226 4 5028 Dith Insurance 25 226 4 5080 Life Insurance 25 16 5 5080 Life Insurance 5 1 5 5080 File Insurance 5 16 5 5080 File Insurance 55 12 1 5080 File Insurance 55 12 1 5080 File Insurance 55 12 1 5091 F2BP 122 16 27 10 Personal Services 6,771 1,517 5.2 5259 Other Oper Supplies 274 1,03 2,784 3,222 2,0 5210 Mico Reguipment 10 2,784 3,222 3,0 3 3 3 3 5220 Mico Reguipment 1,03 2,784 3,222 3,0 3 3 3 3 3 3,0 3 | 10 Personal Services | | | | | | |
| 9122 Orchassing Salaries 4,374 922 Overtime Pay 0 1.5 3,236 922 Overtime Pay 0 1.0 96 922 Overtime Pay 0 1.0 16 922 Overtime Pay 0 1.0 16 922 Overtime Pay 0 1.0 16 922 Overtime Pay 0 1.0 1.013 922 Overtime Pay 0 1.0 1.013 922 Overtime Pay 0 1.0 1.013 923 Overtime Pay 0 1.0 1.03 924 Mino Pay 1.6 1.03 925 Overtime Pay 0 1.0 1.03 927 Overtime Pay 0 1.0 1.03 928 Overtime Pay 0 1.0 1.03 <td>5021 Regular Salaries</td> <td></td> <td></td> <td></td> <td></td> <td>1.00</td> <td></td> | 5021 Regular Salaries | | | | | 1.00 | |
| 5023 Overtime Pay @ 1.5 3,228 1,048 1,4 5024 Overtime Pay @ 1.0 36 226 4 5024 Overtime Pay @ 1.0 36 226 4 5032 Detail Health Insurance 484 226 4 5082 Detail Insurance 25 16 1 5083 Pension 7 16 27 16 5093 Metil care Tax 122 16 27 10 5093 Metil care Tax 122 16 27 10 1,517 5,2 10 Personal Services 8,771 1,147 6,093 542 3,222 2,0 5263 Meaning Apparel 1,147 6,093 542 3,222 2,0 5272 Program Supplies 274 1,103 2,784 3,222 2,0 520 Minor Equipment 910 5728.01 8,8077 542 4,052 3,0 12 Other Services & Charges 910 1,850 1,050 1,0 1,250 1,0 5728.05 Conractual Services 910 1,520 1,0 1,250 1,0 5728.05< | 5022 Unclassified Salaries | 4 374 | | | | 183 | 2,676 |
| 5024 Overtime Pay @ 1.0 1.96 1.0 1.6 5081 Health Insurance 26 226 4 5082 Dantal Insurance 25 16 5083 Entific Insurance 7 1 5085 Fension 7 1 5086 FECA 350 5087 FEBP 62 27 10 Personal Services 8,771 1.517 5.2 11 Materials & Supplies 4,462 1.147 6,093 542 3,222 2,0 5259 Other Oper Supplies 274 1.03 2,784 3 3 522 AutoTruck Repair Supplies 274 1.103 2,784 3 3 523 Match Truck Repair Supplies 274 1.103 2,784 3 3 524 Minor Equipment 300 300 3 3 3 3 11 Materials & Supplies 4,736 2,250 8,877 542 4,052 3,0 525 Milase Contractual Services 910 3 3 3 3 3 5728 Milage - Personal Vehicles 147 1,850 1,0 3 3 5728.0.3 Registration 1,520 3 3 3 3 3 3 3 3 3 <td>5023 Overtime Pay @ 1.5</td> <td></td> <td></td> <td></td> <td></td> <td></td> <td>121 21212</td> | 5023 Overtime Pay @ 1.5 | | | | | | 121 21212 |
| 5081 Health Insurance 464 226 4 5082 Detail Insurance 25 1 5082 Detail Insurance 25 1 5085 Pennion 7 1 5085 Pennion 7 1 5085 Pennion 7 1 5087 Medicare Tax 122 16 5091 PENP 62 27 10 Personal Services 8,771 1,517 5.2 5159 Other Oper Supplies 4,462 1,147 6,093 542 3,222 2,0 522 Auto/Truck Repair Supplies 274 1,103 2,784 3 3 9 522 Auto/Truck Repair Supplies 274 1,103 2,784 3,00 9 522 Auto/Truck Repair Supplies 210 5278 0.0 8,877 542 4,052 3,0 12 Other Services & Charges 910 5728.01 1,850 1.0 5728.01 1.050 1.0 5728.01 Registration 1,520 1.850 1.0 5728.05 1.0 | | | | | | 1,048 | 1,888 |
| 5082 Dental Insurance 25 16 5083 Life Insurance 5 5083 Life Insurance 5 5083 Life Insurance 5 5086 File 1 5086 File 1 5086 File 1 5081 File 62 5091 File 62 70 Personal Services 8,771 1,517 11 Materials & Supplies 4,462 5259 Other Oper Supplies 2,74 5259 Office 2,74 522 Autor Truck Repair Supplies 2,74 522 Minor Equipment 830 11 Materials & Supplies 2,74 520 Minor Equipment 830 12 Other Services & Charges 910 5728 Milage - Personal Vehicles 147 5728.01 Registration 1,850 5728.02 Airfage - Personal Vehicles 147 5728.03 Hotel 1,850 5728.04 Registration 1,850 5728.05 Cort Rental 1,520 5728.04 Registration 1,850 5728.05 Cort | | | | | | 0.0.0 | |
| 5083 Life Insurance 5 1 5085 Pension 7 1 5085 Pension 7 16 5087 Medicare Tax 122 16 5087 Medicare Tax 122 27 10 Personal Services 8,771 5.27 11 Materials & Supplies 4,462 1,147 6,093 542 3,222 2,0 5259 Other Oper Supplies 274 1.03 2,784 30 30 12 Other Services & Charges 310 300 30 30 30 11 Materials & Supplies 274 30 800 30 30 12 Other Services & Charges 310 30 30 30 30 12 Other Services & Charges 310 30 30 30 30 30 12 Other Services & Charges 310 30 30 30 30 30 30 30 30 30 30 30 30 30 30 30 30 30 30 < | 5082 Dental Insurance | | | | | | 493 |
| 5085 Pension 7 1 5086 FICA 356 5087 Medicare Tax 122 5091 FEHP 62 10 Personal Services 0,771 11 Materials & Supplies 0,771 5253 Verdicare Tax 1,517 5253 Verdicare Tax 1,517 5253 Verdicare Supplies 0,771 5253 Verding Apparel 4,462 5222 Auto/Truck Repair Supplies 274 5222 Auto/Truck Repair Supplies 274 5224 Minor Equipment 830 11 Materials & Supplies 4,736 2,250 5240 Minor Equipment 4,736 2,250 5278 Mileage - Personal Vehicles 910 5728.01 Registration 1,850 1,0 5728.03 Hotel 1 5 5728.04 Meals 5 1 5728.05 Car Rental 5 5 5728.04 Meals 5 5 5728.05 Car Rental 5 5 5728.05 Car Rental 2 2 5728.04 Meals 2 < | | | | | | | 39 |
| 5086 FICA 358 5087 Medicare Tax 16 5091 PEHP 62 27 10 Personal Services 8,771 1,517 5,2 11 Materials & Supplies 4,462 1,147 6,093 542 3,222 2,0 5259 Other Oper Supplies 274 1,103 2,784 3 | | | | | | 1 | 3 |
| 5097 Medicare Tax 122 16 5091 F2BP 62 27 10 Personal Services 8,771 1,517 11 Materials & Supplies 4,462 1,147 6,093 542 3,222 2,0 5253 Pother Oper Supplies 4,462 1,103 2,784 3,222 2,0 5223 Autoring Apparel 1,103 2,784 830 9 5224 Mich Truck Repair Supplies 274 1 830 9 5212 AutorTruck Repair Supplies 4,736 2,250 8,877 542 4,052 3,0 12 Other Services & Charges 910 1,850 1,0 9 | 5086 FICA | | | | | | |
| 5931 PERP 62 27 10 Personal Services 8,771 1,617 5,2 11 Materials & Supplies 8,771 1,617 5,2 5259 Other Oper Supplies 4,462 1,147 6,093 542 3,222 2,0 5259 Other Oper Supplies 274 2,784 330 9 9 5420 Minor Equipment 830 830 9 | 5087 Medicare Tax | | | | | | |
| 10 Personal Services 8,771 11 11 Materials & Supplies 8,771 5,22 12 Materials & Supplies 4,462 1,147 6,093 542 3,222 2,0 5253 Mearing Apparel 1,103 2,784 3,222 2,0 5222 Auto/Truck Repair Supplies 274 330 30 11 Materials & Supplies 274 330 30 12 Other Services & Charges 910 30 3,0 522.0 Autorial Services 910 1,850 1,0 5728.01 Registration 147 1,850 1,0 5728.02 Airfare 1 4,052 3,0 5728.03 Hotel 4 5 5 5728.05 Car Rental 1 5 5 5738.05 Other Transportation 2 5 5 5738.05 Other Transportation 2 2 2 5738.05 Car & Truck | 5091 PEHP | | | | | | 61 |
| 11 Materials & Supplies 1,517 5,2 5259 Other Oper Supplies 1,107 6,093 542 3,222 2,0 5263 Wearing Apparel 1,103 2,784 3 3,222 2,0 5272 Program Supplies 274 3 3,222 2,0 5222 Auto/Truck Repair Supplies 274 3 3 3 522 Auto/Truck Repair Supplies 274 300 3 523 Minor Equipment 830 3 3 11 Materials & Supplies 2,250 8,877 542 4,052 3,0 12 Other Services & Charges 910 1,850 1,0 3,0 5728 Nileage - Personal Vehicles 147 1,850 1,0 5728.03 Hotel 1,850 1,0 4 5728.03 Hotel 1,520 5 3 3 5728.04 Meals 1,520 3 2,1 3 5728.05 Car Rental 4,316 2,1 3 5728.05 Char Repair & Maint 4,316 2,1 3 5728.05 Char Repair & Maint 4,316 2,1 3 5728 M | | 02 | | | | 27 | 93 |
| 11 Materials & Supplies 4.462 1.147 6.093 542 3.222 2.0 5253 Wearing Apparel 1.103 2.784 1.103 2.784 9 5227 Program Supplies 274 1.103 2.784 930 9 5222 Auco/Truck Repair Supplies 274 830 9 9 11 Materials & Supplies 4.736 2.250 8.877 542 4.052 3.0 12 Other Services & Charges 910 9 | 10 Personal Services | 8,771 | | | | 1,517 | 5,253 |
| 5259 Other Oper Supplies 4,462 1,147 6,093 542 3,222 2,0 5263 Mearing Apparel 1,103 2,784 9 5272 Program Supplies 274 830 9 5223 Auto/Truck Repair Supplies 830 830 11 Materials & Supplies 9 830 9 12 Other Services & Charges 910 542 4,052 3,00 5621 Misc Contractual Services 910 1,850 1,00 9 5728.01 Registration 147 5728.03 1,00 1,850 1,00 5728.02 Airfare 1,850 1,00 1,00 9 5728.03 Hotel 5728.04 Meals 5 1 5728.04 Meals 1,520 585 Clar & Truck Repairs 2,1 1 585 Elec System Repair & Maint 4,316 2,1 4,60 1 5952 Advertising/Media Serv 17,180 4,316 1,850 4,66 13 Capital Outlay - Equipment 611 559 559 559 6076 Miscellaneous Equipment 611 559 559 4,611 </td <td>11 Materials & Supplies</td> <td></td> <td></td> <td></td> <td></td> <td></td> <td></td> | 11 Materials & Supplies | | | | | | |
| 5263 Wearing Apparel 1,103 2,784 3,222 2,0 5272 Program Supplies 274 330 9 5322 Auto/Truck Repair Supplies 274 830 11 Materials & Supplies 2,76 8,877 542 4,052 3,0 12 Other Services & Charges 910 5728,02 8,877 542 4,052 3,0 5728.02 Airfare 147 1,850 1,0 5728.03 Hotel 5728.03 10,0 5728.04 Meals 3 5 5728.05 Car Rental 2 5 5728.06 Cher Transportation 1,520 5 5856 Elec System Repair & Maint 4,316 2,1 5952 Advertising/Media Serv 14,403 200 12 Other Services & Charges 17,180 4,316 1,850 13 Capital Outlay - Equipment 611 559 | | 4 465 | 1 147 | C 000 | | | 127 FOID12 |
| 5272 Program Supplies 274 1,00 1,00 5322 Auto/Truck Repair Supplies 274 1,00 1,00 5322 Auto/Truck Repair Supplies 830 830 11 Materials & Supplies 4,736 2,250 8,877 542 4,052 3,0 12 Other Services & Charges 910 5621 Misc Contractual Services 910 1,850 1,0 5725 Mileage - Personal Vehicles 147 1,850 1,0 4 5728.02 Airfare 1,850 1,0 4 5 5728.03 Hotel 5728.04 Meals 5 5 5728.06 Other Transportation 1,520 5 2 1 2 5728.06 Other Transportation 1,520 5 2 1 2 5728.06 Other Transportation 1,520 2 2 2 2 1 5728.04 Meals 2 200 200 2 2 2 2 2 1 12 Other Services & Charges 17,180 4,316 1,850 4,6 3 3 4,6 3 4,6 3 4, | 5263 Wearing Apparel | 4,402 | | | 542 | 3,222 | 2,069 |
| 5322 Auto/Truck Repair Supplies 830 5420 Minor Equipment 830 11 Materials & Supplies 4,736 2,250 8,877 542 4,052 3,0 12 Other Services & Charges 910 1,850 1,0 5725 Mileage - Personal Vehicles 147 1,850 1,0 5728.01 Registration 1,850 1,0 5728.02 Airfare 1,850 1,0 5728.03 Hotel 4 4 5728.04 Meals 1,520 5 5728.05 Car Rental 1,520 1 5765 Witege/Ceremony/Entertain Exp 1,520 2,1 5954 Attgs/Ceremony/Entertain Exp 200 1 4,316 12 Other Services & Charges 17,180 4,316 1,850 13 Capital Outlay - Equipment 611 559 | 5272 Program Supplies | 274 | 1,103 | 2, 784 | | | |
| 5420 Minor Equipment 830 11 Materials & Supplies 4,736 2,250 8,877 542 4,052 3,0 12 Other Services & Charges 910 5621 Misc Contractual Services 910 | 5322 Auto/Truck Repair Supplies | 274 | | | | | |
| 11 Materials & Supplies 4,736 2,250 8,877 542 4,052 3,0 12 Other Services & Charges 5621 147 5728.01 1,850 1,0 5728.01 Registration 1,850 1,0 1,0 1,0 5728.02 Airfare 1 5728.01 1,0 5728.03 Hotel 4 5728.02 1,0 5728.04 Meals 5 5 5 5728.05 Car Rental 1 5 5728.06 Other Transportation 2 2 5728.06 Other Transportation 2 2 5728.06 Other Repairs 1,520 5 5858 Elec System Repairs & Maint 4,316 2,1 5952 Advertising/Media Serv 14,403 200 12 Other Services & Charges 17,180 4,316 13 Capital Outlay - Equipment 559 559 6072 Furniture & Fixtures 559 559 | 5420 Minor Equipment | | | | | 10.2751 | 979 |
| 12 Other Services & Charges 910 1,001 1,001 0,01 5221 Misc Contractual Services 910 5725 Mileage - Personal Vehicles 147 5728.01 Registration 147 5728.02 Airfare 1,850 5728.03 Hotel 1 5728.04 Meals 1 5728.05 Car Rental 1 5728.06 Other Transportation 2 5763 Printing 1,520 5858 Elec System Repair & Maint 4,316 5952 Advertising/Media Serv 14,403 200 200 12 Other Services & Charges 17,180 13 Capital Outlay - Equipment 611 6076 Miscellaneous Equipment 611 | | | | | | 830 | |
| 5621 Misc Contractual Services 910 5725 Mileage - Personal Vehicles 147 5728.01 Registration 1,850 5728.02 Airfare 1,850 5728.03 Hotel 4 5728.04 Meals 5 5728.05 Car Rental 1 5728.06 Other Transportation 2 5785 Car & Truck Repairs 1,520 5853 Car & Truck Repairs 2 5952 Advertising/Media Serv 14,403 5964 Mtgs/Ceremony/Entertain Exp 200 12 Other Services & Charges 17,180 4,316 13 Capital Outlay - Equipment 611 6072 Furniture & Fixtures 559 6076 Miscellaneous Equipment 611 | 11 Materials & Supplies | 4,736 | 2,250 | 8,877 | 542 | 4,052 | 3,048 |
| 5621 Misc Contractual Services 910 5725 Mileage - Personal Vehicles 147 5728.01 Registration 1,850 5728.02 Airfare 1,850 5728.03 Hotel 4 5728.04 Meals 5 5728.05 Car Rental 1 5728.06 Other Transportation 2 5763.06 Other Transportation 2 5764 Mtga/Ceremony/Entertain Exp 200 12 Other Services & Charges 17,180 13 Capital Outlay - Equipment 611 6072 Furniture & Fixtures 559 6072 Miscellaneous Equipment 611 | 12 Other Services & Charges | | | | | | |
| 5725 Mileage - Personal Vehicles 147 5728.01 Registration 1,850 1,0 5728.02 Airfare 4 5728.03 Hotel 4 5728.04 Meals 1 5728.05 Car Rental 1 5728.06 Other Transportation 2 5728.06 Other Transportation 2 5728.06 Other Transportation 2 5763 Printing 1,520 5858 Elec System Repair & Maint 4,316 5952 Advertising/Media Serv 14,403 5964 Mtga/Ceremony/Entertain Exp 200 12 Other Services & Charges 17,180 4,316 1,850 4,6 13 Capital Outlay - Equipment 559 559 559 559 559 6076 Miscellaneous Equipment 611 10 10 10 | 5621 Misc Contractual Services | 910 | | | | | |
| 5728.01 Registration 1,850 1,0 5728.02 Airfare 4 5728.03 Hotel 4 5728.04 Meals 5 5728.04 Meals 5 5728.05 Car Rental 2 5728.06 Other Transportation 2 5763 Printing 1,520 5863 Car & Truck Repairs 2,1 5853 Car & Truck Repairs 2,1 5854 Advertising/Media Serv 14,403 5952 Advertising/Media Serv 14,403 5964 Mtgs/Ceremony/Entertain Exp 200 12 Other Services & Charges 17,180 4,316 1,850 4,6 13 Capital Outlay - Equipment 559 559 6076 611 611 13 Capital Outlay - Equipment 611 611 14 611 14 | 5725 Mileage - Personal Vehicles | | | | | | |
| 5728.02 Airfare 4 5728.03 Hotel 5 5728.03 Meals 5 5728.04 Meals 1 5728.05 Car Rental 1 5728.06 Other Transportation 2 5763 Printing 1,520 5853 Car & Truck Repairs 2,1 5856 Elec System Repair & Maint 4,316 5952 Advertising/Media Serv 14,403 5964 Mtgs/Ceremony/Entertain Exp 200 12 Other Services & Charges 17,180 4,316 1,850 4,6 13 Capital Outlay - Equipment 559 559 6076 559 559 6076 Miscellaneous Equipment 611 10 11 11 | | | | 1 850 | | | 1 000 |
| 5728.03 Hotel 5 5728.04 Meals 1 5728.05 Car Rental 1 5728.06 Other Transportation 2 5763 Printing 1,520 5853 Car & Truck Repairs 2,1 5858 Elec System Repair & Maint 4,316 5952 Advertising/Media Serv 14,403 5964 Mtgs/Ceremony/Entertain Exp 200 12 Other Services & Charges 17,180 4,316 1,850 4,6 13 Capital Outlay - Equipment 559 559 6076 559 6071 559 13 Capital Outlay - Equipment 611 11 11 11 | 5728.02 Airfare | | | 1,050 | | | 486 |
| 5728.04 Meals 1 5728.05 Car Rental 2 5728.06 Other Transportation 2 5763 Printing 1,520 5853 Car & Truck Repairs 2,1 5858 Elec System Repair & Maint 4,316 5952 Advertising/Media Serv 14,403 5952 Advertising/Media Serv 14,403 5964 Mtgs/Ceremony/Entertain Exp 200 12 Other Services & Charges 17,180 4,316 1,850 4,6 13 Capital Outlay - Equipment 559 559 6076 559 6076 Miscellaneous Equipment 611 11 11 | 5728.03 Hotel | | | | | | 526 |
| 5728.05 Car Rental 2 5728.06 Other Transportation 2 5763 Printing 1,520 5853 Car & Truck Repairs 2,1 5858 Elec System Repair & Maint 4,316 5952 Advertising/Media Serv 14,403 5952 Advertising/Media Serv 14,403 5964 Mtgs/Ceremony/Entertain Exp 200 12 Other Services & Charges 17,180 4,316 1,850 4,6 13 Capital Outlay - Equipment 559 559 6076 559 6011 | 5728.04 Meals | | | | | | 180 |
| 5728.06 Other Transportation 5763 Printing 1,520 5853 Car & Truck Repairs 2,1 5853 Server & Maint 4,316 5952 Advertising/Media Server 14,403 5952 Advertising/Media Server 14,403 5954 Mtgs/Ceremony/Entertain Expection 200 12 Other Services & Charges 17,180 4,316 1,850 4,6 13 Capital Outlay - Equipment 559 559 6076 559 6011 | 5728.05 Car Rental | | | | | | 221 |
| 5763 Printing 1,520 5853 Car & Truck Repairs 2,1 5858 Elec System Repair & Maint 4,316 5952 Advertising/Media Serv 14,403 5964 Mtgs/Ceremony/Entertain Exp 200 12 Other Services & Charges 17,180 4,316 1,850 4,6 13 Capital Outlay - Equipment 559 559 6076 Miscellaneous Equipment 611 | 5728.06 Other Transportation | | | | | | 221 |
| 5853 Car & Truck Repairs 2,1 5858 Elec System Repair & Maint 4,316 5952 Advertising/Media Serv 14,403 5954 Mtgs/Ceremony/Entertain Exp 200 12 Other Services & Charges 17,180 4,316 1,850 4,6 13 Capital Outlay - Equipment 559 559 6076 Miscellaneous Equipment 611 | | 1.520 | | | | | 27 |
| 5858 Elec System Repair & Maint 4,316 5952 Advertising/Media Serv 14,403 5964 Mtgs/Ceremony/Entertain Exp 200 12 Other Services & Charges 17,180 4,316 1,850 4,6 13 Capital Outlay - Equipment 559 559 6076 Miscellaneous Equipment 611 559 | 5853 Car & Truck Repairs | | | | | | 2 170 |
| 5952 Advertising/Media Serv14,4035964 Mtgs/Ceremony/Entertain Exp20012 Other Services & Charges17,18013 Capital Outlay - Equipment4,616072 Furniture & Fixtures5596076 Miscellaneous Equipment611 | 5858 Elec System Repair & Maint | | 4 316 | | | | 2,175 |
| 5964 Mtgs/Ceremony/Entertain Exp20012 Other Services & Charges17,18013 Capital Outlay - Equipment 6072 Furniture & Fixtures5596076 Miscellaneous Equipment611 | 5952 Advertising/Media Serv | 14 403 | 4,510 | | | | |
| 12 Other Services & Charges17,1804,3161,8504,613 Capital Outlay - Equipment6072 Furniture & Fixtures5595596076 Miscellaneous Equipment611 | 5964 Mtgs/Ceremony/Entertain Exp | | | | | | |
| 13 Capital Outlay - Equipment 559 6072 Furniture & Fixtures 559 6076 Miscellaneous Equipment 611 | | | | | | | |
| 6072 Furniture & Fixtures 559 6076 Miscellaneous Equipment 611 | 12 Other Services & Charges | 17,180 | 4,316 | 1,850 | | | 4,615 |
| 6072 Furniture & Fixtures 559 6076 Miscellaneous Equipment 611 | 13 Capital Outlay - Equipment | | | | | | |
| 6076 Miscellaneous Equipment 611 | 6072 Furniture & Fixtures | | 650 | | | | |
| 12 Capital Autom Berland | 6076 Miscellaneous Equipment | 611 | 559 | | | | |
| 13 Capital Outlay - Equipment | | | | | | | |
| | 13 Capital Outlay - Equipment | 611 | 559 | | | | |

| 33410 3UDOFF ALL39EXP | City of Lincoln, NE City of Lincoln Statement of Actual Expenditures By Fund & Organization As of June 30, 2013 | | | | | | | |
|--|---|-------------------|-------------------|-------------------|-------------------|-------------------|--|--|
| | 2012-13 Y-T-D | 2011-12 Actual | 2010-11 Actual | 2009-10 Actual | 2008-09 Actual | 2007-08 Actual | | |
| 16 Transfer Out 9220 Cash Transfers Out | 4,000 | | | | | | | |
| 16 Transfer Out | 4,000 | | | | | | | |
| 05 Fire & Rescue | 35,298 | 7,125 | 10,727 | 542 | 5,569 | 12,916 | | |
| 00030 Donations | 35,298 | 7,125 | 10,727 | 542 | 5,569 | 12,916 | | |

×

City of Lincoln, NE City of Lincoln Statement of Actual Expenditures By Fund & Organization As of June 30, 2013

| | | 11:3 |
|---------|---------|---------|
| | | |
| | | |
| 2009-10 | 2008-09 | 2007-08 |
| Actual | 2 - h 1 | |

| | 2012-13 Y-T-D | 2011-12 Actual | 2010-11 Actual | 2009-10 Actual | 2008-09 Actual | 2007-08 Actual |
|----------------------------------|------------------|-------------------|-------------------|-------------------|-------------------|-------------------|
| 00185 Grants In Aid | | | | | | |
| 05 Fire & Rescue | | | | | | |
| 10 Personal Services | | | | | | |
| 5021 Regular Salaries | 157,484 | 407,526 | 100 051 | 204 550 | | |
| 5022 Unclassified Salaries | 237,101 | 34,427 | 190,051 486 | 204,559 | 187,137 | 181,509 |
| 5023 Overtime Pay @ 1.5 | 295,562 | 157,109 | 111,034 | 8,313 | 5,246 | 240 |
| 5024 Overtime Pay @ 1.0 | 13,174 | 4,015 | 479 | 346,934 | 281,476 | 416,099 |
| 5026 Holiday Worked @ 1.0 | 10,11,1 | 8,605 | 4/5 | 26,346 | 7,180 | 9,205 |
| 5028 Other Pay | 986 | 14,077 | 818 | 000 | | |
| 5031 Vacation Pay | 8,191 | 16,725 | 17,454 | 829 | 1,023 | 818 |
| 5032 Vacation Bank Pay | 1,406 | 923 | 17,404 | 21,509 | 8,194 | 2,826 |
| 5033 Sick Leave Pay | 2,088 | 5,703 | C 220 | 604 | 5,165 | 10,817 |
| 5034 Family Sick Leave Pay | 1,406 | 1,481 | 6,209 | 1,463 | 3,705 | 3,806 |
| 5035 Holiday Pay | 6,700 | 17,855 | 520 | 542 | 178 | 259 |
| 5036 Personal Conv Holiday | 386 | | 8,462 | 8,289 | 8,214 | 7,871 |
| 5037 Funeral Leave | 386 | 1,811 | 271 | 571 | 418 | 718 |
| 5038 Jury Duty Leave | | 793 | 968 | 257 | | 335 |
| 5040 Military Leave | | 205 | | | | 960 |
| 5041 Longevity Pay | <i>c</i> | 387 | | VER - 1917-19 | | |
| 5043 Police/Fire Retro Pay | 6,114 | 6,926 | 4,025 | 3,681 | 4,997 | 4,839 |
| 5044 Out of Class Pay | 120 | 8,080 | | 3,725 | | |
| 5045 FLSA-Regular @ .5 | 130 | 386 | | | | 129 |
| 5081 Health Insurance | 493 | 5,403 | | | | |
| 5082 Dental Insurance | 33,077 | 69,111 | 32,991 | 30,256 | 31,762 | 28,380 |
| 5083 Life Insurance | 1,815 | 5,036 | 2,105 | 967 | 1,557 | 1,385 |
| 5085 Pension | 400 | 514 | 379 | 304 | 270 | 262 |
| 5086 FICA | 18,516 | 50,926 | 25,196 | 30,502 | 25,361 | 23,656 |
| 5087 Medicare Tax | 9,178 | 9,025 | 5,218 | 7,153 | 6,155 | 5,140 |
| 5089 Employee Assistance Program | 6,069 | 7,385 | 3,258 | 6,287 | 4,659 | 4,310 |
| 5090 Worker's Compensation | 159 | 375 | 152 | 151 | 146 | 137 |
| 5091 PEHP | 12,468 | 14,280 | 11,098 | 6,723 | 6,169 | 5,051 |
| SUMI PEHP | 3,224 | 5,644 | 3,410 | 16,217 | 4,221 | 3,903 |
| 10 Personal Services | 579,026 | 854,528 | 424,584 | 726,182 | 593,233 | 712,655 |
| 11 Materials & Supplies | | | | | | |
| 5221 Office Supplies | 1,962 | 1,819 | 3,257 | 1,393 | 5,200 | 4,235 |
| 5224 Badges & Tags | | -, | 5,257 | 1,555 | 5,200 | 757 |
| 5229 Injury Prevention Suppl | | | | | | 25 |
| 5251 Fuel & Oil | 2,026 | 5,075 | 2,786 | 3,041 | 5,914 | |
| 5252 Diesel Fuel | | 4,502 | 163 | 1,640 | 5,364 | 6,152 |
| 5257 Medical Supplies | 2,967 | 8,931 | 29,931 | | | 2,476 |
| 5259 Other Oper Supplies | 7,705 | 122,548 | 47,357 | 4,548 | 34,136 | 9,232 |
| 5261 Postage | 182 | 726 | 47,357 | 83,381 | 41,702 | 19,967 |
| 5263 Wearing Apparel | 1,152 | 8,178 | | 1,822 | 3,373 | 2,446 |
| 5272 Program Supplies | 1,152 | 3,970 | 7,428 | 3,150 | 11,935 | 12,294 |
| 5322 Auto/Truck Repair Supplies | 295 | | 1 100 | 3,598 | | |
| 5323 Bldg Maint Supplies | 275 | 4,633 | 1,108 | 1,704 491 | 1,090 | 2,812 182 |

33410 3UDOFF ALL39EXP

City of Lincoln, NE City of Lincoln Statement of Actual Expenditures By Fund & Organization As of June 30, 2013

8 06/06/13 11:30:09

11:

| | 2012-13 Y-T-D | 2011-12 Actual | 2010-11 Actual | 2009-10 Actual | 2008-09 Actual | 2007-08 Actual |
|---|------------------|-------------------|-------------------|-------------------|-------------------|-------------------|
| 00185 Grants In Aid | | | | | | |
| 05 Fire & Rescue | | | | | | |
| 11 Materials & Supplies | | | | | | |
| 5324 Custodial Supplies | | | 196 | 122 | 496 | 93 |
| 5325 Ground Maint Supplies | | | 290 | 122 | 1,446 | 33 |
| 5330 Other Equip Repair Supplies | 3,368 | 1,889 | 1,420 | 6,664 | 1,242 | |
| 5334 Tires | A 8 | 507 | 2,120 | 0,004 | 828 | 1 100 |
| 5420 Minor Equipment | | 4,220 | 632 | 2,084 | 2,675 | 1,108 |
| 5421 Safety Equipment | 50,645 | 48,756 | 20,890 | 14,649 | | 12,342 |
| 5422 Small Tools | | 200- | 1,707 | 14,649 | 6,682 221 | 4,475 1,090 |
| ll Materials & Supplies | 70,302 | 215,554 | 117,643 | 128,463 | 122,304 | 79,686 |
| 12 Other Services & Charges | | | | | | |
| 5621 Misc Contractual Services | 312,473 | 103,078 | 100 000 | 102 000 | | |
| 5630 Custodial Services | 1,680 | 103,078 | 100,898 | 423,922 | 283,342 | 254,651 |
| 5631 Data Processing Service | 10 | | 3,862 | 0.005 | 1 | |
| 5644 Medical Services | 8,587 | 0 100 | | 2,885 | 1,427 | 3,580 |
| 5654 Veterinarian Services | 1,838 | 8,189 | 6,805 | 33,970 | 14,247 | 37,229 |
| 5675 Storage Charges | 132 | 105 | | | | |
| 5723 Meals & Parking | 2,889 | 125 | 149 | 148 | 118 | 114 |
| 5725 Mileage - Personal Vehicles | • | 2,705 | 1,678 | 3,517 | 3,268 | 4,465 |
| 5727 Other Travel | 15,021 | 4,914 | 5,288 | 8,849 | 7,167 | 8,705 |
| 5728.01 Registration | 17,207 | 22,169 | 22,843 | 34,783 | 32,052 | 30,951 |
| 5728.02 Airfare | 2,325 | 7,300 | 3,267 | 2.2 3 | 1,965 | 5,554 |
| 5728.03 Hotel | 9,453 | 14,494 | 7,366 | 11,019 | 16,892 | 14,518 |
| 5728.04 Meals | 8,991 | 15,781 | 13,767 | 22,157 | 21,057 | 16,849 |
| 5728.05 Car Rental | 1,836 | 3,937 | 4,436 | 5,147 | 4,817 | 4,641 |
| 5728.06 Other Transportation | | 1,073 | 2,814 | 2,423 | 1,210 | 573 |
| 5728.07 Misc Travel Costs | 1,586 | 1,217 | 926 | 1,557 | 3,277 | 2,763 |
| 5762 Photocopying | 100 | 13 | 10 | 11 | 62 | 54 |
| 5763 Printing | 499 | 433 | 206 | 475 | 1,048 | 394 |
| 5764 Scanning | 450 | 893 | 641 | 511 | 471 | 955 |
| 5781 Auto/Transit Phy Damage | 552 | 93 | 216 | 152 | 973 | 494 |
| 5783 General Liability | 5,610 | 8,357 | 5,010 | 5,345 | 7,913 | 10,359 |
| 5785 Auto/Transit Liability | 3,707 | 1,055 | 1,109 | 851 | 808 | 534 |
| 5786 Property | | 4,639 | 2,714 | 2,520 | 4,163 | 3,354 |
| 5787 Worker's Comp Excess Cov | 170 | 215 | 226 | 158 | 147 | 128 |
| 5799 Long Term Disability | 687 | 709 | 623 | 410 | 364 | 427 |
| 5821 Electricity - Bldg & Grnds | 300 | 120 | 357 | 202 | 304 | 150 |
| 5824 Garbage Service | 4,549 | 2,239 | 2,262 | 2,410 | 2,305 | 1,987 |
| 5825 Natural Gas | | 153 | 154 | | | |
| 5826 Propane Gas | | 3,619 | 4,468 | 4,241 | 5,445 | 3,337 |
| 5827 Sewer Use Fee | | | 51 | 34 | | |
| 5827 Sewer Use Fee | | 65 | 141 | 48 | | |
| 5830 Water | 7,040 | 11,130 | 10,994 | 13,080 | 4,738 | 4,575 |
| 5830 Water 5833 Cable/Internet Service | | 68 | 56 | 100 | 124 | 160 |
| Sobs cable/incernet Service | 2,430 | 619 | 719 | 1,464 | 862 | 1,938 |

11:30:0

| | 2012-13 Y-T-D | 2011-12 Actual | 2010-11 Actual | 2009-10 Actual | 2008-09 Actual | 2007-08 Actual |
|-----------------------------------|------------------|-------------------|-------------------|-------------------|-------------------|-------------------|
|)0185 Grants In Aid | | | | | | |
| 05 Fire & Rescue | | | | | | |
| 12 Other Services & Charges | | | | | | |
| 5853 Car & Truck Repairs | 70 | 1,860 | 557 | 5,263 | 2 (0) | 2 |
| 5859 Equip Maintenance Contracts | 1,732 | 2,434 | 537 | 2,203 | 3,403 | 3,030 |
| 5862 Grounds Maintenance | | -, | | | 305 | |
| 5863 Heating System Repairs | | | | | 441 | |
| 5866 Minor Equip Repairs | | | 564 | | 441 | 1 000 |
| 5867 Office Equip Repairs | | 162 | 501 | 54 | | 1,280 |
| 5869 Other Equip Maint & Repair | 1,600 | 4,333 | 3,071 | 10,362 | 0.005 | |
| 5870 Other Bldg Maintenance | | 1,000 | 5,071 | 10,362 | 9,825 | 6,464 |
| 5922 Rent of Bldgs & Lots | 155,444 | 111,883 | 95,856 | 00 000 | | 271,249 |
| 5924 Rent of Machinery & Equip | 400 | 1,400 | 25,050 | 92,339 | 81,113 | 85,435 |
| 5927 Rent of Vehicles | 400 | 1,400 | 7 500 | | | 110 |
| 5952 Advertising/Media Serv | 31 | 11,236 | 1,500 | | 442 | 3,400 |
| 5954 Care of US&R Dogs | 31 | 11,236 | 31 | | 16 | 19 |
| 5961 Education & Training | 1 340 | 0.0 | 673 | | | |
| 5965 Film Developing | 1,349 | 90 | 3,459 | 5,091 | 380 | 835 |
| 5973 Memberships & Subscriptions | 501 | 1,075 | | | | |
| 5977 Fees/Licenses/Titles/Permits | 501 | | | 50 | 50 | 50 |
| 6003 Freight & Cartage | 361 | 341 | | | | |
| ooos recigne & cartage | | | | | | 171 |
| 12 Other Services & Charges | 571,060 | 354,216 | 309,767 | 695,548 | 516,541 | 785,482 |
| 13 Capital Outlay - Equipment | | | | | | |
| 6064 Cars & Trucks | | 740,405 | | | | |
| 6071 Fire Equipment | | 4,683 | | | | |
| 6072 Furniture & Fixtures | | 4,683 | | | | |
| 6076 Miscellaneous Equipment | 587,296 | | | 3,035 | 200 00000 | 604 |
| 6078 Office Equipment | | 80,457 | 58,213 | 61,203 | 68,923 | 69,608 |
| 6085 Radio Equipment | 4,828 | 1,751 | 3,969 | 39,569 | | |
| ere nadio zdarbucic | | 63,219 | | | | |
| 13 Capital Outlay - Equipment | 592,124 | 891,871 | 62,182 | 103,807 | 68,923 | 70,212 |
| 16 Transfer Out | | | | | | |
| 9220 Cash Transfers Out | | | | | | |
| 9250 Intrafund Transfers Out | | 8,245 | | | 10 1121212 | |
| | | | | | 1,605 | |
| 16 Transfer Out | | 8,245 | | | 1,605 | |
| 05 Fire & Rescue | | | | | | |
| 05 Fire & Rescue | 1,812,512 | 2,324,414 | 914,176 | 1,654,000 | 1,302,606 | 1,648,035 |
| 00185 Grants In Aid | 1,812,512 | 2,324,414 | 914,176 | 1,654,000 | 1,302,606 | 1,648,035 |

| 3410 UDOFF LL39EXP | City Statement of By Fund | f Lincoln, NE of Lincoln Actual Expendit & Organization June 30, 2013 | ures | | | 06/06/ 11:30: |
|----------------------------------|---------------------------------|---|-------------------|-------------------|-------------------|-------------------|
| | 2012-13 Y-T-D | 2011-12 Actual | 2010-11 Actual | 2009-10 Actual | 2008-09 Actual | 2007-08 Actual |
| 0550 EMS Enterprise | | | | | | |
| 05 Fire & Rescue | | | | | | |
| 10 Personal Services | | | | | | |
| 5021 Regular Salaries | 1,249,218 | 1,556,396 | 1,540,401 | 1,589,214 | 1,448,273 | 1,428,59 |
| 5022 Unclassified Salaries | 8,869 | 12,793 | 11,932 | 9,800 | 7,655 | 1,428,55 |
| 5023 Overtime Pay @ 1.5 | 127,076 | 32,697 | 45,298 | 73,213 | 81,971 | 87,67 |
| 5024 Overtime Pay @ 1.0 | 14 | 4 | 7 | 4 | 55 | 0,01 |
| 5026 Holiday Worked @ 1.0 | 50,720 | 57,700 | 58,563 | 56,314 | 57,981 | 55,75 |
| 5028 Other Pay | 76,795 | 83,621 | 90,603 | 83,818 | 82,763 | |
| 5031 Vacation Pay | 10,966 | 14,461 | 14,881 | 14,002 | 9,825 | 84,93 6,40 |
| 5032 Vacation Bank Pay | 65,967 | 80,883 | 81,817 | 83,257 | 83,225 | 76,04 |
| 5033 Sick Leave Pay | 35,090 | 34,672 | 45,075 | 33,414 | 31,552 | |
| 5034 Family Sick Leave Pay | 11,264 | 11,910 | 8,323 | 12,150 | | 35,76 |
| 5035 Holiday Pay | 7,628 | 66,595 | 67,597 | 65,003 | 12,095 | 8,84 |
| 5036 Personal Conv Holiday | 1,000 | 6,234 | 7,058 | 7,331 | 66,014 | 64,92 |
| 5037 Funeral Leave | 3,010 | 4,338 | 2,489 | 1,147 | 6,453 | 6,86 |
| 5038 Jury Duty Leave | 140 | 4,550 | 122 | 53 | 1,348 | 1,74 |
| 5039 Injury Leave | 18,401 | 13,048 | 9,007 | 8,327 | 4 410 | 3 |
| 5040 Military Leave | 3,756 | 6,511 | 5,360 | | 4,419 | 8,63 |
| 5041 Longevity Pay | 3,200 | 2,543 | 1,452 | 5,601 1,709 | 2,385 | 1,55 |
| 5042 Sick Leave Payout | 57200 | 1,938 | 1,452 | 1,709 | 1,468 | 1,54 |
| 5043 Fire Retro Pay | | 33,665 | | 1 7711 | | |
| 5044 Out of Class Pay | 53,916 | 67,774 | 65,401 | 1,711 | F0 040 | |
| 5045 FLSA-Regular @ .5 | 39,361 | 42,451 | | 56,838 | 52,747 | 49,23 |
| 5081 Health Insurance | 373,244 | 347,990 | 45,428 | 41,995 | 41,984 | 43,02 |
| 5082 Dental Insurance | 22,480 | 24,167 | 348,028 | 326,719 | 325,136 | 318,61 |
| 5083 Life Insurance | 2,602 | 3,232 | 23,776 | 20,276 | 18,113 | 18,68 |
| 5085 Pension | 188,602 | | 3,278 | 2,929 | 1,992 | 2,09 |
| 5086 FICA | | 219,425 | 218,276 | 228,786 | 205,086 | 201,97 |
| 5087 Medicare Tax | 7,454 | 8,535 | 8,755 | 8,027 | 7,242 | 7,80 |
| 5089 Employee Assistance Program | 25,774 1,114 | 28,183 | 27,784 | 27,093 | 26,782 | 25,61 |
| 5090 Worker's Compensation | | 1,048 | 1,061 | 1,055 | 1,023 | 1,01 |
| 5091 PEHP | 71,215 37,258 | 71,401 | 55,491 | 47,211 | 43,168 | 37,63 |
| | 57,256 | 45,313 | 51,741 | 42,834 | 45,034 | 45,09 |
| 10 Personal Services | 2,496,134 | 2,879,528 | 2,839,004 | 2,849,831 | 2,665,789 | 2,621,24 |
| 11 Materials & Supplies | | | | | | |
| 5221 Office Supplies | 508 | 3,339 | 2,337 | 801 | 350 | |
| 5250 Education & Training Mat'l | 500 | | 2,331 | 801 | 757 | 33 |
| 5251 Fuel & Oil | | | | | 453 | 243 |
| 5252 Diesel Fuel | 51,347 | 63 776 | 50 505 | | 237 | |
| 5254 Fuel/Oil Serv Vehicles | 51,547 | 63,725 | 50,505 | 55,859 | 64,370 | 52,69 |
| 5257 Medical Supplies | 171 300 | | | | 611 | 845 |
| 5258 Media/Publications | 171,328 | 207,986 | 237,181 | 231,860 | 209,504 | 180,25 |
| 5259 Other Oper Supplies | | | | | | 7 |
| 5261 Postage | 2,875 | 1,976 | 2,850 | 157 | 795 | 1,18 |
| 5322 Auto/Truck Repair Supplies | 365 | 218 | 250 | 277 | 286 | 90 |
| Sorr Suco, Ituck Repair Supplies | 41,729 | 10,336 | 18,852 | 28,596 | 14,923 | 19,604 |

As of June 30, 2013

| | | 2012-13 Y-T-D | 2011-12 Actual | 2010-11 Actual | 2009-10 Actual | 2008-09 Actual | 2007-08 Actual |
|-----------------|--|------------------|-------------------|-------------------|-------------------|-------------------|-------------------|
| 00550 EMS Enter | prise | | | | | | |
| 05 Fire | & Rescue | | | | | | |
| 11 Materials | & Supplies | | | | | | |
| 5328 Misc Sma | | 16 | | | | | |
| | quip Repair Supplies | 2,452 | 1 202 | 21 | 48 | 24 | |
| 5332 Sand, Ce | ement & Brick | 2,152 | 1,727 | 779 | 280 | | 312 |
| 5334 Tires | | 7,811 | 920 | | 94 | | |
| 5420 Minor Ed | quipment | 7,011 | | 4,314 | 5,169 | 4,327 | 4,344 |
| 5421 Safety 1 | | 11 716 | 2,922 | 984 | 136 | 312 | 237 |
| | | 11,716 | | 110 | | | |
| 11 Materials | & Supplies | 290,147 | 293,149 | 318,183 | 323,277 | 296,599 | 260,224 |
| 12 Other Serv | vices & Charges | | | | | | |
| 5621 Misc Con | ntractual Services | 30,331 | 36,345 | 39,993 | 36,461 | 42 050 | FC 050 |
| 5624 Auditing | | 10,575 | 10,200 | 9,500 | 36,461 8,900 | 43,059 | 56,961 |
| 5628 Consulta | ant Services | 2,483 | 10,200 | 9,500 | 8,900 | 8,400 | 8,000 |
| 5631 Data Pro | ocessing Service | 44,869 | 71,739 | 25,922 | 17 016 | 20.756 | |
| 5644 Medical | | 7,273 | 11,135 | 317 | 17,916 | 29,756 | 48,414 |
| 5675 Storage | Charges | 61 | 141 | 269 | 500 | 160 | |
| 5676 Medical | Dir/Oversight | 104,250 | | | 529 | 477 | 457 |
| 5679 Collect: | | 234,511 | 6,415 193,766 | 8,773 | 8,596 | 8,200 | 9,200 |
| 5727 Other Tr | | 234,311 | 193,788 | 253,765 | 255,721 | 281,397 | 272,253 |
| 5728.01 | Registration | 1,925 | - | 1 700 | | 12/17/2 | |
| 5728.02 | Airfare | 554 | 2,300 1,339 | 1,796 753 | 1,675 | 349 | 85 |
| 5728.03 | Hotel | 2,004 | 2,008 | | 1,019 | | |
| 5728.04 | Meals | 409 | 2,008 | 2,178 | 2,964 | 1,441 | |
| 5728.06 | Other Transportation | 409 | 30 | 715 210 | 858 | 254 | |
| 5728.07 | Misc Travel Costs | 404 | 30 | | 217 | | |
| 5763 Printing | | 2,163 | | 21 593 | | 32 | - |
| 5764 Scanning | a | 3,590 | 4,385 | | 2.060 | 196 | 546 |
| 5765 Graphics | | 3,390 | 4,383 | 4,193 | 3,868 | 4,310 | 3,466 |
| | ansit Phy Damage | 6,732 | 3,799 | 4 500 | 4 000 | 4 000 | |
| 5783 General | | 6,584 | 5,274 | 4,593 | 4,900 | 4,836 | 7,122 |
| | ansit Liability | 3,064 | 2,109 | 5,547 | 5,979 | 5,654 | 3,982 |
| 5786 Property | | 972 | 1,074 | 2,488 | 2,311 | 2,545 | 2,306 |
| 5787 Worker's | s Comp Excess Cov | 3,922 | - | 1,130 | 1,112 | 1,026 | 953 |
| 5793 Professi | ional Liability | 7,522 | 3,544 | 3,116 | 2,881 | 2,543 | 3,178 |
| 5794 Public C | | 32 | 7,962 31 | 9,953 | 9,952 | 12,441 | 12,317 |
| | rm Disability | 401 | 105 | 39 | 39 | 44 | 46 |
| 5829 Telephor | ne | 1,662 | | 315 | 338 | 440 | 270 |
| 5853 Car & Ti | | 20,084 | 1,787 | 1,855 | 755 | | 149 |
| 5858 Elec Sys | stem Repair & Maint | 20,084 | 13,231 | 14,488 | 20,037 | 34,522 | 16,823 |
| 5859 Equip Ma | aintenance Contracts | 9,527 | 13,817 | 76 765 | 26.65 | | |
| 5866 Minor Ec | uip Repairs | 351 | 13,817 | 36,789 | 36,624 | 32,855 | 27,810 |
| 5869 Other Ec | uip Maint & Repair | 359 | | 105 | | | |
| 5873 Radio Ma | aint & Repair | 14,960 | 10 201 | 135 | 520 | 462 | 2001 - 5400-600 |
| 5874 Software | e Maintenance | 2,394 | 19,301 | 10,890 | 18,216 | 16,236 | 8,400 |
| | where a survey of a constraint of the constraint of t | 2,394 | 5,642 | 1,882 | 3,446 | 847 | 2,159 |

| 83410 BUDOFF ALL39EXP | City of Lincoln, NE City of Lincoln Statement of Actual Expenditures By Fund & Organization As of June 30, 2013 | | | | | |
|--|---|-------------------|-------------------|-------------------|-------------------|-------------------|
| | 2012-13 Y-T-D | 2011-12 Actual | 2010-11 Actual | 2009-10 Actual | 2008-09 Actual | 2007-08 Actual |
| 00550 EMS Enterprise | | | | | | |
| 05 Fire & Rescue | | | | | | |
| 12 Other Services & Charges | | | | | | |
| 5924 Rent of Machinery & Equip | | 4,500 | 2,250 | 1,125 | | |
| 5952 Advertising/Media Serv | 36 | | 16 | | 17 | 31 |
| 5955 Central Services 5961 Education & Training | 65,591 | 52,417 | 44,946 | 45,290 | 40,934 | 40,197 |
| 5973 Memberships & Subscriptions | 908 | 778 | 796 | 596 | 407 | 153 |
| 5977 Fees/Licenses/Titles/Permits | 2,304 | 837 | 837 | 1,143 | 1,048 | 764 |
| 5980 Reimb To General Fund | 10, 330 | | | 2010 | | 116 |
| 5996 Credit Card/Bank Fees | 18,330 2,571 | 24,373 | 18,397 | 20,070 | 29,805 | 24,373 |
| | 2,5/1 | | | | | |
| 12 Other Services & Charges | 613,771 | 489,986 | 509,460 | 514,058 | 564,693 | 550,531 |
| 13 Capital Outlay - Equipment | | | | | | |
| 6064 Cars & Trucks | 46,544 | 328,418 | | | | |
| 6069 Data Processing Equipment | 10,011 | 9,785 | 39,019 | 8,137 | | |
| 6072 Furniture & Fixtures | | 148 | 55,019 | 483 | | |
| 6076 Miscellaneous Equipment | 77,384 | | 4,408 | 103 | | |
| 6078 Office Equipment | | 5,109 | 1,100 | 330 | 71 | |
| 13 Capital Outlay - Equipment | 123,928 | 343,460 | 43,427 | 8,950 | 71 | |
| 14 Capital Outlay - Improvements | | | | | | |
| 6132 Buildings | | 113,878 | | | | |
| 14 Capital Outlay - Improvements | | 113,878 | | | | |
| 15 Debt Service | | | | | | |
| 6233 Bd Trustee Pmt-Serv Chg | 276 | | | | 1 500 | 1 005 |
| 6238 Lease Principal | 92,544 | 95,436 | | | 1,500 195,000 | 1,295 |
| 6239 Lease Interest | 8,166 | 5,524 | | | 4,121 | 185,000 11,899 |
| 7805 Interest to General Fund | 815 | 894 | 14,695 | 47,504 | 87,563 | 74,878 |
| 15 Debt Service | 101,801 | 101,854 | 14,695 | 47,504 | 288,184 | 273,072 |
| 05 Fire & Rescue | 3,625,781 | 4,221,855 | 3,724,769 | 3,743,620 | 3,815,336 | 3,705,068 |
| 0550 EMS Enterprise | | | | | | |

83410 BL

00550 EMS Enterprise

3,625,781 4,221,855 3,724,769 3,743,620 3,815,336 3,705,068

33410 City of Lincoln, NE 1 **3UDOFF** City of Lincoln 06/06/13 ALL39REV Statement of Actual Revenues 11:30:11 By Fund & Organization As of June 30, 2013 2012-13 2011-12 2010-11 2009-10 2008-09 2007-08 Y-T-D Actual Actual Actual Actual Actual -----------------00010 General 05 Fire & Rescue 17 Transfer In 9140 Cash Transfers In 8,245------17 Transfer In 8,245-38 Intergovernmental Revenue 3304 State/Federal Aid -Operating 2,700-6,704-38 Intergovernmental Revenue 2,700-6,704-43 Reimbursement For Services 3704 Fire Protection Agreement 66.988-121,455-709-664 -659-33,992-3711 Reimb. For Services 665-2,842-1,604-4,003------43 Reimbursement For Services 67,653-709- 664-124,297-2,263-37,995-47 Miscellaneous 4030 Miscellaneous (Non-Taxable) 21-254-115-1,010-88-6,915-4042 Damage To Property 7,950-2,530-65,000-677-4101 Refunds - Prior Year 719-1,670-5,467-86-306-4112 Misc. Commissions 860-808-4159 Insurance Reimbursement 2,102-2,101-380-523-47 Miscellaneous 5,081-15,773-68,743-1,476-611-7,898-48 Sale Of Assets 4202 Sale Of Equipment 31-41,884-2,039-1,570-16.233-4203 Sale Of Other Assets 10,714-125-48 Sale Of Assets 31-52,598-2,164-1,570-16,233-05 Fire & Rescue 75,465-200.913- 71,616-8,844-4,444-62,126-00010 General 75,465- 200,913- 71,616- 8,844- 4,444-62,126-

| 13410 MDOFF ALL39REV | City of City Statement o By Fund As of | 2 06/06/13 11:30:11 | | | | |
|--------------------------------|--|---------------------------|-------------------|-------------------|-------------------|-------------------|
| | 2012-13 Y-T-D | 2011-12 Actual | 2010-11 Actual | 2009-10 Actual | 2008-09 Actual | 2007-08 Actual |
|)0030 Donations | | | | | | |
| 05 Fire & Rescue | | | | | | |
| 17 Transfer In | | | | | | |
| 9140 Cash Transfers In | 4,000- | | | | | |
| | | | | | | |
| 17 Transfer In | 4,000- | | | | | |
| | | | | | | |
| 38 Intergovernmental Revenue | | | | | | |
| 3317 Miscellaneous Grant | 6,500- | | | | | |
| 38 Intergovernmental Revenue | | | | | | |
| 50 Intergovernmentar Revenue | 6,500- | | | | | |
| 39 Interest Income | | | | | | |
| 3403 Idle Fund Earned Interest | 187- | 657- | 1 (10 | 0.054 | | |
| | | 65/- | 1,410- | | 1,813- | 1,388- |
| 39 Interest Income | 187- | 657- | 1,410- | 2,254- | | 1,388- |
| 43 Reimbursement For Services | | | | | | |
| 3711 Reimb. For Services | 2,845- | | | 3,639- | 11,340- | 10,361- |
| | | | | | 11,340- | 10,361- |
| 43 Reimbursement For Services | 2,845- | | | 3,639- | 11,340- | 10,361- |
| | ÷. | | | 5,005 | 11,510 | 10,501 |
| 46 Donations | | | | | | |
| 4301 Donations | 23,399- | 3,569- | 4,445- | 2,805- | 7,778- | 2,875- |
| 16 Devel- | | | | | | |
| 46 Donations | 23,399- | 3,569- | 4,445- | 2,805- | 7,778- | 2,875- |
| 47 Miscellaneous | | | | | | |
| 4101 Refunds - Prior Year | 680- | | | | | |
| 4165 CPR Training | 680- | | 50- | | | |
| | | | | | | |
| 47 Miscellaneous | 680- | | 50- | | | |
| | | | 50 | | | |
| | | | | | | |
| 05 Fire & Rescue | 37,611- | 4,226- | 5,905- | 8,698- | 20,931- | 14,624- |
| | | | | | | |
| 00020 B | | | | | | |
| 00030 Donations | 37,611- | 4,226- | 5,905- | 8,698- | 20,931- | 14,624- |
| | | | | | | |

| B3410 BUDOFF ALL39REV | City o: City Statement o By Fund As of | 3 06/06/13 11:30:11 | | | | |
|---|--|---------------------------|-------------------|-------------------|-------------------|-------------------|
| | 2012-13 Y-T-D | 2011-12 Actual | 2010-11 Actual | 2009-10 Actual | 2008-09 Actual | 2007-08 Actual |
| 00185 Grants In Aid | | | | | | |
| 05 Fire & Rescue 17 Transfer In | | | | | | |
| 9140 Cash Transfers In 9150 Intrafund Transfers In | | | 167,666- | | 1,605- | 59,421- |
| 17 Transfer In | | | 167,666- | | 1,605- | 59,421- |
| 38 Intergovernmental Revenue 3304 State/Federal Aid -Operating | 1,267,481- | 1,924,160- | 716,960- | 1,876,534- | 1,469,293- | 1,212,986- |
| 38 Intergovernmental Revenue | 1,267,481- | 1,924,160- | 716,960- | 1,876,534- | 1,469,293- | 1,212,986- |
| 47 Miscellaneous | | | | | | |
| 4101 Refunds - Prior Year | | 50- | | | | |
| 47 Miscellaneous | | 50- | | | | |
| 05 Fire & Rescue | 1,267,481- | 1,924,210- | 884,626- | 1,876,534- | 1,470,898- | 1,272,407- |
| 00185 Grants In Aid | 1,267,481- | 1,924,210- | 884,626- | 1,876,534- | 1,470,898- | 1,272,407- |

| 33410 3UDOFF ALL39REV | City Statement o By Fund | City of Lincoln, NE City of Lincoln Statement of Actual Revenues By Fund & Organization As of June 30, 2013 | | | | 4 06/06/13 11:30:11 |
|------------------------------------|--------------------------------|---|-------------------|-------------------|-------------------|---------------------------|
| | 2012-13 Y-T-D | 2011-12 Actual | 2010-11 Actual | 2009-10 Actual | 2008-09 Actual | 2007-08 Actual |
| 00550 EMS Enterprise | | | | | | |
| 05 Fire & Rescue 17 Transfer In | | | | | | |
| 9140 Cash Transfers In | 8,403- | | 84,147- | | | |
| 17 Transfer In | 8,403- | | 84,147- | | | |
| 39 Interest Income | | | | | | |
| 7011 Idle Fund Earned Interest | 2,518- | 2,186- | | | | |
| 39 Interest Income | 2,518- | 2,186- | | | | |
| 43 Reimbursement For Services | | | | | | |
| 3702 Misc. County Reimb. | 53,585- | 95,405- | 102,692- | 93,125- | 60,000- | |
| 3711 Reimb. For Services | 4,313,452- | 3,945,247- | 4,335,755- | 4,169,017- | 4,163,780- | 3,568,051- |
| 3745 Bad Debt Collections | 65,974- | 11,433- | 16,296- | 47,497- | 71,354- | 65,095- |
| 43 Reimbursement For Services | 4,433,011- | 4,052,085- | 4,454,743- | 4,309,639- | 4,295,134- | 3,633,146- |
| 47 Miscellaneous | | | | | | |
| 4101 Refunds - Prior Year | | 199- | 61- | | | |
| 4159 Insurance Reimbursement | 1,493- | 10,651- | 22,812- | | 139- | |
| 47 Miscellaneous | 1,493- | 10,850- | 22,873- | | 1.39- | |
| 48 Sale Of Assets | | | | | | |
| 4202 Sale Of Equipment | 8,148- | 10,194- | | | | |
| 48 Sale Of Assets | 8,148- | 10,194- | | | | |
| 05 Fire & Rescue | 4,453,573- | 4,075,315- | 4,561,763- | 4,309,639- | 4,295,273- | 3,633,146- |
| 00550 EMS Enterprise | 4,453,573- | 4,075,315- | 4,561,763- | 4,309,639- | 4,295,273- | 3,633,146- |

83410 BUDOFF ALL39REV

City of Lincoln, NE City of Lincoln Statement of Actual Revenues By Fund & Organization As of June 30, 2013

1 06/06/13 11:26:34

| | 2012-13 Y-T-D | 2011-12 Actual | 2010-11 Actual | 2009-10 Actual | 2008-09 Actual | 2007-08 Actual |
|--|------------------|-------------------|-------------------|-------------------|--|---------------------|
| 00010 General | | | | | | |
| 04 Police 38 Intergovernmental Revenue | | | | | | |
| 3315 Reimb. for BJA Grant | | | | | | |
| 3325 LPS Share-Resource Officer | 53,089- | 185,681- | 406,694- | 76,352- | 16,439- 192,664- | 89,060- 120,000- |
| 38 Intergovernmental Revenue | 53,089- | 185,681- | 406,694- | 76,352- | 209,103- | 209,060- |
| 43 Reimbursement For Services | | | | | | |
| 3711 Reimb. For Services | | 130- | 40- | 20- | 20- | |
| 3742 Police Dept Records Charges | 52,806- | 79,095- | 76,812- | 69,614- | 87,371- | 97,601- |
| 3742.01 LPD Accident Reports | 87,615- | | | | 41 33 4477 • 541 655 56 7446 44 | |
| 43 Reimbursement For Services | 140,421- | 79,225- | 76,852- | 69,634- | 87,391- | 97,601- |
| 46 Donations | | | | | | |
| 4301 Donations | | 261- | | | | |
| 46 Donations | | 261- | | | | |
| 47 Miscellaneous | | | | | | |
| 4030 Miscellaneous (Non-Taxable) | | | | 2,692- | | |
| 4040 Unclaimed Autos | 9,553- | 6,160 | 46,297- | 18,550- | 26,631- | 14,517- |
| 4041 Unclaimed Property | 33,028- | 35,094- | 38,838- | 49,862- | 37,309- | 34,222- |
| 4100 Refunds - Current Year 4101 Refunds - Prior Year | | 1,424- | | | 3,637- | 158- |
| 4162 Misc. Reimbursement | 9,801- | 14,364- | 3,673- | 24,205- | 2,604- | 1,555- 25- |
| 47 Miscellaneous | 52,382- | 44,722- | 88,808- | 95,309- | 70,181- | 50,477- |
| 04 Police | 245,892- | 309,889- | 572,354- | 241,295- | 366,675- | 357,138- |
| | | | | | | |
| 00010 General | 245,892- | 309,889- | 572,354- | 241,295- | 366,675- | 357,138- |

| 83410 BUDOFF ALL39REV | City of Lincoln, NE City of Lincoln Statement of Actual Revenues By Fund & Organization As of June 30, 2013 2012-13 2011-12 2010-11 2000 10 2000 00 | | | | | | |
|--------------------------------|--|-------------------|-------------------|-------------------|-------------------|-------------------|--|
| | 2012-13 Y-T-D | 2011-12 Actual | 2010-11 Actual | 2009-10 Actual | 2008-09 Actual | 2007-08 Actual | |
| 00030 Donations | | | | | | | |
| 04 Police 17 Transfer In | | | | | | | |
| 9140 Cash Transfers In | | | 2,692- | | | 5,000- | |
| 17 Transfer In | | | 2,692- | | | 5,000- | |
| 39 Interest Income | | | | | | | |
| 3403 Idle Fund Earned Interest | 3,135- | 9,371- | 15,149- | 21,906- | 39,988- | 14,431- | |
| 39 Interest Income | 3,135- | 9,371- | 15,149- | 21,906- | 39,988- | 14,431- | |
| 46 Donations | | | | | | | |
| 4301 Donations | 41,965- | 220,980- | 138,488- | 103,464- | 172,318- | 18,357- | |
| 46 Donations | 41,965- | 220,980- | 138,488- | 103,464- | 172,318- | 18,357- | |
| 47 Miscellaneous | | | | | | | |
| 4101 Refunds - Prior Year | 35- | | | ***** | | | |
| 47 Miscellaneous | 35- | | | | | | |
| | | | | | | | |
| 04 Police | 45,135- | 230,351- | 156,329- | 125,370- | 212,306- | 37,788- | |
| 00030 Donations | | | | | | | |
| | 45,135- | 230,351- | 156,329- | 125,370- | 212,306- | 37,788- | |

| 83410 BUDOFF ALL3 9REV | | City o: City Statement o By Fund As of | | 3 06/06/13 11:26:34 | | | |
|------------------------------|--------------------------------------|--|-------------------|---------------------------|-------------------|-------------------|-------------------|
| | | 2012-13 Y-T-D | 2011-12 Actual | 2010-11 Actual | 2009-10 Actual | 2008-09 Actual | 2007-08 Actual |
| 00155 911 Communication | | | | | | | |
| 04 Police 17 Transfer In | | | | | | | |
| 9120 Miscellaneous T | ransfers | | | | | | |
| 9130 City Operating | Subsidy | | 2,421,415- | 2,198,335- | 2,163,999- | 1,912,582- | 167,000- |
| 9150 Intrafund Trans | fers In | | 195,851- | 2,100,000- | 2,103,999- | 1,912,582- | 1,760,963- |
| 17 Transfer In | | | 2,617,266- | 2,198,335- | 2,163,999- | 1,912,582- | 1,927,963- |
| 37 Permits & Fees | | | | | | | |
| 3220 Registration Fe | es | 1,500- | | | | | |
| | rcharge-from PSC | -, | | | 43,012- | | 15,082- |
| | rcharge-Windstream | 637,743- | 949,752- | 991,885- | 1,044,978- | 1,087,227- | 1,131,165- |
| | rcharge-NT & T | 8,913- | 11,468- | | | 26,963- | 47,755- |
| | rcharge-Time Warner rcharge-Misc. | 199,941- | 216,294- | 204,043- | 192,645- | 168,374- | 136,271- |
| 5214.05 511 SU | charge-Misc. | 49,595- | 35,227- | 41,492- | 44,331- | 25,119- | 12,114- |
| 37 Permits & Fees | | 897,692- | 1,212,741- | 1,237,420- | 1,324,966- | 1,307,683- | 1,342,387- |
| 38 Intergovernmental | | | | | | | |
| 3303 FEMA Reimbursem | | | | | 521- | | |
| 3304 State/Federal A | id -Operating | | | 7,350- | 9,833- | | |
| 3336 Co Sh. Of Commu | nications | 294,317- | 150,371- | 144,597- | 140,421- | 131,876- | 123,767- |
| 3380 State/Federal A | id -Capital | 345,787- | 289,798- | 47,817- | | | 75,963- |
| 38 Intergovernmental | Revenue | 640,104- | 440,169- | 199,764- | 150,775- | 131,876- | 199,730- |
| 39 Interest Income | | | | | | | |
| 3403 Idle Fund Earne | d Interest | 3,055- | 3,396- | 2,371- | 3,328- | 7,071- | 431- |
| 39 Interest Income | | 3,055- | 3,396- | 2,371- | 3,328- | 7,071- | 431- |
| 43 Reimbursement For | | | | | | | |
| 3702 Misc. County Re. | | | | | 1,472- | | |
| 3711 Reimb. For Serv | ices | | 250- | | | 108 | |
| 43 Reimbursement For | Services | | 250- | | 1,472- | 108 | |
| 46 Donations | | | | | | | |
| 4301 Donations | | | | | | 300- | |
| 4320 Non-Governmenta | l Grants | | | | 2,300- | 300- | |
| 46 Donations | | | | | 2,300- | 300- | |
| 47 Miscellaneous | | | | | | | |
| 4100 Refunds - Curren | nt Year | | | | | | |
| | | | | 65- | | | |
| 4101 Refunds - Prior | Year | 26- | 9,462- | 11,135- | 235- | 1,010- | 2,179- |

| 33410 SUDOFF ALL39REV | City Statement By Fund | f Lincoln, NE of Lincoln of Actual Revenue & Organization June 30, 2013 | es | | | 4 06/06/13 11:26:34 |
|--|------------------------------|---|-------------------|-------------------|-------------------|---------------------------|
| | 2012-13 Y-T-D | 2011-12 Actual | 2010-11 Actual | 2009-10 Actual | 2008-09 Actual | 2007-08 Actual |
| 00155 911 Communication 04 Police 47 Miscellaneous | | | | | ************* | |
| 47 Miscellaneous | 26- | 9,462- | 11,200- | 235- | 1,010- | 2,179- |
| 48 Sale Of Assets 4202 Sale Of Equipment 48 Sale Of Assets | | | 1,000- | | | |
| 45 Sale OL ASSels | | | 1,000- | | | |
| 04 Police | 1,540,877- | 4,283,284- | 3,650,090- | 3,647,075- | 3,360,414- | 3,472,690- |
| 00155 911 Communication | 1,540,877- | 4,283,284- | 3,650,090- | 3,647,075- | 3,360,414- | 3,472,690- |

| 83410 BUDOFF ALL39REV | City Statement o By Fund | f Lincoln, NE of Lincoln of Actual Revenue & Organization June 30, 2013 | 25 | | | 5 06/06/13 11:26:34 |
|---|--------------------------------|---|-------------------|-------------------|-------------------|---------------------------|
| | 2012-13 Y-T-D | 2011-12 Actual | 2010-11 Actual | 2009-10 Actual | 2008-09 Actual | 2007-08 Actual |
| 00185 Grants In Aid 04 Police 17 Transfer In | | | | | | |
| 9140 Cash Transfers In | | 150,000- | 130,997- | 125,000- | 95,193- | 201,727- |
| 17 Transfer In | | 150,000- | 130,997- | 125,000- | 95,193- | 201,727- |
| 38 Intergovernmental Revenue 3304 State/Federal Aid -Operating | 1,582,229- | 1,900,783- | 2,556,907- | 955,473- | 1,955,478- | 1,267,871- |
| 38 Intergovernmental Revenue | 1,582,229- | 1,900,783- | 2,556,907- | 955,473- | 1,955,478- | 1,267,871- |
| 47 Miscellaneous 4101 Refunds - Prior Year | | | | | | |
| stor kerdings - Frior lear | 306- | 87- | | 148- | | |
| 47 Miscellaneous | 306- | 87- | | 148- | | |
| 04 Police | 1,582,535- | 2,050,870- | 2,687,904- | 1,080,621- | 2,050,671- | 1,469,598- |
| 00185 Grants In Aid | 1,582,535- | 2,050,870- | 2,687,904- | 1,080,621- | 2,050,671- | 1,469,598- |

| 83410 BUDOFF ALI.39REV | City Statement c By Fund | City of Lincoln, NE City of Lincoln Statement of Actual Revenues By Fund & Organization As of June 30, 2013 | | | | 6 06/06/13 11:26:34 |
|--|--------------------------------|---|-------------------|-------------------|--------------------|---------------------------|
| | 2012-13 Y-T-D | 2011-12 Actual | 2010-11 Actual | 2009-10 Actual | 2008-09 Actual | 2007-08 Actual |
| 00655 Radio Maintenance | | | | | | |
| 04 Police 38 Intergovernmental Revenue | | | | | | |
| 3303 FEMA Reimbursements | | | | 5.72 | | |
| | | | | 345- | | |
| 38 Intergovernmental Revenue | | | | 345- | | |
| 39 Interest Income | | | | | | |
| 7011 Idle Fund Earned Interest | 1,206- | 1,910- | 1.359- | 10 000 | 5 4 4 6 | |
| | | 1,910- | T'223 | 10,929- | 5,106- | 1,642- |
| 39 Interest Income | 1,206- | 1,910- | 1,359- | 10,929- | 5,106- | 1,642- |
| 41 Rental Income | | | | | | |
| 3505.01 Western Wireless-911 | 28,315- | 31,483- | 30.272- | 29,108- | 05 801 | |
| 3505.06 AT & T-911 Tower | 28,102- | 31,286- | 30,083- | 28,926- | 25,721- 25,547- | 26,999- 24,564- |
| di Dembal Tanan | | | | | | |
| 41 Rental Income | 56,417- | 62,769- | 60,355- | 58,034- | 51,268- | 51,563- |
| 47 Miscellaneous | | | | | | |
| 4042 Damage To Property | | | | | 4,178- | |
| 4054 Radio Batt. Sales-NonTax | 13,818- | 7,887- | 14,463- | 10,313- | 9,431- | 9,991- |
| 4055 Misc. Radio Parts-NonTax 4056 Radio Sales-NonTax | 13,660- | 31,552- | 17,685- | 34,641- | 116,607- | 39,478- |
| 4101 Refunds - Prior Year | 9,158- | 28,260- | 105,495- | 56,572- | 101,959- | 50,967- |
| 4162 Misc. Reimburgement | 152- | | 3,180- | 2 - | | |
| 4163 Radio Maint. Contracts | 344,259- | 58- 339,726- | 340 043 | 200 660 | 100 000 | |
| | 544,255- | | 348,943- | 329,660- | 401,083- | 274,263- |
| 47 Miscellaneous | 381,047- | 407,483- | 489,766- | 431,188- | 633,258- | 374,699- |
| 55 Intra-Governmental (GASB 34) | | | | | | |
| 4416 Radio Battery Sales-Non Tax | 8.753- | 10 100 | | | | |
| 4417 Misc Radio Parts-Non Tax | 8,753- 50,068- | 13,107- | 22,640- | 15,773- | 14,634- | 22,332- |
| 4418 Radio Sales-Non Tax | 50,088- | 99,338- 28,315- | 77,376- 6,968- | 35,968- | 81,677- | 73,114- |
| 4419 Misc Reimbursements | 268- | 20,315- | 0,300- | 263,702- | 891,594- | 272,668- |
| 4420 Radio Maintenance Contracts | 532,184- | 507,789- | 452,667- | 473,597- | 462,611- | 502,830- |
| 55 Intra-Governmental (GASB 34) | | | | | | |
| 55 Incla-Governmental (GASE 34) | 591,273- | 648,628- | 559,651- | 789,040- | 1,450,516- | 870,944- |
| 04 Police | 1,029,943- | 1,120,790- | 1,111,131- | 1,289,536- | 2,140,148- | 1,298,848- |
| 00655 Radio Maintenance | 1,029,943- | 1,120,790- | 1,111,131- | 1,289,536- | 2,140,148- | 1,298,848- |
| | | | | | | |

| 83410 BUDOFF ALE39REV | City Statement o By Fund | E Lincoln, NE of Lincoln of Actual Revenue & Organization June 30, 2013 | s | | | 7 06/06/13 11:26:34 |
|---|--------------------------------|---|-------------------|-------------------|-------------------|---------------------------|
| | 2012-13 Y-T-D | 2011-12 Actual | 2010-11 Actual | 2009-10 Actual | 2008-09 Actual | 2007-08 Actual |
| 00660 Police Garage | | | | | | |
| 04 Police | | | | | | |
| 17 Transfer In 9140 Cash Transfers In | | | | | | |
| 5140 Cash fransfers in | | | 10,000- | | | 33,333- |
| 17 Transfer In | | | 10,000- | | | 33,333- |
| 39 Interest Income | | | | | | |
| 7011 Idle Fund Earned Interest | 8,257- | 24,206- | 36,847- | 46,990- | 49,263- | 49,761- |
| 39 Interest Income | 8,257- | 24,206- | 36,847- | 46,990- | 49,263- | 49,761- |
| 43 Reimbursement For Services | | | | | | |
| 3735 Repair Of Vehicles | 85,334- | 40,474- | 16,399- | 48,507- | 30,573- | 32,665- |
| 43 Reimbursement For Services | 85,334- | 40,474- | 16,399- | 48,507- | 30,573- | 32,665- |
| 47 Miscellaneous | | | | | | |
| 4030 Miscellaneous (Non-Taxable) | | | | | 370- | 489- |
| 4042 Damage To Property | 68,746- | 48,519- | 63,277- | 84,991- | 43,407- | 18,162- |
| 4043 Mileage | 254,349- | 212,079- | 267,926- | 311,031- | 346,490- | 321,889- |
| 4044 Vehicle Replacement | 9,461- | 65,754- | | 102,846- | | 322,000 |
| 4046 Scrap Sales | 2,281- | 1,983- | 1,991- | 1,239- | 3,288- | |
| 4100 Refunds - Current Year | 1,493- | 649- | 547- | 893- | 2,169- | 69- |
| 4101 Refunds - Prior Year 4112 Misc. Commissions | | 88- | 5- | 60- | | |
| 47 Miscellaneous | 336,330- | 329,072- | 333,746- | 501,060- | 395,724- | 340,609- |
| 48 Sale Of Assets | | | | | | |
| 7100 Gain On Disp. Of Assets | 80,373- | 134,806- | 79,963- | 11,087- | 56,949- | 59,635- |
| 48 Sale Of Assets | 80,373- | 134,806- | 79,963- | 11,087- | 56,949- | 59,635- |
| 55 Intra-Governmental (GASB 34) | | | | | | |
| 4406 Repair Of Vehicles | 65,628- | 122,133- | 86,759- | 91,315- | 69,219- | 61,232- |
| 4413 Mileage | 1,924,841- | 2,439,024- | 2,178,982- | 2,092,359- | 2,122,488- | 1,969,634- |
| 4414 Vehicle Replacement | 1,123,278- | 1,290,291- | 1,155,498- | 994,062- | 718,936- | 703,347- |
| 55 Intra-Governmental (GASB 34) | 3,113,747- | 3,851,448- | 3,421,239- | 3,177,736- | 2,910,643- | 2,734,213- |
| 04 Police | 3,624,041- | 4,380,006- | 3,898,194- | 3,785,380- | 3,443,152- | 3,250,216- |
| 00660 Police Garage | 3,624,041- | 4,380,006- | 3,898,194- | 3,785,380- | 3,443,152- | 3,250,216- |

| | EXHIBIT | |
|----------|---------|---|
| tabbies" | D | |
| - | | - |

City-County Consolidation Taskforce

June 14, 2103 Meeting

Attached please find copies of the following Public Safety Interlocals:

- Civil Defense
- Communications Center (911)
- Correctional Facilities

Interlocal Agreement Civil Defense Agency

THIS AGREEMENT, made and entered into by and between the County of Lancaster, Nebraska, hereinafter called the "County," and the City of Lincoln, Nebraska, a municipal corporation, hereinafter called the "City."

WITNESSETH:

WHEREAS, the Interlocal Cooperation Act, Chapter 13, Article 8, R.R.S. Neb. (1943), permits units of local government of the State of Nebraska to cooperate with one another for the purpose of jointly exercising governmental authority and responsibility which they share in common; and

WHEREAS, pursuant to Lincoln Municipal Code, Chapter 4.44, the County and the City have operated a joint Civil Defense Agency in accordance with Chapter 81, Article 8, R.R.S. Neb. (1943) which has been administered as an agency of the City of Lincoln; and

WHEREAS, the City and County are presently agreeable to the transfer of the performance of all Civil Defense functions within the City and County from City administration to County administration, pursuant to the Nebraska Disaster and Civil Defense Art of 1973, Chapter 81, Article 8 (Reissue 1987), and the Lincoln Municipal Code, Chapter 4.44.

NOW, THEREFORE, it is mutually agreed by and between the parties as follows:

1. Transfer of Agency. The City and County do hereby agree to the transfer of the Lincoln-Lancaster County Civil Defense Agency, hereinafter referred to as "Agency," from City administration to County administration. Said Agency shall be under the administrative control of the County, and shall have the duty and responsibility of providing all civil defense functions for the City of Lincoln and Lancaster County pursuant to the above-mentioned Act.

2. Civil Defense Director. The County and City hereby agree to hire a Civil Defense Director for the above Agency, who shall be a full-time employee in the classified service of the County, to be appointed by the County Board of Commissioners and confirmed by the City Council and the Mayor. The Civil Defense Director is also designated as Emergency Services Coordinator.

3. Duties of Civil Defense Director. The Civil Defense Director shall be the director of the Lincoln-Lancaster County Civil Defense Agency and shall perform all duties of such office, pursuant to state and local law, on behalf of the City of Lincoln and the County of Lancaster, subject to the direction and control of the County Board of Commissioners.

All existing County and City departments, officers, offices, commissions, boards, and agencies are encouraged to cooperate with and extend their services and facilities to the Director as the same shall be necessary.

4. **Staff Assistance.** The County and the City may approve, fund, and assign to the Civil Defense Director such administrative, professional, and clerical staff as may be necessary to provide assistance in the performance of the duties and responsibilities herein prescribed. The County and the City may further approve and fund such consultant or subcontracted services as may be necessary to accomplish said duties and responsibilities.

5. Transfer of Present Employees. It is hereby agreed that the present Civil Defense Director and Assistant Civil Defense Director shall become full-time employees in the unclassified service of the County. As employees in the unclassified service of the County, such persons shall be

Interlocal Agreement Civil Defense Agency

subject to the discharge and discipline by the Lancaster County Board. The employment dates of such employees shall be the date of employment by the City or County, whichever is earlier.

If on September 1, 1992, the transferred employees have participated in the City's retirement plan for at least five years, then all vested funds paid into the City's plan for such employees' benefit shall be frozen. Thereafter, such funds shall be subject to the City's ordinances, regulations, and practices. If the transferred employees have not participated in the City's plan for five years on September 1, 1992, then the employee's share shall be refunded and the City's portion shall be forfeited. All transferred employees shall thereafter participate in the retirement plan of the County on the same basis as all other County employees.

The transferred employees shall retain all vacation and sick leave accrued as of the date of this Agreement; provided, however, thereafter the use and accrual of such vacation and sick leave shall be governed by the rules of the County for persons in the unclassified service. All other terms and conditions of employment shall be governed by such rules or as determined by the Lancaster County Board.

6. Disposition of Clerical Staff. The clerical position presently in the Agency shall become a clerical position in the Emergency Communications Center, hereinafter called the "Center," which is under the administrative control of the City, and shall continue to serve both the Agency and the Center. The present employee in the position shall remain in the City's classified service and shall not be considered to be an employee of the County for any purpose. Fifty percent (50%) of the employee's salary and benefits shall be included in the Agency's annual budget and paid into the Emergency Communication Fund of the City. All personnel action involving this clerical staff shall be governed by and be made in accordance with the Personnel Rules of the City of Lincoln. The City agrees that the Agency Director and Assistant Director have authority to supervise and direct the Emergency Communication Center employee in the performance of his or her civil defense duties.

All future employees shall be employees of the County and shall be entitled to salary and benefits in accordance with the Personnel Rules of Lancaster County and any applicable collective bargaining agreement.

7. Advisory Defense Council. The Advisory Defense Council shall be constituted and shall perform the duties as provided in Lincoln Municipal C ode, Chapter 4.44. The Advisory Defense Council shall also provide an overview of the Agency's operation and serve in an advisory capacity to the County Board of Commissioners on all matters pertaining to the Agency's operation and personnel.

8. County-City Funding. Each year while this agreement is in effect, the County Board of Commissioners and the City Council shall each separately consider and approve or reject the regular operational budget submitted by the Civil Defense Director, through their normal budgetary procedures. After all non-local government funding, the County shall pay fifty-seven percent (57%) and the City pay forty-three percent (43%) of the operational budget so approved with the exception of capital expenditures, for which the County shall pay fifty percent (50%) and the City shall pay fifty percent (50%). The City shall administer the Agency's budget through August 12, 1992, after which time the County shall administer the Agency budget, and the City shall transfer the balance of funds of the Agency's current City budget to the County Treasurer. Thereafter, on or before the fifteenth (15th) day of January of each year, while this agreement shall be effective, the City shall transmit to

Interlocal Agreement Civil Defense Agency

the County its share of the current budget for the Agency, with adjustment made for any balance or deficit in the local government share of the previous budget. The Civil Defense Director shall also submit to the County and/or City such other financial reports as may be requested from time to time.

9. Federal and Other Funding. All federal funds received by the Agency for operational, capital expenditures or other use, and any funds received by the Agency from government sources other than County, City, State, or Federal, or from any non-governmental sources for like purposes, shall be deposited with the County Treasurer.

10. Personal Property Acquired. Personal property for the operation of the Agency shall be supplied as needed from current Agency property. Future personal property needs shall be met with funds provided through the funding process described in Paragraph 8 of this Agreement, the personal property shall be disposed of on the following basis: all personal property originally supplied solely by City or County shall revert to the supplier thereof; all property subsequently acquired shall be divided as nearly as possible on the basis of funds provided according to Paragraph 8 hereof.

11. Declaration of Emergency. A local disaster emergency may only be declared by the principal executive officer of each political subdivision pursuant to Neb. Rev. Stat. § 81-829.50 (Reissue 1987). Accordingly, local disaster emergencies may be declared by the Mayor or Acting Mayor if such disaster emergency is within the corporate boundaries of the City of Lincoln, and may be declared by the Chairman of the County Board of Commissioners if the emergency is outside of the corporate limits of the City of Lincoln.

12. Term of Agreement. This Agreement shall take effect on August 13, 1992, and shall remain in full force and effect until terminated in the manner hereinafter provided. The Agreement may be terminated by resolution of either the County Board of Commissioners or the City Council. Termination shall not be effective, unless by mutual agreement, until either ninety (90) days from the date of such resolution, or until the end of the then current budgetary year, whichever is later.

IN WITNESS WHEREOF, the County and the City have caused this Agreement to be executed by the duly authorized officers as of the date below indicated. (City Resolution A-75018; September 21, 1992: approved by County Board August 18, 1992: prior City Res. A-63884; May 23, 1977: prior County Res. 3179; May 25, 1977).

COMMUNICATIONS CENTER (AMENDED)

THIS AGREEMENT, made and entered into by and between the City of Lincoln, Nebraska, a municipal corporation hereinafter referred to as "City," and the County of Lancaster, Nebraska, a governmental subdivision of the State of Nebraska, hereinafter referred to as "County."

WHEREAS, the Interlocal Cooperation Act, <u>Neb</u>. <u>Rev</u>. <u>Stat</u>. §23-2201 et seq., provides that two or more public agencies may enter into agreement for the joint and cooperative exercise of powers, privileges, or authority capable of being exercised by either agency, and

WHEREAS, the City and County have previously entered into an interlocal agreement relating to the provision of a single communications center under the direction of one administrator and are presently desirous of amending said agreement.

NOW, THEREFORE, in consideration of the mutual covenants contained herein, it is agreed by and between the parties hereto as follows:

1. The Communications Center (hereinafter referred to as "Center") is hereby authorized to continue to serve the communications needs of all participating departments, including the Lincoln Police Department, Lincoln Fire & Rescue, Lancaster County Sheriff's Office, and those rural Fire/EMS agencies with membership in the Lancaster County Mutual Aid Association. It is agreed that such Center shall operate according to the following:

(a) Such Center shall be separate and apart from all participating departments, and shall be administratively assigned to the Finance Department of the City.

(b) The Center shall be under the direct supervision and control of an Emergency Communications Manager, hereinafter referred to as "Manager." Said Manager shall be an individual qualified in the field of communications. The Manager shall be chosen by the Mayor, from a list of at least three eligible candidates submitted by the user's committee. The Manager shall serve as a classified employee of the City and shall not serve as an employee of any participating department.

(c) The Center shall be staffed by qualified employees who shall be employees of the City, shall be responsible to the Manager, shall be paid by the City, and shall be subject to and governed by the same provisions which are applicable to other City employees.

(d) To aid in the establishment and maintenance of the Center, there shall be established a User's Committee, composed of the Lincoln Police Chief, the Lincoln Fire Chief, and the Lancaster County Sheriff, or their designated representatives who shall be voting members of the committee, each having one vote. Any other emergency service which enters into an agreement to participate in the Center may select a representative to serve as a non-voting member of the committee, provided, however, that any such non-voting member may be made a voting member by amendment to this agreement. Said committee shall provide the Center with input concerning the needs of the participating agencies for establishment of operational policies and procedures.

(e) All purchases of the center shall be made according to purchasing regulations of the City, and all monies in funds of said Center shall be handled by and through the City Treasurer of the City.

(f) All licenses and permits required for operation of the Center shall be obtained by the Manager in accordance with applicable laws and regulations.

(g) The Center shall include the physical premises where located, all communications equipment located therein, and all ancillary communications equipment, but shall not include the mobile radio equipment used by the participating agencies.

The duties of the Center shall include, but are not limited to the following:

3.

(a) Receipt and processing of calls for service from the public and User Agencies.

(b) All dispatching of the units and personnel of the participating agencies, and other participating emergency services;

(c) Monitoring and coordinating law enforcement, fire, and other emergency frequencies, as designated by the user's committee.

4. The parties hereto shall yearly appropriate the necessary funds for the operation of the Center. The cost of operating the Center shall be apportioned as follows:

(a) Lancaster County shall contribute 4% of the total operating budget as set by the Lincoln City Council.

(b) All other costs of operating the center shall be the responsibility of the City.

5. This agreement shall become effective immediately upon execution, shall remain in full force and effect for an indefinite period, and may be terminated by either party giving to the other party written notice of its intention to terminate. However, because of large costs and the many difficulties inherent in establishing a communications system of sufficient quality to meet the needs of the departments to be served by the Center, it is expressly agreed that the notice of termination provided for herein shall be given at least two years prior to the proposed date of termination. (City Resolution No. A-81778, adopted October 28, 2002; County Board executed November 12, 2002; prior City Resolution No. A-75309, adopted March 22, 1993; County Board executed April 6, 1993: City Resolution No. A-75008; adopted September 14, 1992; County Board executed September 29, 1992: City Resolution No. A-74965 adopted August 17, 1992: County Board executed September 8, 1992: City Resolution No. A-69109 adopted October 24, 1983: County Board executed October 4, 1983.)

This Agreement is entered into by and between the County of Lancaster, Nebraska, a political subdivision of the State of Nebraska, hereinafter referred to as "the County," and the City of Lincoln, Nebraska, a municipal corporation, hereinafter referred to as "the City".

WHEREAS, *Neb. Rev. Stat.* § 15-264 (Reissue 1997), provides that any city shall have the right to contract with any other governmental subdivision or agency, whether local, state or federal for the keeping of prisoners, either in a facility of the city or in a facility of the other governmental subdivision or agency. Payment shall be made as provided in any such agreement; and

WHEREAS, the County owns and maintains jail facilities located in the City of Lincoln, Nebraska; and

WHEREAS, the County and City are agreeable to housing City offenders in the County Correctional Facilities; and

WHEREAS, such an agreement is authorized by the Interlocal Cooperation Act, *Neb. Rev. Stat.* §§ 13-801 to 13-807 (Reissue 1997), and by *Neb. Rev. Stat.* § 47-306 (Reissue 2004).

NOW, THEREFORE, in consideration of the mutual covenants contained herein, the parties agree as follows:

1. Corrections Administration. The administration of all adult intake and correctional facilities, hereinafter collectively referred to as "Correctional Facilities" within the County shall be under the jurisdiction of the Lancaster County Board of Commissioners in its capacity as the Board of Corrections. Such Correctional Facilities shall be administered through the Department of Corrections. The administrative officer of the Department shall be the Director of Corrections who shall be qualified by education, training, and experience to perform the duties of such position and shall be appointed by the Board of Corrections. The Director of Corrections shall report to the Chair of the County Board and shall be subject to dismissal by the County Board in its capacity as the Board of Corrections.

2. Services to be Provided by the County to the City. The County shall:

(a) Assume the safekeeping, care, and sustenance, including necessary medical treatment, of the City offenders held in the Correctional Facilities, pursuant to the City's lawful authority. The parties agree that the City shall be responsible for the cost of medical services, (other than routine, on-site medical services), necessitated by injuries or wounds suffered during the course of apprehension or arrest of any offender by the Lincoln Police Department, in compliance with applicable state law. The parties further agree that on-going and/or follow-up medical treatment required as a result of injuries or wounds sustained during arrest or apprehension by the Lincoln Police Department, or any complications arising therefrom, shall remain the direct responsibility of the City. The County shall receive, examine, process, and pay such medical bills on behalf of the

City. The County shall bill the City for such costs on a monthly basis. Costs billed to the City pursuant to this provision shall not be included in the current fiscal year's expenditure budget for purposes of paragraph 4(c) hereinafter

(b) Transport City offenders to all areas outside the secure Correctional Facilities, including transfer to all court appearances, emergency and routine medical, optical, and dental treatment, and other authorized facilities within the City limits.

(c) Manage the Correctional Facilities in accordance with such rules as may be adopted from time to time by the Nebraska Jail Standards and the District Court of Lancaster County, Nebraska, in accordance with *Neb. Rev. Stat.* § 47-101 and § 47-201 (Reissue 2004). Be responsible for the administration of the Correctional Facilities so as to keep City offenders under proper discipline and control.

(d) Maintain its Correctional Facilities in a clean and sanitary condition. City offenders shall be provided with adequate and wholesome food. Juveniles shall be segregated from adults, and males and females shall be properly housed. City offenders shall not be allowed special privileges or improper liberties, nor will they be subject to corporal punishment, cruel or inhumane treatment, or abuse. City offenders who violate the rules of the Correctional Facilities may be disciplined as appropriate, in the same manner and to the same extent as County offenders. No offenders shall be discriminated against because of race, color, disability, religion, sex, age, or national origin, in any manner relating to his or her custody.

(e) Ensure that mail privileges will be the same for City and County offenders.

(f) Protect and accurately account for all personal effects and belongings of the City offenders.

(g) Employ or utilize City offenders to the same extent and in the same manner as County offenders.

(h) Permit proper City law enforcement officials to see all City offenders in custody.

The Director of Corrections may make such further rules and regulations, subject to approval by the Board of Corrections, as will assist in carrying out of the terms of this Agreement, provided that no such rule or regulation violates the terms of this Agreement or any laws of the State of Nebraska.

3. Definition of City Offenders. For purposes of this Agreement, a person shall constitute a City offender if:

(a) The arrest of such offender is made by an officer of the Lincoln Police Department and the offender is charged with a violation or violations of the Lincoln Municipal Code; or

(b) The offender is sentenced to the Corrections Department by any court to satisfy a sentence (consisting of a term of days or fine or both) for a violation or violations of the Lincoln Municipal Code.

If such arrest or sentence is based upon a violation or violations of the Nebraska State Statutes, in addition to the Lincoln Municipal Code, the offender will be considered a County offender. If the offender was originally arrested for or charged with a violation or violations of the Nebraska State Statutes, but such charges are thereafter filed as or amended to charges under the Lincoln Municipal Code, then such offender shall thereafter be considered a City offender.

4. Funding; Budget Review. In consideration of the safe-keeping, care, sustenance, and transport provided by the County, the City shall pay the County the following:

(a) An annual fee of \$30,000 for transport of City prisoners. This fee shall be invoiced at the beginning of each County fiscal year to the City of Lincoln. This payment shall be made annually until such time as the County discontinues the transport functions involving City offenders.

(b) Payment of the below housing rate for all City days served in each County fiscal year period.

(c) The daily housing rate shall be calculated, following approval of the Corrections Department's current fiscal year budget, as follows:

The current fiscal year's expenditure budget, plus applicable depreciation of equipment purchased in FY91 and FY92, divided by the anticipated average daily population for the current year, divided by the number of days in the fiscal year.

This daily housing rate shall be applied to the number of total days served by City offenders, in quarter-day increments, on a monthly basis. Invoices shall be submitted to the Finance Director of the City of Lincoln each month for the previous month, and shall include: a statement identifying each City offender, the period of their incarceration, and the length of stay in quarter-day increments. The invoices shall be paid by the City to the County following verification and approval thereof by the Finance Director of the City.

Considering that the above calculation is based on estimated amounts, a further accounting of the housing rate shall be completed following the end of the fiscal year when all figures involved have been actualized. The actualized daily housing rate shall be calculated as follows:

The Corrections Department's fiscal year's total actual expenditures, plus applicable depreciation of equipment purchased in FY91 and FY92, divided by the actual average daily population for the fiscal year period, divided by the number of days in the fiscal year.

If the actualized rate is greater than the estimated rate charged to the City during the year, an adjustment will be made by invoicing the City for the difference applied to the total number of City days served during the period.

If the actualized rate is less than the rate charged during the year, the City will receive a credit equal to the difference between the rates, applied to the total number of City days served. This amount will be credited against charges owed by the City on future monthly housing invoices.

If at the end of the County's fiscal year the total number of City days served is below 13,500, the City and County will renegotiate a housing rate for the following year.

For purposes of this section, time in custody shall be computed from the time in which the book-in process begins until the time in which the offender is released or their status as a City offender ends. The term "quarter day" shall mean a period of six (6) hours.

(d) The County hereby agrees that the City shall be afforded an opportunity to review the County's proposed budget for the Department of Corrections each year. Recommendations by the City shall be taken into consideration upon final approval of the budget.

5. Personal Property Acquired. Personal property for the operation of the Department of Corrections shall be supplied as needed from the current Corrections Department of the County. Future personal property needs shall be identified in the expenditure budget and met with funds supplied through the funding process described in Paragraph 4 of this Agreement. If this Agreement is terminated, said personal property shall be disposed of on the following basis: All personal property originally supplied by either the City or County shall revert to the respective supplier thereof; all property subsequently acquired shall be divided as nearly as possible on the basis of funds provided according to Paragraph 4.

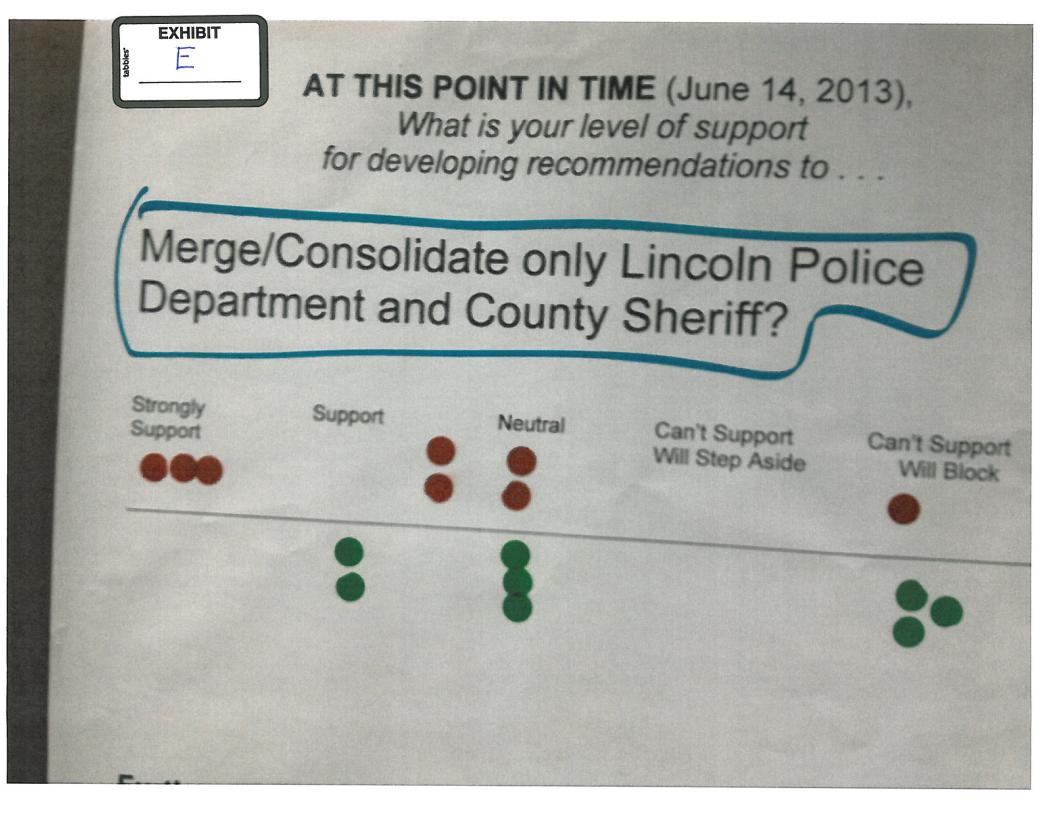
6. Liability. The County shall save and hold harmless the City from all losses, claims, and damages arising out of the negligent acts or omissions of the County, its agents or employees in the performance of this Agreement. Likewise, the City shall save and hold harmless the County from all losses, claims, and damages arising out of the negligent acts or omissions of the City, its agents or employees in the performance of this Agreement. It is understood and agreed, however, that liability resulting from a violation of the civil rights of City offenders, as defined by 42 U.S.C. 1983, caused by the acts of an individual, shall be the responsibility of that individual, and when provided by law, the party by which the individual is employed.

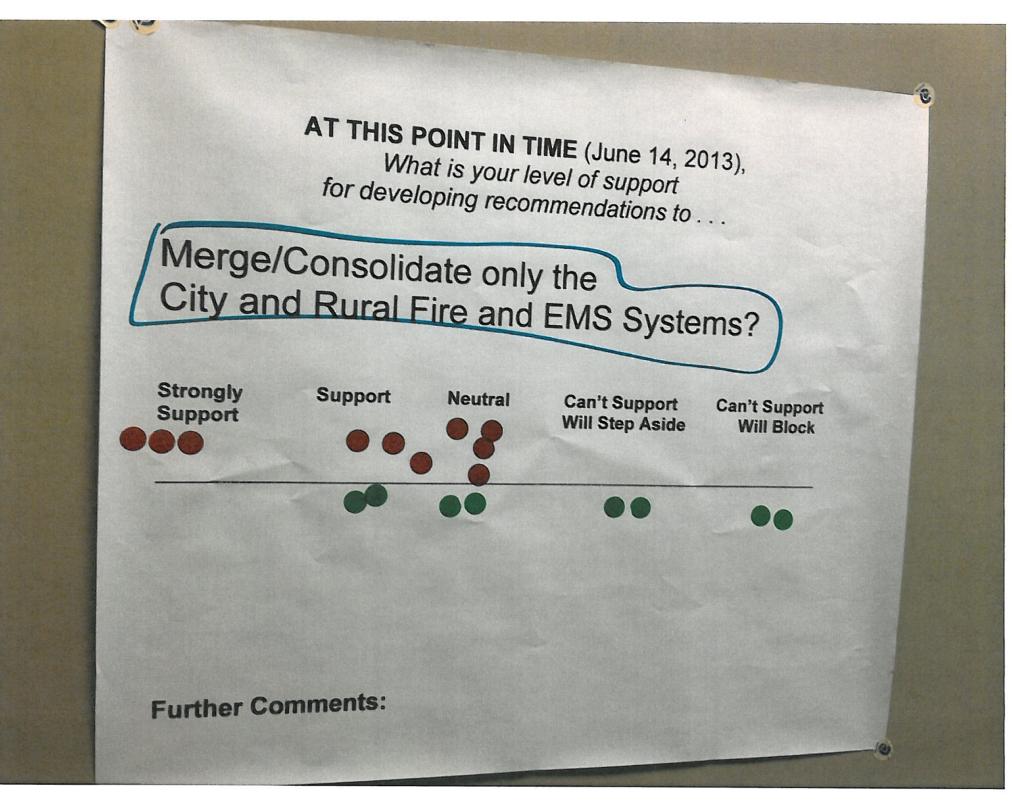
7. Review of Agreement. In January of each year the County and City shall review this Agreement to evaluate its effectiveness. The review shall include, but not be limited to, changes in days served and percentages of days in relationship to total days served; changes in legislation or pending legislation; changes in factors in the daily housing rate calculation; and the financial impact of the transport function. At this time, a projection will be made of the actualized daily housing rate and the year-end adjustment.

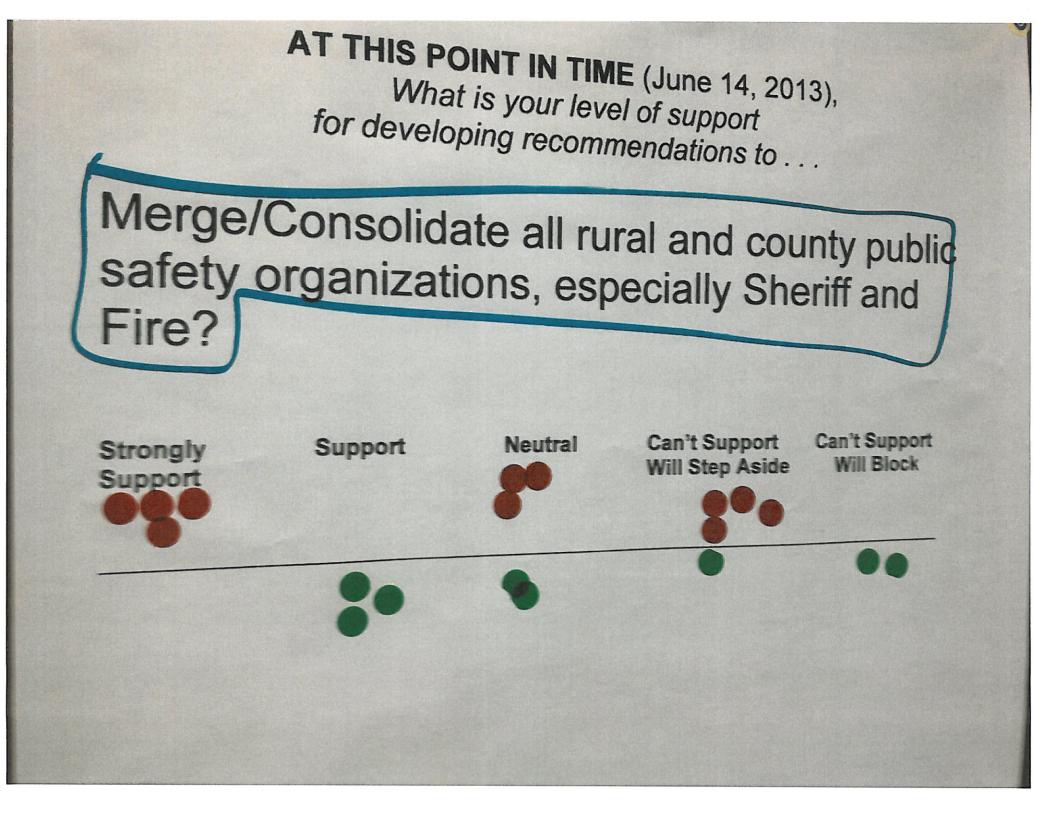
8. Agreement Term and Termination. This Agreement shall commence on July 1, 2005, and shall continue for a period of one year, until June 30, 2006. Thereafter it shall automatically renew for successive periods of one year unless either party provides the other party with written notice of its intention to renegotiate or terminate the agreement at least ninety (90) days prior to anniversary date of the agreement. If either party gives notice to the other of its intention to renegotiate, the agreement shall terminate on its anniversary date unless it has been successfully renegotiated by that date.

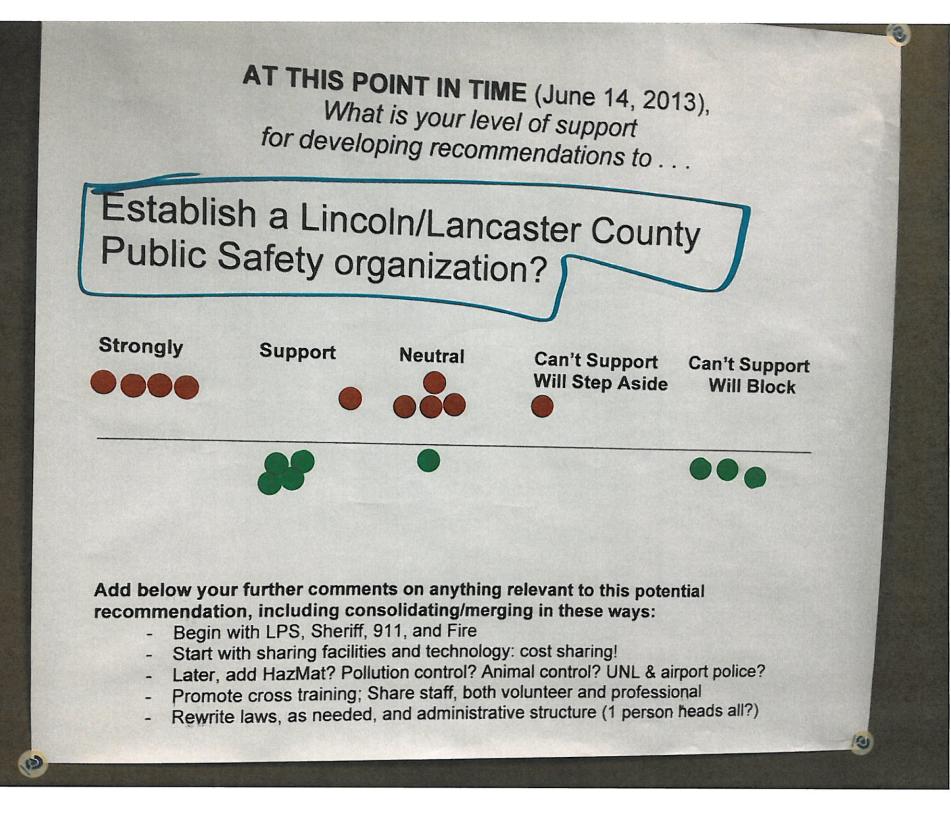
9. This Agreement supercedes and replaces the previous Interlocal Agreement executed by the County on February 25, 1997, and executed by the City on March 10, 1997, under City Resolution No. A-77968.

IN WITNESS WHEREOF, each of the parties have caused this Agreement to be executed in duplicate by the respective duly authorized officers as indicated below. (City Resolution No. A-83316; approved by County May 24, 2005: prior City Resolution No. A-77968; March 10, 1997. approved by County February 25, 1997)









"FORMAUZE THE AGREMENTS / MAKS THEM "More Permanent" CS STAS 55 Buck 200

