

May 10, 2018

LANCASTER COUNTY DEPARTMENT OF CORRECTIONS

:

Agenda Thursday, May 10, 2018

8:30 a.m.

- I. Approval of the February 8, 2018 minutes
 - a. February 8, 2018 minutes
- II. Population Statistics & Charts
 - a. Average Daily Population Comparison
 - b. Booking and Lodging Totals
 - c. Pre-Trial and Sentence Conversion Release
 - d. Custodial Sanctions/County Reinvestment Act
 - e. Regional Center Waiting Periods
 - f. Community Hospital Posts
 - g. Felonies Sentenced to Lancaster County
 - h. Drug Court Remand
 - i. Violation of House Arrest
 - j. Fiscal Year 2018 Monthly Status Report
- III. Programming
- IV. Transportation
- V. Work Crews
- VI. Training

I. Approval of February 8, 2018 Agenda

MINUTES BOARD OF CORRECTIONS MEETING COUNTY-CITY BUILDING ROOM 113 - BILL LUXFORD STUDIO THURSDAY, FEBRUARY 8, 2018 8:30 A.M.

Board Members Present: Bill Avery, Vice Chair

Todd Wiltgen Roma Amundson Jennifer Brinkman

Board Members Absent: Deb Schorr, Chair

Others Present: Brad Johnson, Interim Corrections Director

Ken Prey, Jail Administrator

Kerry Eagan, Chief Administrative Officer Ann Ames, Deputy Chief Administrative Officer

Ann Taylor, County Clerk's Office

Commissioner Wiltgen called the meeting to order at 9:21 a.m.

AGENDA ITEM

1 APPROVAL OF THE MINUTES OF THE NOVEMBER 30, 2017 MEETING

MOTION: Amundson moved and Brinkman seconded approval of the minutes of the

November 30, 2017 meeting. Amundson, Brinkman, Avery and Wiltgen

voted yes. Schorr was absent. Motion carried 4-0.

2 POPULATION STATISTICS & CHARTS

Brad Johnson, Corrections Director, discussed the following population statistics and charts (see agenda packet):

A. Average Daily Population (ADP) Comparison

The average daily population (ADP) was 607.9 for this period compared to 628.1 for the same period in 2016 (3.2% decrease). The ADP represents 91.4% of the operational capacity of 665 beds. Other population figures are as follows: Felony arrests (239.0); Misdemeanor arrests (401.3); Felons sentenced (30.0); Misdemeanors sentenced (35.3); Held for other jurisdictions (55.7); and Percent conditionally released (39.3%).

B. Booking and Lodging Totals

Average bookings were up 1% and average lodgings were up 4.3% compared to the same time period last year.

C. Pre-Trial and Sentence Conversion Release

See graph in agenda packet.

D. Custodial Sanctions/County Reinvestment Act

NOTE: Legislative Bill (LB) 605, which went into effect on August 31, 2015, changed the classification of penalties, punishments, probation and parole provisions, and provisions relating to criminal records and restitution. Custodial sanctions involve offenders who were sentenced to county time. Upon their release they are placed on supervision and if they re-offend or don't meet the terms of supervision during that period, Probation can sanction them and they are sent to the county jail.

Johnson said there have been 405 custodial sanctions for the period of August 31, 2015 to December 31, 2017 and those offenders served a total of 5,890 days. He said 74 individuals will serve 81 custodial sanctions this quarter for a total of 973 days (13.2 average days per individual). Johnson broke that number down further and said 57 individuals will serve 64 County custodial sanctions this quarter for a total of 846 days (14.9 average days per individual) and 17 will serve State Post-Release Supervision Custodial Sanctions this quarter for a total of 242 days (14.2 average days per individual).

Corrections is also tracking the number of offenders who are incarcerated for violating State post-release supervision. **NOTE:** Prior to LB 605, these offenders would have been supervised by Parole and would have been returned to prison for violating parole. Now they are supervised by Probation and are sent to the county jail if they violate terms of supervision. Johnson said 7 offenders had their State post-release supervision revoked and were re-sentenced to county time during the period of October to December, 2017 for a total of 1,832 days (261.7 average days per individual).

See graphs in the agenda packet for the average number of inmates housed per day on sanctions, custodial sanctions by severity of charge/year, and total days for custodial sanction by felony class.

E. Regional Center Waiting Periods

Johnson discussed the waiting periods for offenders currently housed at the Lincoln Regional Center (LRC), a total 676 days this quarter (average of 61.45 days). That is a reduction from 809.0 total days (average of 68.9 days) last quarter. He said there were

a total of 247 days (average of 35.28 days) for offenders currently waiting for a bed at LRC and compared that to 176 total days last quarter (average of 58.7 days).

In response to a question from Wiltgen, Johnson said there are only a few individuals he feels who would qualify for out-patient restoration.

F. Community Hospital Posts

See agenda packet for charts detailing community hospital posts.

Johnson said the department has received a legal opinion that it must comply with do not resuscitate (DNR) orders.

G. Felonies Sentenced to Lancaster County

See agenda packet.

H. Drug Court Remand

See agenda packet.

I. Violation of House Arrest

See agenda packet.

J. Fiscal Year 2018 Monthly Status Report

See agenda packet.

3 PROGRAMMING

Brinkman asked Johnson to identify programming areas that could be reduced if funding is not maintained at the same level. Johnson said the Programming Director is currently assessing that issue. He noted the facility is required to provide religious programming but said most of it is provided through volunteers. Johnson said General Equivalency Diploma (GED) classes are required by Jail Standards. Those are provided through Southeast Community College and are funded with a grant

4 TRANSPORTATION

See agenda packet.

5 WORK CREWS

See agenda packet.

6 TRAINING

See agenda packet.

OTHER DISCUSSION

In response to a question from Wiltgen, Ken Prey, Jail Administrator, said he anticipates the J Pod will remain open for at least another week. This pod was recently opened to help house an increased number of female offenders. Kim Etherton, Community Corrections Director, appeared and said she is looking to see if there is a grant available that could assist with that population.

7 ADJOURNMENT

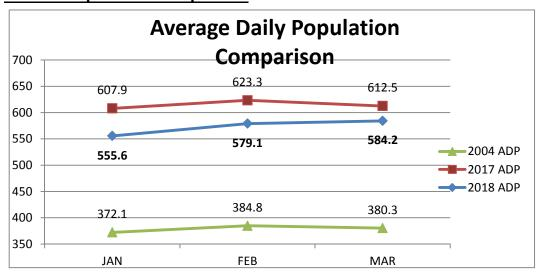
MOTION: Brinkman moved and Amundson seconded to adjourn the meeting at 9:54 a.m. Avery, Amundson, Brinkman and Wiltgen voted yes. Schorr was absent. Motion carried 4-0.

Dan Nolte

Lancaster County Clerk

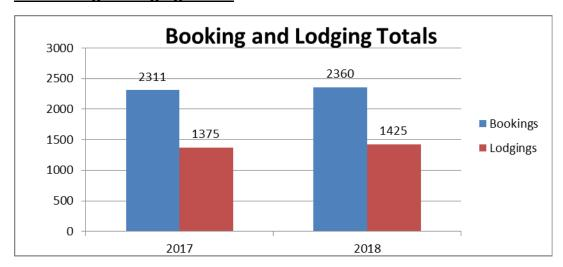
II. Population Statistics (January-March, 2018)

A. ADP Population Comparison



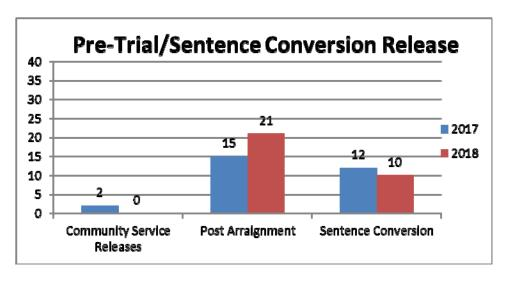
- ➤ The average daily population (ADP) for this period of 2018 was 573.0 detainees compared to 614.6 for the same period in 2017. This is a 6.8% decrease and a 51.2% increase when compared to 2004.
- ➤ This period ADP consumed 92% of the department's operational capacity of 665.
- Other population averages:
 - Felony Arrests-251.0
 - Misdemeanor Arrests-403.7
 - Felons Sentenced-31.3
 - Misdemeanors Sentenced-47.3
 - Held for other Jurisdictions-50.7
 - Percent Conditionally Released-39.6%
- Current Population Statistics-April 30, 2018
 - 622 inmates were in custody
 - Average bookings per inmate-10.98
 - Average FTA per inmate-3.72
 - Average FTC per inmate-3.4
 - 25% had a history of state incarcerations

B. Booking & Lodging Totals



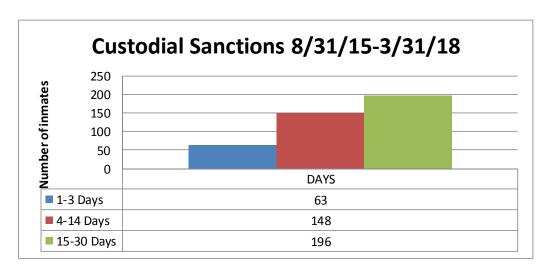
- Average bookings were up 2.1% compared to same time period last year.
- > Average lodgings were up 3.6% compared to same time period last year.

C. Pre-Trial/Sentence Conversion Release

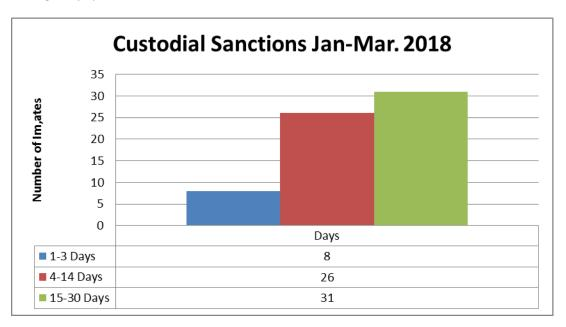


D. Custodial Sanctions/County Reinvestment Act

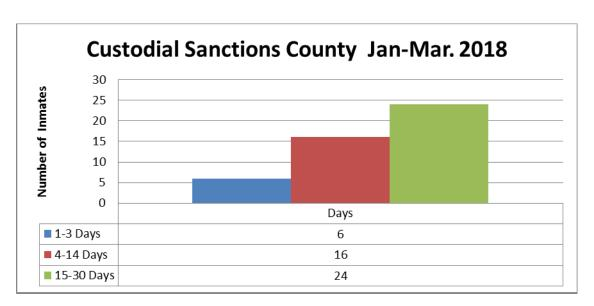
Lancaster County Department of Corrections tracked offenders who were incarcerated for "Custodial Sanctions." During the time period, 8/31/15 to 3/31/18, there have been 407 custodial sanctions. These offenders served a total of 6,707 days.



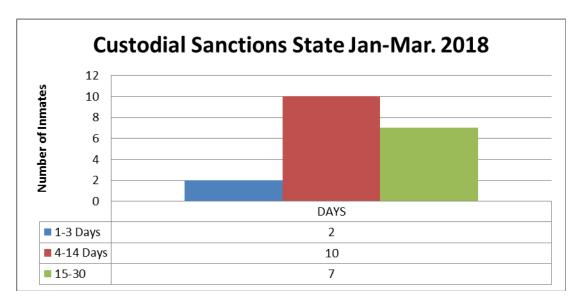
> 55 individuals will serve 65 custodial sanctions this quarter for a total of 1,144 days (20.8 average days per individual)



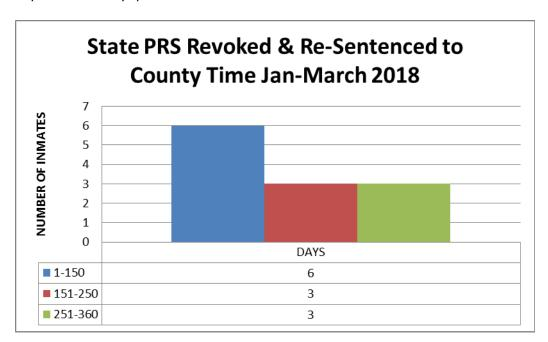
➤ 40 individuals will serve 46 county custodial sanctions this quarter for a total of 769 days (19.2 average days per individual)

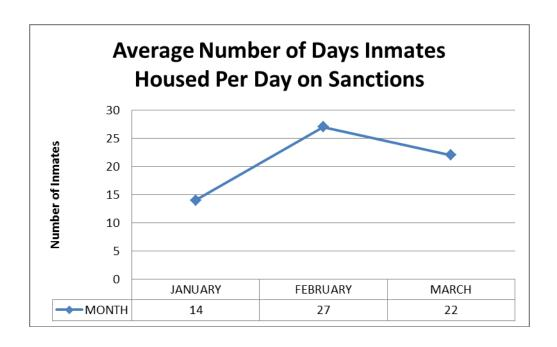


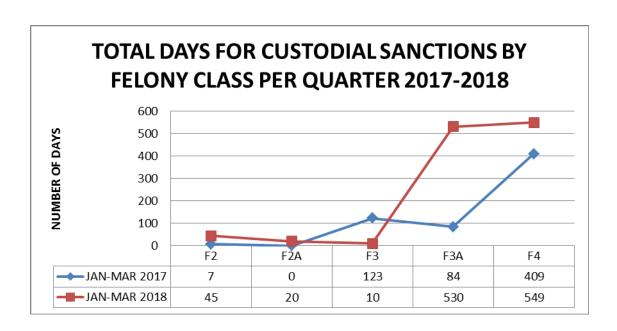
➤ There were 15 individuals serving 19 State Custodial Sanctions this quarter, totaling 375 days served. (25 days average)



➤ Lancaster County Department of Corrections tracked offenders who were incarcerated for violating State Post Release Supervision. These 12 inmates had their State Post Release Supervision revoked and were re-sentenced to county time. The 12 sentences totaled 1,935 days or 161.25 days per individual.







E. Regional Center Waiting Periods

> Currently Housed at LRC

Date Ordered	Date Transferred	Days Waiting		
12/2/2015	1/5/2016	33		
4/4/2017	6/27/2017	84		
6/15/2017	9/14/2017	91		
6/29/2017	7/20/2017	21		
7/14/2017	9/25/2017	73		
7/27/2017	10/12/2017	77		
8/7/2017	10/17/2017	71		
10/2/2017	3/5/2018	154		
10/4/2017	1/22/2018	68		
11/28/2017	3/6/2018	98		
11/29/2017	2/27/2018	91		
11/29/2017	3/5/2018	95		
12/6/2017	3/13/2018	97		
12/15/2017	3/20/2018	95		
12/19/2017	1/29/2018	41		
1/10/2018	3/6/2018	55		
2/12/2018	3/19/2018	35		
3/1/2018	4/3/2018	33		
	Total Days	1312		
	Avg. Days	72.88		

- Last quarter average days-61.45
- Total days last quarter-676

> Currently Waiting for a Bed at LRC

DATE ORDERED TO LRC	END OF QUARTER	DAYS WAITING		
2/2/2018	3/31/2018	91		
1/31/2018	3/31/2018	34		
2/15/2018	3/31/2018	33		
3/16/2018	3/31/2018	33		
3/14/2018	3/31/2018	26		
3/30/2018	3/31/2018	17		
	TOTAL	234		
	AVG. DAYS	39		

- Last quarter average days-35.28
- Total days last quarter-247

F. Community Hospital Posts

January – March (Q1) 2018 Days with Community Hospital Posts

Blue = 1 Hospital Post Green = 2 Hospital Posts Red = 3 Hospital Posts

2017	Sunday	Monday Tuesday Wednesday T		Thursday	Friday	Saturday		
		1	2	3	4	5	6	
JAN	7	8	2 9 16 23 30 A 6 13 C D 20 D 27 D E 6 D F 13 D 20 D 27 T D E 28 T D E 28 T E 28	10	11	12	13	
	14	15	16	17	18	19	20	
	21	22	23	24	25	5 6 12 13		
	28	29		31				
	Α	A	Α	A	A	A A		
	4	5	6	7	8	9	10	
FEB				С	С	С	С	
				D	D			
	11	12		14	15			
	С	С		С	D	D	D	
	D	D		D				
	18	19		21 22				
	D	D	D	D	D E	D	D	
	25	26	27	28	1			
	D 25	D D		D D	D			
	E	E		E	E			
	_	_	-	-	F	F		
	4	5	6	7	8			
	D	D		D	D			
	E	F		F	F			
MAR	F							
	11	12	13	14	15	16	17	
	D	D		D	D	D	D	
	18	19		21	22			
	D	D	D	D	D	D	D	
	25	26		28	29	30	31	
	D	D	D					

G. Felonies Sentenced to Lancaster County

- Felony 3A
 - 13 inmates @ 2,665 days (205 average days)
- Felony 4
 - 25 inmates @ 5,730 days (229.2 average days)
 - √ Total of 38 inmates will serve 8,395 days (220.92 average days)

H. Drug Court Remand

> 25 drug court participants will serve 37 remands during this quarter totaling 1,274 days (50.96 average days per individual)

I. Violation of House Arrest

➤ 6 offenders served 667 days (111.16 average days)

J. Fiscal Year 2018 Statistics Report

	2017						2018			AVERAGE	TOTAL
	JUL	AUG	SEP	ОСТ	NOV	DEC	JAN	FEB	MAR	TO DATE	TO DATE
										_	
Average Daily Population @ADF	645.5	638.9	623.1	639.7	620.7	563.3	555.6	579.1	584.2	605.6	N/A
High for Month	675	664	653	680	642	580	585	617	614	634.4	N/A
Low for Month	617	612	594	610	589	553	530	551	568	580.4	N/A
Total Number of Bookings	859	857	797	847	750	692	797	781	782	795.8	7,162
Felony Arrests	264	250	268	241	238	238	251	263	239	250.2	2,252
Misdemeanor Arrests	456	453	405	461	388	355	403	393	415	414.3	3,729
Felons Sentenced	28	27	26	43	33	14	34	26	34	29.4	265
Misdemeanants Sentenced	43	57	47	41	38	27	56	45	41	43.9	395
Held for Other Jurisdictions	66	71	50	62	52	53	49	50	53	56.2	506
Total Conditionally Released	332	334	313	357	277	269	325	301	309	313.0	2,817
Percent Conditionally Released	38.65%	38.97%	39.27%	42.15%	36.93%	38.87%	40.78%	38.54%	39.51%	39.3%	
Pre-Arraignment Releases	126	135	118	113	92	77	111	99	111	109.1	982
Court Disposition Releases	206	199	195	244	185	192	214	202	198	203.9	1,835
Total of Individuals Lodged	527	523	484	490	473	423	472	480	473	482.8	4,345
MEDICAL/MENTAL HEALTH SERVI	CES										
Referred to Jail Physician	154	219	217	238	179	164	215	187	231	200	1,804
Referred to Mental Health/LRC	1	1	0	0	3	0	2	1	1	1	9
Transferred to Emergency Room	11	3	6	5	5	6	11	9	6	7	62

III. Programming (January-March, 2018)

- Religious (562 Meetings)
 - Bible Study- 161
 - Church Service- 182
 - Discipleship Mentoring- 121
 - 1:1 Religious Counseling 98
- Substance Abuse Education & 12 Step Programs (102 Meetings)
 - The Bridge Behavioral Health Substance Abuse Education for Men- 20
 - St. Monica's Substance Abuse Education for Women- 10
 - AA Meetings- 50
 - NA Meetings- 22
- Educational Programs (175 classes)
 - GED Classes- 81
 - TABE Classes-13
 - Lincoln Literacy- 12
 - Christian Heritage Parenting- 21
 - Christian Heritage Within My Reach (Domestic Relationships Ed)- 21
 - Released & Restored Job/Life Skills- 16
 - Moral Reconation Therapy (M.R.T.) 11
- Transition Planning (104 inmate contacts)
 - V.A. Outreach-97
 - Center Pointe Dual Diagnosis Homeless Outreach- 7
- Work/Court Ordered Release Averages per Month
 - January
 - o 6- County Court
 - o 17- District Court
 - February
 - o 8- County Court
 - o 20- District Court

- March
 - o 9- County Court
 - o 21- District Court
- Other
 - Turning Pages Book Club for Women- 4 classes in February
 - GED Practice/Subject Tests-50
 - o January-2 men earned their GED.
 - o February- 2 men earned their GED.
 - o March-1 man earned their GED.
 - Income Tax Preparation
 - o Total of 8 men used this service in February & March.
 - Colors Class (Facilitated by Probation)
 - o On 2/23/18, 27 men and 3 women attended this class.

IV. Transportation (January-March, 2018)

- Court Appearances
 - County Court
 - o 1,914 Video Appearances
 - o 654 Physical Appearances
 - District Court
 - o 184 Video Appearances
 - o 569 Physical Appearances
- Off-Site Transports
 - State Department of Corrections
 - o 66 to Diagnostic and Evaluation
 - 15 to Nebraska Center for Women (York)
 - Medical
 - o 33 to Hospital
 - o 40 to Clinical Appointments
 - Mental Health

- o 24 to Lincoln Regional Center
- o 3 to Crisis Center

V. Work Crews (January-March, 2018)

- Lancaster County Event Center
 - A crew of six inmates were utilized 212 times at the Event Center, cleaning horse stalls, completing odd jobs and setting up for various events.
- Adult Detention Facility (ADF) or Yard Crews
 - Crews of three inmates worked 41 times around the facility maintaining grounds.
 - Trimmin grass, mowing small areas, pulling weeds, pruning bushes, picking up trash, cleaning the warehouse and showers along with other miscellaneous jobs in nondetention areas of the jail.

VI. Training (January-March, 2018)

- Initial Orientation
 - 8 new correctional officers (80 hours)
 - 12 CCS medical/nursing staff (38 hours)
 - 2 CBM kitchen staff (35 hours)
- In-Service Training
 - 39 CBM, CCS & Keefe employees attended the Direct Supervision/Assertiveness Class (2.5 hours)
 - 2 staff members completed the NCIC recertification test (1 hour)
 - 269 employees completed the CJIS online class (2 hours)
 - 10 officers completed the academy (80 hours)
 - 6 staff attended a crisis intervention class (14 hours)
 - 6 employees attended a diversity class (2 hours)
 - 8 officers completed the "On The Job" training program (80 hours)
 - 8 officers completed the field training program (32 hours)

- 273 staff members read policies and completed a test over sexual misconduct (1 hour)
- 6 probationary staff completed training within our department (6 hours)
- 9 Civilians attended Citizens Academy utilitizing 4 staff members (3 hours)

Other Training

4 staff members went to Grand Island to be re-certified as "Use of Force" instructors (4 hours)