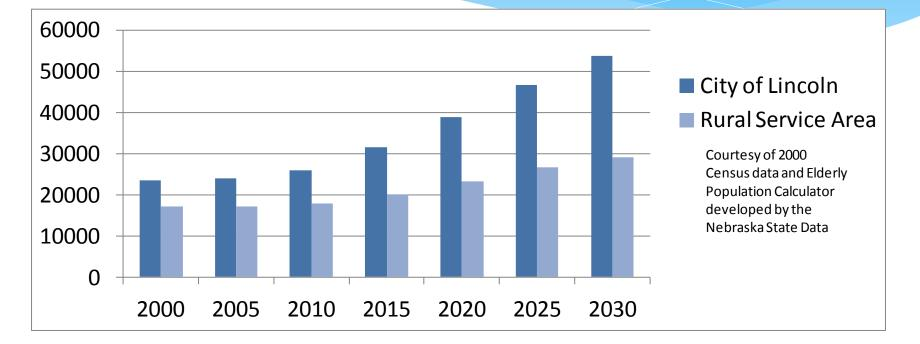
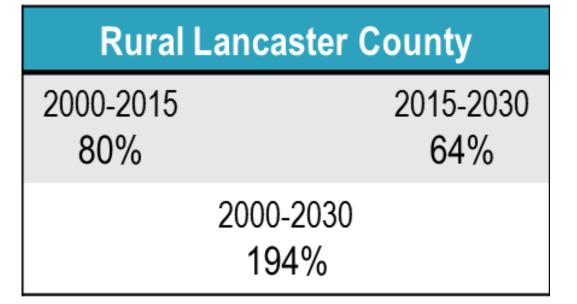
Aging Partners Presentation to Lancaster County Board

April, 2017

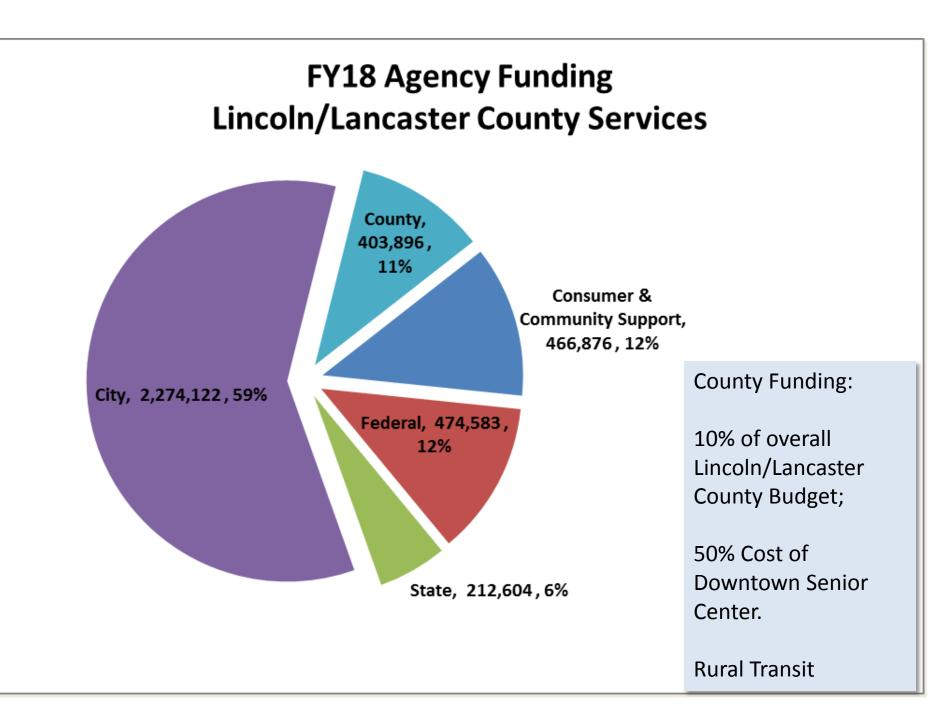
Demographic Projections Population age 65 and Older



126% increase in older adults in the City of Lincoln49% increase in older adults in 8-County Rural Service Area



City of Lincoln				
2000-2015 34%	2015-2030 71%			
)-2030 26%			



AGING PARTNERS Program	Citywide Outcome/Priority Goal/Tier	Base B Indicator	Budget Progress on Indicator Jan-Dec, 2016	Funding FY17 Budget	AGING PARTNERS A Pioneering Area Agency on Aging Comments
		Tier 1 Program	s and Outcomes		
Senior Centers - includes 10 senior centers providing meals, transportation, education and socialization.		Target transportation and congregate meal services in Lancaster County to older adults 65+ who live alone so that 50% of the consumers who access those services match that demographic.	consumers utilizing	 \$ 19,875 Income \$ 199,500 Federal \$ 46,619 State \$ 597,693 City \$ 219,288 County \$1,082,975 Total 	In 2016, 10 centers provided 62,439 meals, health clinic services and rides to 780 older adults in Lancaster County
Information and Referral Service	Healthy and Productive People Goal 2: <i>Support</i> <i>Active Living</i> Tier 1	Ensure utilization of Aging Partners services by 20% of all Lancaster County citizens age 65 and older.	15% of persons age	 \$ 23,100 Federal \$ 33,799 State \$ 211,350 City \$ 23,483 County \$ 291,732 Total 	In 2016, 9,046 contacts to First Service staff by people needing help finding answers to aging questions were recorded.
Insurance and Financial Counseling	Healthy and Productive People Goal 6: <i>Promote</i> <i>Self Sufficiency</i> Tier 1	Ensure utilization of Aging Partners services by at least 75% of people age 65 and older in Lancaster County who are at or below the poverty level.	In 2016, Aging Partners served 94% of persons age 65 and older at or below poverty level.	 \$ 9,800 Federal \$ 14,294 State \$ 89,617 City \$ 9,957 County \$ 123,668 Total 	In 2016, 2,558 requests for assistance concerning insurance and financial issues were handled.

AGING PARTNERS	Citywide	Base E	Budget		AGING PARTNERS A Pioneering Area Agency on Aging
D	Outcome/Priority	lu dinakan	Progress on Indicator	Funding	Commente
Program	Goal/Tier	Indicator Tier 2 Programs	Jan-Dec, 2016 s and Outcomes	FY17 Budget	Comments
In-home Services for Seniors (Handyman)	Healthy and Productive People Goal 3: Support Vulnerable Populations Tier 2	Exceed the industry standard percentage of Aging Partners consumers age 60 and older with three or more Activities of Daily Living (ADL) deficits who utilize care coordination, home delivered meal and in- home services.	In 2016, 22% of Aging Partners 60+ consumers utilizing care management and/or in-home services had three or more ADL deficits compared with 18% nationwide.	 \$ 64,345 Income \$ 37,790 Federal \$ 5,916 State \$ 20,475 City \$ 2,275 County \$ 130,801 Total 	In 2016, 481 Lincoln homeowners age 60+ received 3,272 hours of chore services on a sliding fee rate of service.
Home Delivered Meals (includes contracted meals from Tabitha & meals furnished from the AP Central Kitchen to ensure service outside city limits.)				 \$ 69,707 Income \$ 130,826 Federal \$ 2,065 State \$ 18,179 City \$ 2,020 County \$ 222,797 Total 	<u>Federally Mandated</u> In 2016, 90,300 home delivered meals were provided in Lincoln and Lancaster County to 745 older adults.
In-home Services for Seniors (PFS)				S 111.125 Citv	In 2016, 191 Lancaster County seniors received 4,847 units of personal care, chore, homemaker, transportation and/or caregiver in- home assistance through contracts with local providers.
Care Coordination Services				 \$ 8,240 Income \$ 30,800 Federal \$ 47,339 State \$ 287,084 City \$ 31,898 County \$ 405,361 Total 	In 2016, 11,972 hours of care coordination services were provided in Lancaster County to 1,128 older adults.

Senior Centers

Access Points for services:

- Congregate meals
- Socialization
- Recreation / entertainment
- Health & Fitness programming
- Special events
- Health Clinics



Transportation

- **Rural Transit:** Partnership with NDOR and County for transportation throughout the County. Must have at least one stop outside of Lincoln. Available to all ages.
- City Transit: Transportation from home to Aging Partners delivery sites. Some trips to social activities, grocery stores and special events.



Possible Federal Budget Impact Lancaster County Rural Transit

President's Blueprint Budget eliminates formula grants from Dept. of Commerce (5311)

Would eliminate Federal Funds.

\$55,500	Federal (5311 Formula Grant)	57.51%
\$16,000	State	16 . 58%
\$16,000	County	16.58%
\$9,000	Fees	9.33%

\$96,500 TOTAL BUDGET

Care Coordination

- Access or care coordination when an older person is experiencing diminished functioning that require services by formal service providers or family caregivers.
- Conducts assessments, develop care plans, authorize services and provide follow-up.

Information and Referral

• I&R: Provides information on services available within the community. Establishes adequate follow-up procedures.

Insurance and Financial Counseling

 Information to assist older persons to obtain financial services and benefits. Includes public benefits counseling, Homestead Tax Exemption, Long-term care insurance information.

Chore Services

Assistance such as heavy housework, yard work, maintenance, minor repairs to make the home safe and livable.

Home Delivered Meals

Available for persons who are home-bound. Meals delivered through Aging Partners and Tabitha Meals on Wheels.